

ROTARY MOTION | PRECISION SENSOR

MODELS 1201 / 1301 / 1501 / 1601 / 1701 / 1801



Features

- Servo Model / Ball Bearing
- 7/8" to 3" Diameter Servo Mount
- Wirewound Single-Turn Precision Potentiometers



Electrical

	1201	1301	1501	1601	1701	1801		
Actual Electrical Travel	354°±2°			354°±1°	356°±1°	358°±1°		
Normal Resistance Range	100Ω to $25K$	100Ω to 30K	100Ω to $50K$	100Ω to 60K	100Ω to 75K	100Ω to 100K		
Extended Resistance Range (1)	15Ω to $75K$	25Ω to 100 K	25Ω to $125K$	25Ω to $150 ext{K}$	25Ω to 200 K	25Ω to $250K$		
Resistance Tolerance: Standard %	±3							
Best Practical %	±1							
Power Rating At 70°C, Derating to 0 At 125°C (Watts)	1.25	2.0	3.0	4.0	5.0	7.0		
Linearity, Independent, Tolerance, Standard %	±0.5	±0.4	±0.3	±0.25	±0.2	±0.15		
Best Practical %	±0.2	±0.15	±0.12	±0.09	±0.08	±0.05		
Equivalent Noise Resistance (ENR) Max. (Ohms)	100							
End Voltage Max. (% Of Total Applied Voltage)	Within linearity tolerance							
Insulation Resistance At 500 VDC, Min. (Megohms)	1000							
Dielectric Withstanding Voltage (Volts RMS)	1000							
Max. Applied Voltage(Volts DC)(2)	400							
Temperature Coefficient Of Potentiometer, Max. % / °C	±.007							

Page 1



Mechanical

	1201	1301	1501	1601	1701	1801
Total Mechanical Travel	360° Continuous					
Mechanical Life, Shaft Revolutions	2 million					
Ganged Cups, Max. (Number)		6				
Taps, Max., Excluding End Terminations	9		19	24	26	41
Moment Of Inertia, Per Cup (gm-cm²)	0.2		4.0	4.5	5.0	8.5
Weight: Single Cup (oz.)	0.6	0.8	2.2	2.8	3.3	6.5
Each Additional Cup (oz.)	0.2	0.5	0.7	0.9	1.0	1.4
Torque, Max. Per Cup (ozin)	0.1	0.15	0.6	0.7	0.8	1.0
Pilot Diameter Runout, Max.	.0015					
Lateral Runout, Max.	.00)15	.002			.003
Shaft Runout, Max.	.001					
Shaft Radial Play, Max	.002					
Shaft End Play, Max	.004					
Dimension For Each Additional Cup	.500	±.002	.537±.002	.562±.002		

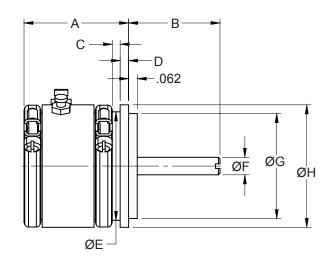
Environmental

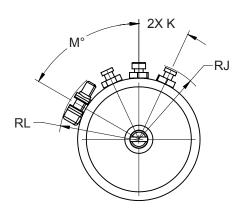
Temperature Range (°C) Standard	-55 to + 125
---------------------------------	--------------

ALL MODELS are manufactured to meet or exceed applicable characteristics of MIL-R-12934. For MILITARY-APPROVED (QPL) Listenings.



TOLERANCES UNLESS OTHERWISE SPECIFIED: FRACTIONAL: ±1/64" DECIMAL: ±.005" ANGULAR: ±1° Dimensions are in in





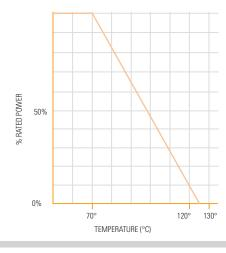
DIM / SERVO MODEL	1201	1301	1501	1601	1701	1801	
Α	.747 ±.006		.962 ±.008	.970 ±.008			
В	1/2 ±1/32		5/8 ±1/32				
C	.062		.073 MIN.				
D	.062		.093				
E	Ø.781 MAX.	Ø.965 MAX.	Ø1.285	Ø1.600	Ø1.850	Ø2.850	
F	Ø.1247 +0/0003		Ø.2497 +0/0003				
G	Ø.7500 +0/0005	Ø.9688 +0/0005	Ø1.3125 +0/0005	Ø1.562 +0/001	Ø1.875 +0/001	Ø2.875 +0/001	
Н	Ø.875	Ø1.062	Ø1.437 +0/005	Ø1.750	Ø2.000	Ø3.000	
J	R5/8 MAX	R23/32 MAX	R29/32 MAX	R1-1/16 MAX	R1-3/16 MAX	R1-11/16 MAX	
K	30°		20°	16°	15°	9°	
L	R9/16 MAX	R43/64 MAX	R59/64 MAX	R1-5/64 MAX	R1-13/64 MAX	R1-45/64 MAX	
RM	60° ±10°		55° ±10°	45° ±10°			

Notes:

(1) All specifications listed apply to units with a total resistance within the normal resistance range. Higher or lower resistances may require some degradation of listed specifications because of resistance wire composition or size

(2) Not to exceed specified power rating.





Page 3

Sensata Technologies, Inc. ("Sensata") data sheets are solely intended to assist designers ("Buyers") who are developing systems that incorporate Sensata products (also referred to herein as "components"). Buyer understands and agrees that Buyer remains responsible for using its independent analysis, evaluation and judgment in designing Buyer's systems and products. Sensata data sheets have been created using standard laboratory conditions and engineering practices. Sensata has not conducted any testing other than that specifically described in the published documentation for a particular data sheet. Sensata may make corrections, enhancements, improvements and other changes to its data sheets or components without notice.

Buyers are authorized to use Sensata data sheets with the Sensata component(s) identified in each particular data sheet. HOWEVER, NO OTHER LICENSE, EXPRESS OR IMPLIED, BY ESTOPPEL OR OTHERWISE TO ANY OTHER SENSATA INTELLECTUAL PROPERTY RIGHT, AND NO LICENSE TO ANY THIRD PARTY TECHNOLOGY OR INTELLECTUAL PROPERTY RIGHT, IS GRANTED HEREIN. SENSATA DATA SHEETS ARE PROVIDED "AS IS". SENSATA MAKES NO WARRANTIES OR REPRESENTATIONS WITH REGARD TO THE DATA SHEETS OR USE OF THE DATA SHEETS, EXPRESS, IMPLIED OR STATUTORY, INCLUDING ACCURACY OR COMPLETENESS. SENSATA DISCLAIMS ANY WARRANTY OF TITLE AND ANY IMPLIED WARRANTIES OF MERCHANTABILITY, FITNESS FOR A PARTICULAR PURPOSE, QUIET ENJOYMENT, QUIET POSSESSION, AND NON-INFRINGEMENT OF ANY THIRD PARTY INTELLECTUAL PROPERTY RIGHTS WITH REGARD TO SENSATA DATA SHEETS OR USE THEREOF.

All products are sold subject to Sensata's terms and conditions of sale supplied at www.sensata.com SENSATA ASSUMES NO LIABILITY FOR APPLICATIONS ASSISTANCE OR THE DESIGN OF BUYERS' PRODUCTS. BUYER ACKNOWLEDGES AND AGREES THAT IT IS SOLELY RESPONSIBLE FOR COMPLIANCE WITH ALL LEGAL, REGULATORY AND SAFETY-RELATED REQUIREMENTS CONCERNING ITS PRODUCTS, AND ANY USE OF SENSATA COMPONENTS IN ITS APPLICATIONS, NOTWITHSTANDING ANY APPLICATIONS-RELATED INFORMATION OR SUPPORT THAT MAY BE PROVIDED BY SENSATA.

Mailing Address: Sensata Technologies, Inc., 529 Pleasant Street, Attleboro, MA 02703, USA.

CONTACT US

America

+1 (800) 350 2727 sensors@sensata.com Europe, Middle East & Africa +33 (3) 88 20 8080 position-info.eu@sensata.com Asia Pacific

sales.isasia@list.sensata.com China +86 (21) 2306 1500 Japan +81 (45) 277 7117 Korea +82 (31) 601 2004 India +91 (80) 67920890 Rest of Asia +886 (2) 27602006 ext 2808