

FEATURES

- CAT 5E
- Punch Down
- Krone Style
- Colour Coded
- Black

RS PRO CAT 5E Black Punch Down Ethernet Coupler

RS Stock No.: 2662258



RS Professionally Approved Products bring to you professional quality parts across all product categories. Our product range has been tested by engineers and provides a comparable quality to the leading brands without paying a premium price.



Product Description

CAT 5E Punch down Krone coupler in black for connecting Cat5e cables, suitable for solid Cat5 and colour coded for easy installation.

General Specifications

| Туре | Punch Down Coupler | |
|----------------------|--------------------|--|
| Interface Type | RJ45 Female | |
| LAN Category | Cat 5E | |
| Number of Ports | 2 | |
| Shield Type | UTP | |
| Wiring Configuration | Straight Through | |
| Colour | Black | |
| Contact plating | Gold | |
| Housing Material | PVC | |
| Packaging | 1 | |
| Compatible Networks | 100Mbps/10Mbps | |
| Number of Conductors | 8 | |

Mechanical Specifications

| Length | 30mm |
|--------|---------|
| Width | 25mm |
| Depth | 25mm |
| Weight | 0.023KG |


Approvals

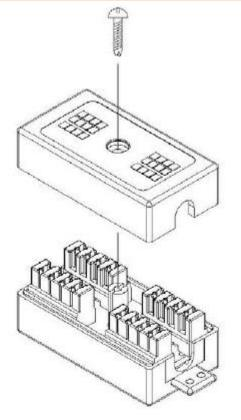
| Compliance/Certifications | CE UKCA ROHS REACH |
|---------------------------|--------------------|
| Declarations | CE UKCA ROHS REACH |

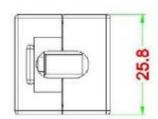


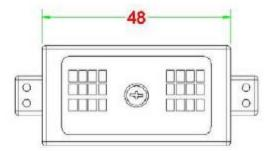
Similar Products

| Parameters | 2662257 | 2662260 | 2662259 |
|----------------------|--------------------|--------------------|--------------------|
| Туре | Punch Down Coupler | Punch Down Coupler | Punch Down Coupler |
| Colour | White | White | Black |
| Interface Type | RJ45 Female | RJ45 Female | RJ45 Female |
| LAN Category | CAT 5E | CAT 6 | CAT 6 |
| Number of Ports | 2 | 2 | 2 |
| Shield Type | N/A | N/A | N/A |
| Wiring Configuration | Straight Through | Straight Through | Straight Through |











Performance: Meets C5e EIA/TIA 568B Standard.

Materials: Body : Fireproof ABS UL-94V0 PCB : FR-4 / UL-94V0 IDC Body : Fireproof ABS UL-94V0 IDC Pin : Bronze & Tinned

IDC Description : For 22-26 AWG. For 110 or Krone punch-downTool

Electrical Specifications: Insulation Resistance : 500M ohms (min.) Contact Resistance : 20m ohms (max.) Current Rating : 1.5 Amps DC Resistance : 0.1 ohms (max.) Withstanding Voltage : 1000 VAC RMS @ 60Hz / 1 min.

Mechanical Specifications: IDC Punch Down Cycle : Over 250 cycles

Operation Temperature : -40 °C ~ +70 °C