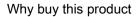


Electronic housing - EMG 75-LG - 2947378

Please be informed that the data shown in this PDF Document is generated from our Online Catalog. Please find the complete data in the user's documentation. Our General Terms of Use for Downloads are valid (http://phoenixcontact.com/download)

Electronic housing, for PCB insertion, without screw connection terminal blocks and cover



- $\begin{tabular}{ll} \hline \end{tabular}$ Choice of four cover sizes in transparent or color versions
- Practical and easy-to-wire conductor connections
- 🗹 Space-saving accommodation of electronic components in finely graded module versions available with 10 to 150 mm pitch
- ☑ User-friendly and safe mounting on DIN rails according to EN 60715
- Uniform and appropriate housing technology
- High degree of flexibility due to the wide choice of versions
- ☑ Inflammability class V0 insulation material (according to UL 94)
- Shock and contamination-proof accommodation of electronic components
- ☑ Universal PCBs for all pitches

RoHS

Key Commercial Data

Packing unit	5 STK
GTIN	4 017918 082710
GTIN	4017918082710

Technical data

General

Housing type	Component housing
Housing material	Polycarbonate fiber reinforced
Color (RAL)	green

Ambient conditions

Ambient temperature (operation)	-40 °C 125 °C
Dimensions	

Length



Electronic housing - EMG 75-LG - 2947378

Technical data

Dimensions

Constructional height	47.5 mm
Width	75 mm
Pitch	5 mm
Depth	75 mm
Technical data	
Power dissipation without gap	3.3 W
Power dissipation with 20 mm gap	3.9 W
Number of positions	28
Connection data	
Conductor cross section solid min.	0.2 mm ²
Conductor cross section solid max.	4 mm ²
Conductor cross section flexible min.	0.2 mm ²
Conductor cross section flexible max.	2.5 mm ²
Conductor cross section AWG min.	24
Conductor cross section AWG max.	12

Standards and Regulations

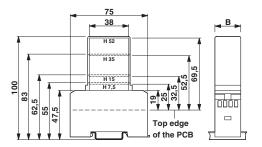
Flammability rating according to UL 94	V0
--	----

Environmental Product Compliance

China RoHS	Environmentally friendly use period: unlimited = EFUP-e
	No hazardous substances above threshold values

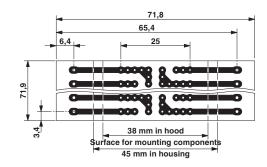
Drawings

Dimensional drawing



1 = Top edge of the PCB B = Housing width

Dimensional drawing



Pitch 5 mm a = Area for mounting components, 38 mm in the hood b = Area for mounting components, 45 mm in the housing ٦



Electronic housing - EMG 75-LG - 2947378

EAC

Approvals

Approvals

Approvals

EAC

Ex Approvals

Approval details

EAC

B.01742

Phoenix Contact 2018 © - all rights reserved http://www.phoenixcontact.com

PHOENIX CONTACT GmbH & Co. KG Flachsmarktstr. 8 32825 Blomberg Germany Tel. +49 5235 300 Fax +49 5235 3 41200 http://www.phoenixcontact.com