

Data Sheet Din Rail Mount 11mm Series

ENGLISH



- 6Amps
- Load voltage ratings 1-60VDC & 24-280VAC
- Fits standard 35mm DIN Rail
- LED input status indicator
- AC or DC control
- Zero Voltage or Instantaneous turn-on output

PRODUCT SELECTION

Control Voltage	1-60 VDC	24-280 VAC
4-32 VDC	1213885	1213888
90-140 VAC		1213886
200-280 VAC		1213887

OUTPUT SPECIFICATIONS AC Output (1)

Description	1213886, 1213887, 1213888
Operating Voltage Range (47-63Hz) [Vrms]	24-280
Transient Overvoltage [Vpk]	600
Maximum Load Current, resistive [Arms] (2)	6
Minimum Load Current [mArms]	150
Maximum Off-State Leakage Current @ Rated Voltage [mArms]	0.1
Minimum Off-State dv/dt @ Maximum Rated Voltage [V/µsec] (3)	500
Maximum On-State Voltage Drop @ Rated Current [Vrms]	1.3
Maximum Surge Current (50/60Hz, 1 cycle) [Apk]	285/300
Maximum I ² t for Fusing (50/60 Hz, 1/2 cycle) [A ² sec]	400/375
Minimum Power Factor (at Maximum Load)	0.5
Min/Max stranded wire	22/14 AWG
Min/Max solid wire	22/14 AWG
Weight (typical)	1.76oz (50g)



OUTPUT SPECIFICATIONS DC Output (1)

Description	1213885
Operating Voltage Range (VDC)	1-60
Maximum Load Current [Adc] (2)	6
Minimum Load Current [mAdc]	2.5
Maximum Off-State Leakage Current @ Rated Voltage [mA]	0.1
Maximum On-State Voltage Drop @ Rated Current [Vpk]	0.6
Maximum Surge Current (10ms) [Apk]	60
On-State resistance at rated current [Ohms]	0.1
Min/Max stranded wire	22/14 AWG
Min/Max solid wire	22/14 AWG
Weight (typical)	1.94oz (55g)

INPUT SPECIFICATIONS (1)

Description	1213885	1213888	1213886	1213887
Control Voltage Range (4)	4-32 VDC	4-32 VDC	90-140 Vrms	200-265 Vrms
Minimum Turn-On Voltage	4.0 VDC	4.0 VDC	90 Vrms	200 Vrms
Must Turn-Off Voltage	1.0 VDC	1.0 VDC	10 Vrms	40 Vrms
Minimum Input Current for [mA] (5)	9	9	3	2.5
Maximum Input Current for [mA] (5)	11	11	5	3.3
Maximum Turn-on Time [msec] (6)	½ Cycle	½ Cycle	20 msec	20 msec
Maximum Turn-off Time [msec] (7)	½ Cycle	½ Cycle	30 msec	30 msec
Min/Max stranded/solid wire	22/16 AWG	22/16 AWG	22/16 AWG	22/16 AWG

GENERAL SPECIFICATIONS (1)

Description	Parameters
Dielectric Strength, Input/Output/Base (50/60Hz)	4000 Vrms (8)
Minimum Insulation Resistance (@ 500 VDC)	10 ⁹ Ohm
Maximum Capacitance, Input/Output	10 pF
Ambient Operating Temperature Range	-30 to 80 °C
Ambient Storage Temperature Range	-30 to 100 °C
Recommended Terminal Screw Torque Range	4.4-7.0 in-lb (0.5-0.8Nm)

GENERAL NOTES

- (1) All parameters at 25°C unless otherwise specified.
- (2) See Derating curves
- (3) Off-State dv/dt test method per EIA/NARM standard RS-443, paragraph 13.11.1
- (4) DC control includes reverse polarity protection.
- (5) Input circuitry incorporates active current limiter.
- (6) Turn-on time for DC output $600\mu sec.$
- (7) Turn-off time for DC output $300\mu sec.$
- (8) 2500Vrms for DC output



Standards of Compliance

LC A, Resistive or Slightly Inductive Load Ratings: 6A @ 40°C ambient for DRxC06xx.

LC B, Motor Loads Ratings: 0.75KW @ 240VAC for DRxC06xx. LC B, Motor Loads Ratings: 0.375KW @ 240VAC for DRxC06xx.

Shock and Vibration (Applies to all part numbers)

Vibration Resistance according to IEC 60068-2-6: 0.35mm and 0.75mm Amplitude over 10-55 Hz Shock Resistance according to IEC 60068-2-27: 15g/11ms

EMC (Applies to all part numbers)

IEC 61000-4-2: Electrostatic Discharge- Level 3 IEC 61000-4-4: Electrically Fast Transients- Level 3 IEC 61000-4-5: Electrical Surges- Level 3

ANSI / ISA 12.12.01-2013

Nonincendive Electrical Equipment for Use in Class I and II, Division 2 and Class III, Division 1 and 2 Hazardous (classified) locations This equipment is open-type device and is meant to be installed in an enclosure suitable for the environment such that the equipment is only accessible with the use of a tool suitable for use in Class 1, Division 2, Group A,B,C and Hazardous locations, or Nonhazardous locations only.

WARNING-Explosion Hazard- Do not disconnect equipment while the circuit is live or unless the area is known to be free of ignitable concentrations WARNING-Explosion Hazard- Substitution of any component may impair suitability for Class I, Division 2

AGENCY APPROVALS





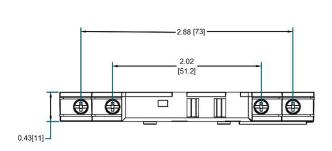
ENGLISH

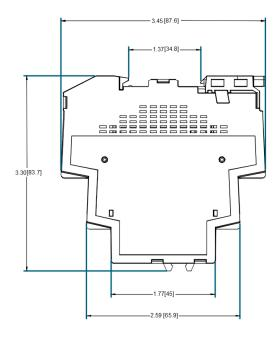


MECHANICAL SPECIFICATIONS

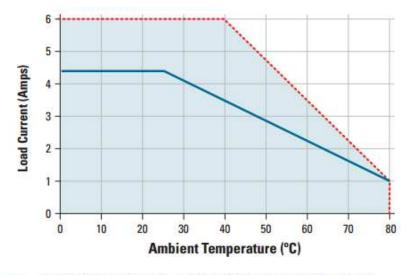
ENGLISH

Tolerances: ±0.02 in / 0.5 mm All dimensions are in: inches [millimeters]





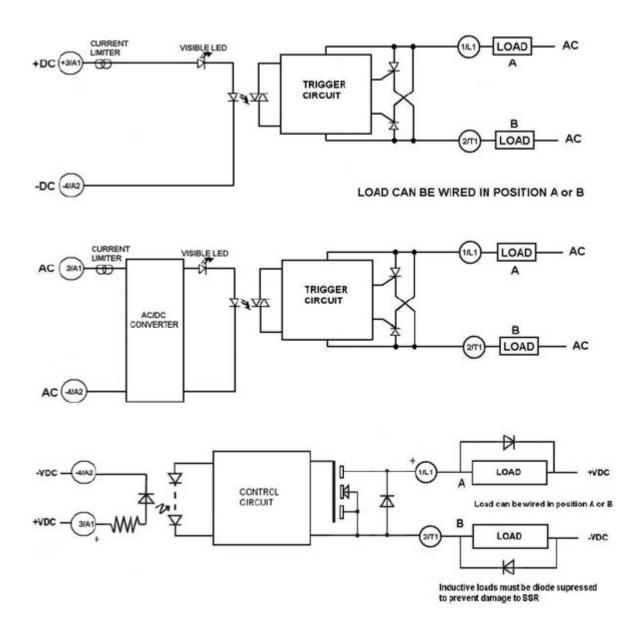
THERMAL DERATE INFORMATION



- Installed single unit, distance to adjacent components ≥ 11 mm !
- Multiple units, no minimum spacing between components



EQUIVALENT CIRCUIT BLOCK DIAGRAMS/WIRING DIAGRAMS





⚠ DANGER / PELIGRO / DANGER /GEFAHR / PERICOLO / 危险

HAZARD OF **ELECTRIC** SHOCK. EXPLOSION, OR ARC FLASH.

- Disconnect all power before installing or working with this equipment.
- Verify all connections and replace all covers before turning on power

Failure to follow these instructions will result in death or serious injury.

RIESGO DE **DESCARGA ELECTRICA O** EXPLOSION.

- Desconectar todos los suministros de energia a este equipo antes de trabajar con este equipo.
- Verificar todas las conexiones y colocar todas las tapas antes de energizer el equipo.

incumplimiento de estas instrucciones puede provocar la muerte o lesiones serias.

RISQUE DE DESCHARGE **ELECTRIQUE OU EXPLOSION**

- Eteindre toutes les sources d'énergie de cet appareil avant de travailler dessus de cet appareil
- · Vérifier tous connections et remettre tous couverts en olace avant de mettre sous

De non-suivi de ces instructions provoguera la mort ou des lésions sérieuses sérieuses.

GEFAHR EINES ELEKTRISCHE N SCHLAGES ODER EINER EXPLOSION.

- Stellen Sie jeglichen Strom ab, der dieses Gerät versorgt, bevor Sie an dem Gerät Arbeiten durchführen
- Vor dem Drehen auf Energie alle Anschlüsse überprüfen und alle Abdeckungen ersetzen.

Unterlassung dieser Anweisungen können zum Tode oder zu schweren Verletzungen

RISCHIO DI **SCOSSA ELETTRICA O DELL'ESPLOSI** ONE

- Spenga tutta l'alimentazion e che fornisce auesta apparecchiatu ra prima del lavorare a questa apparecchiatu ra
- · Verificare tutti i collegamenti e sostituire tutte le coperture prima della rotazione sull'alimentazi one

L'omissione di seguire queste istruz ioni provocherà la morte o di lesioni serie

存在电击、 爆炸或电弧 闪烁危险

• 在操作此设 备之前请先 关闭电源。

若不遵守这些说明, 可能会导致严重的 人身伤害甚至死亡。

⚠ WARNING / AVERTISSEMENT / WARNUNG /ADVERTENCIA / AVVERTENZA / 警告

führen.

RISK OF MATERIAL DAMAGE AND HOT ENCLOSURE

- · The product's side panels may be hot, allow the product to cool before touching.
- Follow proper mounting instructions including torque values.
- Do not allow liquids or foreign objects to enter this product.

Failure to follow these instructions can result in serious injury, or equipment damage.

RIESGO DE DAÑOS MATERIALES Y DE SOBRECALENTAMIENTO DE LA UNIDAD

- · Los paneles laterales del producto pueden estar calientes. Esperar que el producto se enfríe antes de tocarlo.
- · Respetar las instrucciones de montaje, y en particular los pares de apretado.
- · No dejar que penetren líquidos o cuerpos extraños en el producto.

Si no se respetan estas precauciones pueden producirse graves lesiones, daños materiales.

RISQUE DE DOMMAGE MATERIEL ET DE SURCHAUFFE DU BOITIER

- Les panneaux latéraux du produit peuvent être chauds. Laisser le produit refroidir avant de le toucher
- · Respecter les consignes de montage, et notamment les couples de serrage.
- Ne pas laisser pénétrer de liquide ni de corps étrangers à l'intérieur du produit

Le non-respect de cette directive peut entraîner, des lésions corporelles graves ou des dommages matériels.

RISCHIO DI DANNI MATERIALI E D'INVOLUCRO CALDO

- · I pannelli laterali dell'apparecchio possono scottare: lasciar quindi raffreddare il prodotto prima di toccarlo.
- Seguire le istruzioni di montaggio corrette.
- · Non far entrare liquidi o oggetti estranei in questo apparecchio.

La mancata osservanza di questa precauzione può causare gravi rischi per l'incolumità personale o danni alle apparecchiature.

GEFAHR VON MATERIALSCHÄDEN UND **GEHÄUSEERHITZUNG**

- Die Seitenwände können heiß sein. Lassen Sie das Produkt abkühlen, bevor Sie es berühren.
- · Beachten Sie die Montageanweisungen,
- · Führen Sie keine Flüssigkeiten oder Fremdkörper in das Produkt ein.

Die Nichtbeachtung dieser Anweisung kann Körperverletzung oder Materialschäden zur Folge haben.

材料损坏和高温外壳的危险性

- 产品的一侧面板可能很热。在其冷却前请 不要触碰。
- 遵照正确的安装说明,包括扭矩值。
- 请勿让液体及其他异物进入本产品。

如不能正确执行这些操作说明。 极有可能造成严重人体伤害或者设备的损坏。



ANNEX – ENVIROMENTAL INFORMATION

The environmental information disclosed in this annex including the EIP Pollution logo are in compliance with People's Republic of China Electronic Industry Standard SJ/T11364 – 2006, Marking for Control of Pollution Caused by Electronic Information Products.

Name	Toxic or hazardous Substance and Elements						
	Lead (Pb)	Mercury (Hg)	Cadmium (Cd)	Hexavalent Chromium (Cr (VI))	Polybrominated biphenyls (PBB)	Polybrominated diphenyl ethers (PBDE)	
Semiconductor die	Х	0	0	0	0	0	
Solder	Х	0	0	0	0	0	

附件-环保信息

此附件所标示的包括电子信息产品污染图标的环保信息符合中华人民共和国电子行业标准 SJ/T11364 - 2006, 电子信息产品污染控制标识要求。

部件	有毒有害物质或元素					
名称	铅 (Pb)	汞 (Hg)	镉 (Cd)	六价铬 (Cr (VI))	多溴联苯 (PBB)	多溴二苯醚 (PBDE)
半导体芯片	X	0	0	0	0	0
焊接点	X	0	0	0	0	0

