

The Model 209 pressure sensor is designed for Industrial and OEM customers who require high performance, reliability and versatility at an affordable price. It offers exceptional $\pm 0.25\%$ FS accuracy with pressure ranges from 1 PSI up to 10,000 PSI to meet a multitude of demanding applications. The 209 features all stainless steel wetted materials and offers many pressure and electrical connections to satisfy challenging installation requirements. The 209 features a patented overpressure stop to protect the sensor against unexpected spikes or in high pulsation applications.

True Low Range Sensor

The Model 209's capacitive transducer is designed for industrial applications with demanding price and performance requirements. The Model 209 offers exceptional reliability in typical industrial grade environments. The true low range sensor design offers high performance with no additional amplification required to meet range requirements down to 1 PSI.

Flexibility for Many Applications

The 209 transducer offers many pressure and electrical fittings covering many installation configurations. It minimizes additional engineering time to accommodate the sensor, allowing for earlier project completion and quicker time to market.

Robust Design & Construction for Reliable Service

The Model 209 is designed and built to withstand demanding applications. The industrial construction, with optional positive overpressure stop, enables the sensor to withstand overpressure conditions up to 16X the rated range.



- Rugged For Demanding Applications
- Full Span Ranges Down to 1 PSI
- Highly Configurable Design

Model 209 Features:

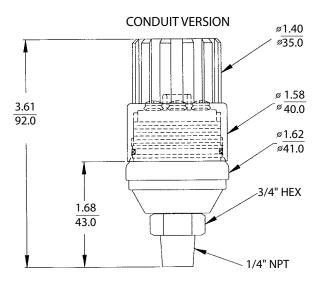
- High Overpressure Option Available on Select Ranges
- Operates Over a Wide Temperature Band
- · Compatible w/ a Variety of Gases & Liquids
- Operates on Low Cost Unregulated DC Power
- Suitable For High Shock & Vibration Applications
- No Seals or O-Rings to Cause Leakage
- No Brazed Joints Susceptible to Corrosion Problems
- CE & RoHS Compliant

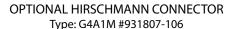
Applications:

- Industrial OEM Equipment
- Hydraulic Systems
- Compressor Control
- HVAC/R Equipment
- Industrial Engines

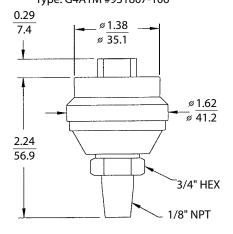


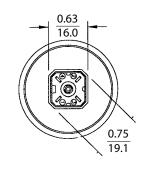
DIMENSIONS



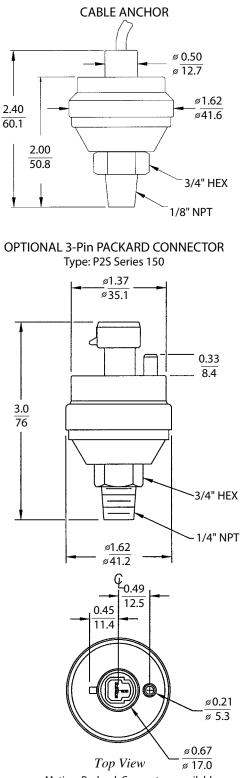








Top View Mating Hirschmann Connector G4WIF available. See table below to order.



Mating Packard Connectors available. See table below to order.

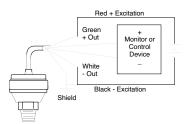


WIRING

CABLE ANCHOR

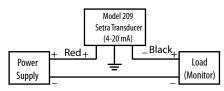
Voltage Output

The Model 209 voltage output is a 3-wire circuit. If the 209 is supplied with 2 feet of cable, the electrical connection is as follows:



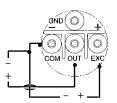
Current Output

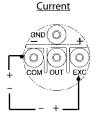
The Model 209 True 2-wire device. If the 209 is supplied with 2 feet of cable, the electrical connection is as follows:



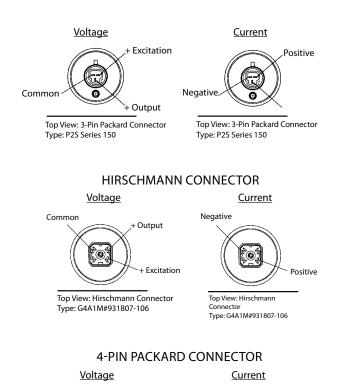
CONDUIT VERSION


<u>Voltage</u>

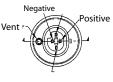




3-PIN PACKARD CONNECTOR



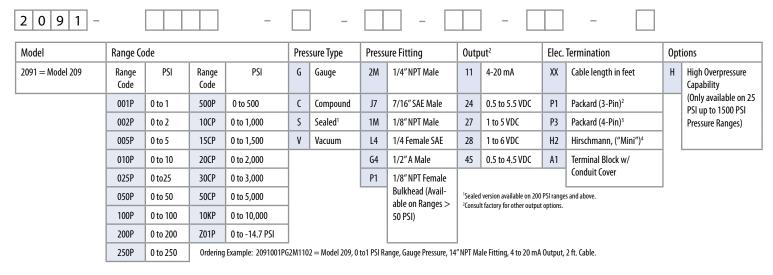




Top View: 4-Pin Packard Connector Type: Metri-Pack 150



ORDERING INFORMATION



ACCESSORIES

577	3-Pin Mating Packard Kit		
581	3 Ft Mating Cable Accessories		
582	6 Ft Mating Cable Accessories		
590	Mating Hirschmann Kit		
857	4-Pin Mating Packard Kit		

PROOF PRESSURE

	Standard		Option	
Full Scale Range (PSI)	Proof Pressure (PSI)	Burst Pressure (PSI)	High Proof Pressure (PSI)	High Burst Pressure (PSI)
1	2	250	N/A	N/A
2	4	250	N/A	N/A
5	10	250	N/A	N/A
10	20	500	N/A	N/A
25	50	500	N/A	N/A
50	100	750	800	5,000
100	200	1,000	1,000	5,000
200	400	2,000	1,500	5,000
250	500	2,000	2,000	8,000
500	1,000	3,000	2,500	10,000
1,000	2,000	5,000	4,000	10,000
1,500	2,500	6,000	5,000	12,000
2,000	3,000	6,500	N/A	N/A
3,000	4,500	7,500	N/A	N/A
5,000	7,500	10,000	N/A	N/A
10,000	12,500	20,000	N/A	N/A
-14.7 (Vacuum)	10	15	N/A	N/A

GENERAL SPECIFICATIONS

Performance Data		Environmental Data		
Accuracy RSS ¹ (at constant temp)	±0.25% FS	Operating ³ Temperature °F (°C)	-40 to + 185 (-40 to +85)	
Non-Linearity, BFSL	±0.22% FS	Storage Temperature °F (°C)	-40 to + 185 (-40 to +85)	
Hysteresis	0.10% FS	Shock ³	200g operating	
Non-Repeatability	0.05% FS	Acceleration	10 g Maximum ^s	
Thermal Effects	·	Shock ³	200g Operating	
Compensated Range °F (°C)	-4 to +176 (-20 to +80)	Vibration ⁴	20g	
Zero Shift %FS/100°F (%FS/50°C)	±2.0 (±1.8)	Environmental Protection	Weather Resistant	
Span Shift %FS/100°F (%FS/50°C)	±1.5 (±1.3)	Electrical Data (Voltage)		
Warm-up Shift	0.1% FS Total	Circuit	3-Wire (COM, OUT, EXC)	
Response Time	5 milliseconds	Excitation	9 to 30 VDC	
Long Term Stability	0.5% FS/1 YR	Output ⁶	0.5 to 5.5 VDC ⁷	
Pressure Media	2	Output Impedance	10 ohms	
Liquids and gases compatible with 1	7-4 PH Stainless Steel. ²	Electrical Data (Current)		
Physical Description		Circuit	2-Wire	
Case	Stainless Steel & Valox	Output ⁸	4 to 20mA ⁹	
Wetted Material	17-4 PH Stainless Steel	External Load	0 to 800 ohms	
Electrical Connection	2 ft. multiconductor cable	Minimum supply voltage (VDC)	9+ 0.02 x (Resistance of receiver plus line)	
Pressure Fitting ⁵	1/4″ - 18 NPT external, 17-4 PH Stainless Steel	Maximum supply voltage (VDC)	30+ 0.004 x (Resistance of receiver plus line).	
Vent	Through cable	¹ RSS of Non-Linearity, Hysteresis, and Non-Repeatability. ² Note: Hydrogen not recommended for use with 17-4 PH Stainless Steel.		
Weight (approx.)	³ Mil-Std. 202, Method 213B, Cond. C ⁴ Mil-Std. 202, Method 204, Cond. C ⁵ See ordering information for other fittings available	od 213B, Cond. C od 204, Cond. C nation for other fittings available (minimum quantities apply).		
		⁴ Galibrated into a 50K ohm load, operable into a 5000 ohm load or greater. ² Zero output factory set to within ±50mV. Span (Full Scale) output factory set to within ±50mV. ⁴ Galibrated at factory with a 24V Goo supply voltage and a 250 ohm load. ² Zero output factory set to within ±0.16mA. Span (Full Scale) output factory set to within ±0.16mA. Specifications supel to thomge without notice.		