PyroMini 2.2

Miniature Infrared Temperature Sensor for Demanding Applications with Optional Touch Screen



- Short-wavelength measurement for low-emissivity targets such as steel rollers and many other metal surfaces
- Miniature sensing head and configurable electronics module
- Touch screen (optional) for temperature indication and configuration. Screen turns bright red in alarm condition for maximum visibility
- Temperature ranges from 100°C to 2000°C
- Adjustable emissivity setting on all models
- Data logging to MicroSD Card (optional) on touch screen models
- 4 to 20 mA or RS485 Modbus outputs
- Alarm relay outputs rated 24 V DC (optional) no need for separate trip amplifier
- Resistant to interference from movement of sensing head cable - ideal for mounting on robot arms
- Maximum, minimum, average and instantaneous readings, peak or valley hold, reflected energy compensation
- Optional mounting brackets, air purge collar and laser sighting tool
- Sensing head sealed to IP65

GENERAL SPECIFICATIONS

Temperature Range

PT models: 100°C to 400°C MT models: 250°C to 1000°C HT models: 450°C to 2000°C

Maximum Temperature Span (-CRT models)

Full temperature range (up to 1550°C)

Minimum Temperature Span (-CRT models) 100°C

Output

4 to 20 mA or BS485 Modbus (up to 247 sensors may be installed on a single Modbus network)

Field of View

See table of Model Numbers

± 2°C or 1% of reading, whichever is greater

Repeatability

± 0.5°C or 0.5% of reading, whichever is greater

Emissivity Setting Range

0.10 to 1.00

Emissivity Setting Method

- -CB models: via two rotary switches in electronics box
- -BB and -BRT models: via RS485
- -CRT and -BRT models: via touch screen

Response Time, t₉₀

≥240 ms (90% response)

Spectral Range

2.0 to 2.6 µm

Supply Voltage

 $24 \text{ V DC} \pm 5\%$

Maximum Current Draw

100 mA

Maximum Loop Impedance

-CB and -CRT models: 900 Ω (4 to 20 mA output)

Alarm Relays (-CRT and -BRT models)

2 x Single Pole Changeover alarm relays rated 24 V DC, 1 A, isolated 500 V DC

MECHANICAL

	Sensing head	Electronics Module
Construction	Stainless Steel 316	Cast aluminium
Dimensions	Ø 18 x 45 mm (see diagram)	98(w) x 64(h) x 36(d) mm
Mounting	M16 x 1 mm thread	Two M4 screw holes for wall mounting (see diagram)

Cable Length (sensing head to electronics module) Weight with 1 m Cable

Cable Connections

Output Cable Gland

1 m (standard), up to 30 m (optional)

390 a (approx)

Removable screw terminal blocks (see Connections)

Conductor size: 28 AWG to 18 AWG Suitable for cable diameters 3.0 to 6.5 mm

ENVIRONMENTAL

	Sensing head	Electronics Module	Electronics Module
		(without touch screen)	(with touch screen)
Environmental Rating	IP65 (NEMA 4)	IP65 (NEMA 4)	
Ambient Temperature Range	0°C to 70°C	0°C to 60°C	0°C to 60°C
Relative Humidity	Maximum 95% non-	Maximum 95% non-	Maximum 95% non-
	condensing	condensing	condensing
CE Marked	Yes	Yes	Yes
RoHS Compliant	Yes	Yes	Yes

ELECTROMAGNETIC COMPATIBILITY STANDARDS:

Class	Standard	Description	
EMC Directive	EN61326-1:2006	Electrical equipment for measurement,	
		control and laboratory use - Industrial	
-Immunity	IEC 61000-4-2	Electrostatic Discharge Immunity	
	IEC 61000-4-3	Electromagnetic Field Immunity	
	IEC 61000-4-4	Burst Immunity	
	IEC 61000-4-5	Surge Immunity	
-Emissions	IEC 61000-4-6	Conducted RF Immunity	
	EN 55022A	RF Emissions Class A	
	EN 55022B	RF Emissions Class B	



TOUCH SCREEN (-CRT AND -BRT MODELS)

The optional backlit touch screen interface mounted in the lid of the electronics module provides a large, bright display of the measured temperature, as well as controls allowing full configuration of the sensor. The graph view shows the history of the measured temperature.

In alarm conditions, the display changes colour to provide an immediate and obvious alarm indication. Alarm modes and levels can be configured via the touch screen.

TOUCH SCREEN SPECIFICATIONS

Configurable Parameters

Touch Screen Display Format 2.83" (72 mm) resistive touch TFT, 320 x 240 pixels, backlit Temperature range, temperature units, emissivity setting, reflected

energy compensation, alarms, signal processing, Modbus address

(-BRT models), date and time, data logging

Temperature Units °C or °F configurable

Temperature Resolution 0.1°

Alarm Configuration Two alarms with adjustable level, individually configurable as HI or LO.

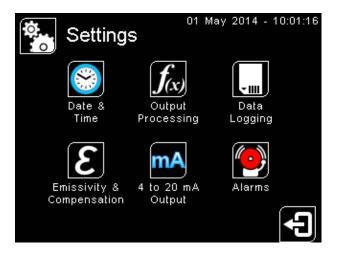
Alarm 2 can be set to target temperature or sensing head internal

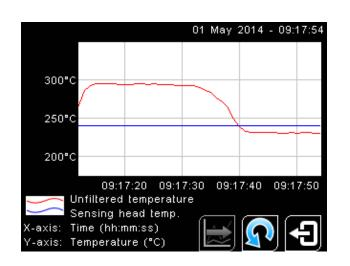
Signal Processing Average, peak hold, valley hold, minimum, maximum

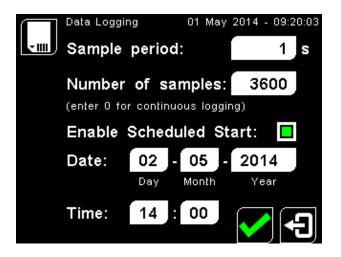
EXAMPLE SCREENSHOTS



Screen shown with red background to indicate alarm condition







DATA LOGGING SPECIFICATIONS

Data Logging Interval 1 to 86,400 seconds

(1 day)

MicroSD Card Max. capacity: 2 GB

(not included) Internal Clock Battery 1 x BR 1225 3V (not included)

Variables Logged Target temperature, sensing

head temperature, electronics module temperature, max, min, average, emissivity setting, reflected energy compensation

File format Configurable **Parameters**

temperature, alarm events

Sample period, number of samples, scheduled start date

and time

DATA LOGGING (-CRT AND -BRT MODELS)

The PyroMini can be used as a standalone data logger.

PvroMini models -CRT and -BRT include a MicroSD card slot for data logging, which can be configured via the touch screen interface. The user can select the sample rate and the number of samples to be taken and schedule the data logging to start at a certain time.

With a 2 GB card, the user can store 28.4 million readings, which provides almost 1 year's worth of data at the fastest possible sample rate of 1 per second.

Data is stored on the MicroSD card in .csv format and can be viewed and edited easily using spreadsheet software. Alarm events can also be logged to the MicroSD Card.

A MicroSD card with SD card adapter is available as an optional accessory.

The MicroSD card slot and battery holder are located on the touch screen circuit board in the lid of the PyroMini. Readings are time and date stamped using the sensor's internal clock. The clock is reset when the power is disconnected, or it will continue if the optional battery is fitted.


MODEL NUMBERS

Series	Field of View	Measurement Temperature Range	Output and Interface
PM2.2	151	PT	СВ
	251	NAT.	CRT
	751	MT	BB
	CF	HT	BRT



OUTPUT AND INTERFACE

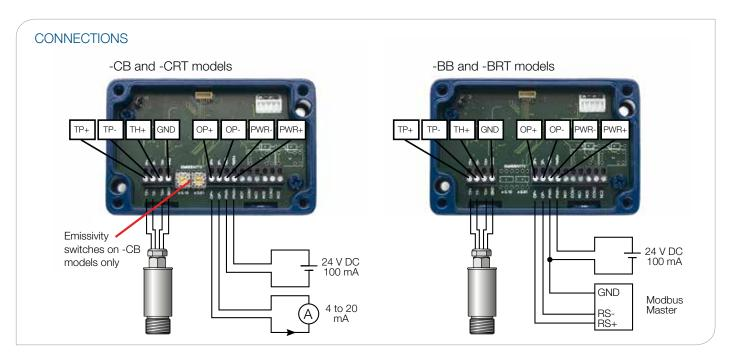
-CB 4 to 20 mA output, no screen
 -CRT 4 to 20 mA output and two alarm relay outputs, with touch screen
 -BB RS485 Modbus output, no screen
 -BRT RS485 Modbus output and two alarm relay outputs, with touch screen

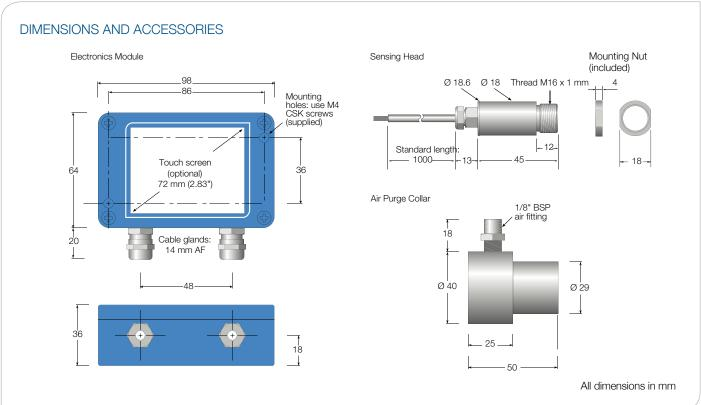


MEASUREMENT TEMPERATURE RANGE (°C) PT MT 100 450 1000 2000 250 400 -CB models: Fixed 4 to 20 mA output scale (e.g. -MT: 250°C @ 4 mA, 1000°C @ 20 mA) -CRT models: 4 to 20 mA output is configurable within this range -BB and -BRT models: Digital output, full temperature range

EXAMPLE: PM2.2-251-MT-BRT

Series	Field of View	Measurement Temperature Range	Output and Interface
PM2.2 PyroMini 2.2	251 25:1 divergent optics	MT 250°C to 1000°C	BRT RS485 Modbus output and two alarm relay outputs, with touch screen





ACCESSORIES ALSO AVAILABLE

MSD MicroSD Card with SD Card adapter: stores logged data (-CRT and -BRT models)

PM2.2CE Extended cable between sensing head and electronics module

(up to 30 m length)

CALCERTA Calibration certificate **LSTS** Laser sighting tool

ABS Adjustable mounting bracket
FBS Fixed mounting bracket
DLSB Dual Laser Sighting Bracket

APSN Air purge collar

PM180 6-channel Modbus temperature indicator with touch screen interface

and data logging



Adjustable mounting bracket





