

# HO 54 W/840

# LUMILUX T5 HO | Tubular fluorescent lamps 16 mm, high output



#### Areas of application

- Industry
- Public buildings
- Offices
- Tunnels, underpasses
- Car parks

#### **Product benefits**

- Excellent luminous flux
- Up to 20 % more economical than LUMILUX T8
- Up to 50 % smaller volume than comparable T8 lamps
- Natural colors

#### **Product features**

- Very good lumen maintenance: 90 % throughout the service lifetime of the lamp
- Long average lifetime: up to 24,000 h (with QUICKTRONIC ECG)
- Good color rendering group: 1B (R<sub>a</sub>: 80...89)
- Dimmable



## Technical data

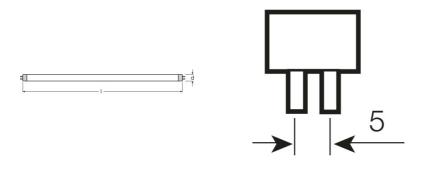
## **Electrical data**

Nominal voltage	230 V
Nominal wattage	54.10 W
Rated lamp efficacy (HF data 25 °C)	82 lm/W
Rated wattage	54.10 W

## Photometrical data

Color rendering index Ra	≥80			
Rated luminous flux	4450 lm			
Luminous flux at 25 °C	4450 lm			
Luminous flux at 35 °C	5000 lm			
Light color	840			
Color temperature	4000 K			
Nominal luminous flux 4450 lm				
Light color as per EN 12464-1	LUMILUX Cool White			
Rated LLMF at 2,000 h	0.95			
Rated LLMF at 4,000 h	0.92			
Rated LLMF at 6,000 h	0.91			
Rated LLMF at 8,000 h	0.90			
Rated LLMF at 12,000 h	0.90			
Rated LLMF at 16,000 h	0.90			
Rated LLMF at 20,000 h	0.89			

## **Dimensions & weight**



Tube diameter	16 mm
Length	1149.0 mm
Length with base excl. base pins/connection	1149.00 mm

Diameter	16.0 mm
Maximum diameter	16.0 mm

## **Temperatures**

Rated ambient temp.w.max.luminous flux	35.0 ℃
--	--------

## Lifespan

Service life	19000 h <sup>1)</sup>		
Lifespan	24000 h <sup>1)</sup>		
Rated lamp survival factor at 2,000 h	0.99		
Rated lamp survival factor at 4,000 h	0.99		
Rated lamp survival factor at 6,000 h	0.99		
Rated lamp survival factor at 8,000 h	0.99		
Rated lamp survival factor at 12,000 h	0.99		
Rated lamp survival factor at 16,000 h	0.97		
Rated lamp survival factor at 20,000 h	0.85		
Operation mode LLMF/LSF	HF		
Rated lamp life time	24000 h		
Nominal lamp life time	24000 h		

 $<sup>^{1)}</sup>$  With preheat ECG

## Additional product data

Base (standard designation)	G5	
Lamp mercury content	1.5 mg	
Appropriate disposal acc. to WEEE	Yes	
Footnote only for product	Suitable for ECG operation only/Lamp designed for internal luminaire temperatures of 3040 °C; optimum luminous flux achieved at 35 °C	

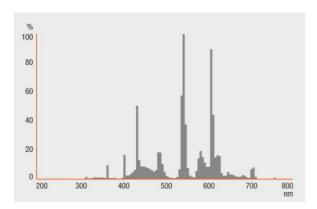
## Capabilities

Dimmable	Yes
Suitable for indoor	Yes

## Certificates & standards

Energy efficiency class	A+		
Energy consumption	60 kWh/1000h		

## **Light Distribution**



Spectral power distribution

## System guarantee

OSRAM System+ Guarantee in combination with OSRAM ECGs

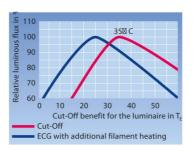


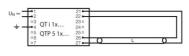
Guarantee

## Safety advice

In case of lamp breakage: www.osram.com/brokenlamp







Others graphics

Others graphics

Circuit diagram



Circuit diagram

#### Logistical Data

Product code	Product description	Packaging unit (Pieces/Unit)	Dimensions (height x width x length)	Volume	Gross weight
4050300453408	HO 54 W/840	Shipping carton box 40	194 mm x 83 mm x 1200 mm	19.32 dm³	4713.00 g
4050300591599	HO 54 W/840	Shipping carton box 20	91 mm x 83 mm x 1182 mm	8.93 dm <sup>3</sup>	2662.50 g

The mentioned product code describes the smallest quantity unit which can be ordered. One shipping unit can contain one or more single products. When placing an order, for the quantity please enter single or multiples of a shipping unit.

#### References / Links

For more information on QUICKTRONIC electronic control gear go to

www.osram.com/QUICKTRONIC

r

Subject to change without notice. Errors and omission excepted. Always make sure to use the most recent release.

HO 54 W/840

# LUMILUX T5 HO | Tubular fluorescent lamps 16 mm, high output

Product name	Product name ECG	EAN	Nominal current	Nominal wattage + Power loss	Luminous flux at 35 °C	Number of lighting outlets
HO 54 W/840	QT 1x54 DIM	4008321640338	0.26 A	58.10 W	4450 lm	1
	QT 2x54 DIM	4008321640437	0.51 A	115.90 W	4450 lm	2
	QT-FIT 5/8 1x54-58	4008321873828	0.25 A	59.00 W	4450 lm	1
	QT-FIT 5/8 2x54-58	4008321873842	0.49 A	116.00 W	4450 lm	2
	QTi 1x28/54/35/49 GII	4008321383358	0.26 A	58.00 W	4450 lm	1
	QTi 1x28/54 DIM	4050300870588	0.26 A	58.80 W	4450 lm	1
	QTi 2x28/54/35/49 GII	4008321383419	0.51 A	115.00 W	4450 lm	2
	QTi 2x28/54 DIM	4050300870717	0.51 A	115.00 W	4450 lm	2
	QTi DALI 1x28/54 DIM	4050300870809	0.26 A	58.80 W	4450 lm	1
	QTi DALI 2x28/54 DIM	4050300870502	0.51 A	115.00 W	4450 lm	2
	QTP5 1x54	4008321329394	0.26 A	59.00 W	4450 lm	1
	QTP5 2x54	4008321329097	0.50 A	115.00 W	4450 lm	2
	QTP-OPTIMAL 1x54-58	4008321873729	0.26 A	54.00 W	4450 lm	1
	QTP-OPTIMAL 2x54-58	4008321880253	0.26 A	107.00 W	4450 lm	2