









Model Number

ML4.2-8-H-20-IR/40b/95/110

Background suppression sensor with 4-pin, M8 x 1 connector

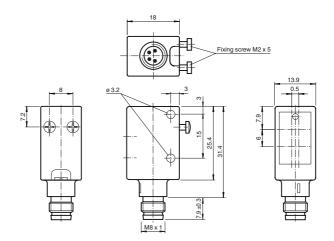
Features

- Precise background suppression
- · Very small black-white difference
- · Small, sharp light spot
- Highly visible LEDs for Power-On, switching status, short-circuit, and undervoltage
- Metal-reinforced fastening holes
- Tamper-proof version with no adjustments
- Push-pull output

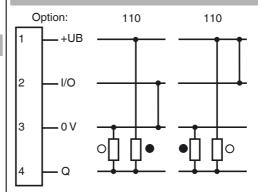
Product information

The ML4.2 series is characterized by a robust, powerful and standard design in a miniature housing. The housing offers IP67/ IP69K degree of protection, a scratch- and chemical-resistant lens, highly visible LEDs and robust all-metal bushings for mounting. Adjustable and tamper-proof sensors are available with a universal push-pull output and an electrical light ON/dark ON switch. The sensors have a high ambient light limit. Reflections from the background are suppressed. The unusually small, sharp light spot and the quick response time offer maximum switching precision on object edges.. Both red and infrared light sources are available. A high-performance fixed focus background suppressor is a useful feature. The sensors are suitable for precise object detection and open up a wide range of application

Dimensions



Electrical connection

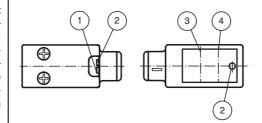


- O = Light on
- = Dark on

Pinout



Indicators/operating means



1	operating display	green		
2	indication of the switching state	yellow		
3	3 receiver axis			
4 emitter axis				

Technical data				
General specifications				
Detection range		7 20 mm		
Detection range max.		5 25 mm		
Background suppression		starts from 25 mm		
Light source		IRED		
Light type		modulated infrared light, 880 nm		
Black/White difference (6 %/90 %	o)	approx. 1 mm		
Diameter of the light spot		approx. 1.5 mm at 20 mm		
Angle of divergence		approx. 5 °		
Ambient light limit				
Continuous light		40000 Lux		
Modulated light		5000 Lux		
Functional safety related parameters				
MTTF _d		1940 a		
Mission Time (T _M)		20 a		
Diagnostic Coverage (DC)		0 %		
Indicators/operating means				
Operating display		LED green, statically lit Power on , Undervoltage indicator: Green LED, pulsing (approx. 0.8 Hz) , short-circuit : LED green flashing (approx. 4 Hz)		
Function display		LED yellow: lights when object is detected		
Electrical specifications				
Operating voltage	U_B	10 30 V DC		
Ripple		10 %		
No-load supply current	I ₀	< 25 mA		
Output				
Switching type		light/dark on electrically switchable		
Signal output		Push-pull output, short-circuit protected, reverse polarity protected		
Switching voltage		max. 30 V DC		
Switching current		max. 100 mA		
Voltage drop	U _d	≤ 2.5 V DC		
Switching frequency	f	1000 Hz		
Response time		0.5 ms		
Ambient conditions				
Ambient temperature		-20 60 °C (-4 140 °F)		
Storage temperature		-20 75 °C (-4 167 °F)		
Mechanical specifications				
Protection degree		IP67 / IP69K		
Connection		M8 x 1 connector, 4-pin		
Material				
Housing		ABS		
Optical face		glass pane		
Mass		approx. 10 g		
Compliance with standards and ves	directi	i-		
Standard conformity				
Product standard		EN 60947-5-2:2007 IEC 60947-5-2:2007		
Shock and impact resistance Vibration resistance		IEC / EN 60068. half-sine, 40 g in each X, Y and Z directions IEC / EN 60068-2-6. Sinus. 10 -150 Hz, 5 g in each X, Y and Z directions		
Approvals and certificates				
CE conformity		yes		
UL approval		cULus Listed		
000				

Accessories

OMH-4.1

Mounting Clamp

OMH-ML6

Mounting bracket

OMH-ML6-U

Mounting bracket

OMH-ML6-Z

Mounting bracket

V31-GM-2M-PVC

M8, 4-pin socket, PVC cable

V31-WM-2M-PVC

M8, 4-pin socket, PVC cable

Other suitable accessories can be found at www.pepperl-fuchs.com

EPPERL+FUCHS

CCC approval

CCC approval / marking not required for products rated \leq 36 V

Curves/Diagrams

