

Features

- 10 kA, 8/20 µs surge capability
- Low clamping voltage under surge
- Bidirectional TVS
- Excellent performance over temperature
- **S** UL Recognized (pending)

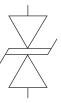
Applications

- High power DC bus protection

PTVS10-xxxC-TH Series High Current TVS Diodes

General Information

The Model PTVS10-xxxC-TH Series high current bidirectional TVS diodes are designed for use in high power DC bus clamping applications. These devices offer bidirectional port protection and are available with standoff voltage ratings of 58 V and 76 V.



The devices are RoHS* compliant and UL Recognized (pending). They also meet IEC 61000-4-5 8/20 μs current surge requirements.

Absolute Maximum Ratings (@ T_A = 25 °C Unless Otherwise Noted)

Rating	Symbol	Value	Unit	
Repetitive Standoff Voltage	PTVS10-058C-TH PTVS10-076C-TH	V _{WM}	58 76	v
Peak Current Rating per 8/20 μ s IEC 61000-4-5		I _{PPM}	10	kA
Operating Junction Temperature Range		ТJ	-40 to +125	°C
Storage Temperature Range		т _s	-55 to +150	°C
Lead Temperature, Soldering (10 s)			260	°C

Electrical Characteristics (@ T_A = 25 °C Unless Otherwise Noted)

Parameter		Test Conditions		Min.	Тур.	Max.	Unit	
ID	Standby Current	$V_D = V_{WM}$				10	μA	
V _(BR)	Breakdown Voltage	I _{BR} = 10 mA	PTVS10-058C-TH PTVS10-076C-TH	64 85	66 92	70 95	v	
V _C	Clamping Voltage $^{(1)}$ per IEC61000-4-5 (8/20 μ s current waveform)	I _{PP} = 10 kA	PTVS10-058C-TH PTVS10-076C-TH			110 140	v	
V _(BR)	Temperature Coefficient				0.1		%/°C	
С	Capacitance	F = 10 kHz, V _d = 1 Vrms	PTVS10-058C-TH PTVS10-076C-TH		7.5 5.6		nF	

 $^{(1)}$ V_C measured at the time which is coincident with the peak surge current.



Asia-Pacific: Tel: +886-2 2562-4117 • Fax: +886-2 2562-4116 EMEA: Tel: +36 88 520 390 • Fax: +36 88 520 211 The Americas: Tel: +1-951 781-5500 • Fax: +1-951 781-5700 www.bourns.com

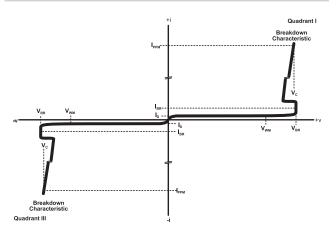
*RoHS Directive 2002/95/EC Jan. 27, 2003 including annex and RoHS Recast 2011/65/EU June 8, 2011. Specifications are subject to change without notice. The device characteristics and parameters in this data sheet can and do vary in different applications and actual device performance may vary over time. Users should verify actual device performance in their specific applications.

PTVS10-xxxC-TH Series High Current TVS Diodes

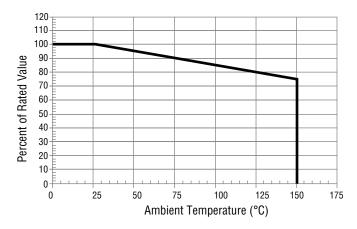
BOURNS

Performance Graphs

V-I Characteristic

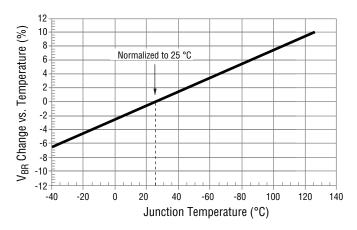


Typical Surge Current Derating



This graph shows the typical device surge current derating versus ambient temperature when subjected to the $8/20 \,\mu s$ current waveform per the IEC 61000-4-5 specification. This device is not intended for continuous operation at temperatures above 125 °C.

Percentage V_{BR} Change vs. Junction Temperature



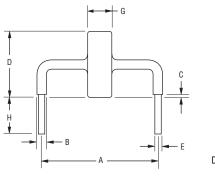
Specifications are subject to change without notice. The device characteristics and parameters in this data sheet can and do vary in different applications and actual device performance may vary over time. Users should verify actual device performance in their specific applications.

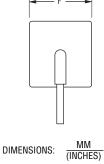
PTVS10-xxxC-TH Series High Current TVS Diodes

BOURNS

Product Dimensions

Epoxy encapsulation materials conform to UL 94V-0. Silver plated lead finish conforms to the solderability requirements of JESD22-B102, Pb free solder. Package dimensions are shown below:





Dim.	PTVS10-058C-TH	PTVS10-076C-TH		
А	_24.15 ± 0.72			
A	(0.951 ± 0.028)			
в	2.40 ± 0.50			
	(0.094 ± 0.020)			
с	1.75 ± 1.25			
0	$\overline{(0.069 \pm 0.049)}$			
П	<u>15.00</u> Max.			
	(0.591) Wax.			
E	1.25 ± 0.05			
	(0.049 ± 0.002)			
F	14.00 Max.			
1	(0.551) Max.			
G	<u>5.00</u> (0.197) Max.	<u>6.00</u> (0.236) Max.		
	6.00 ± 1.00			
H	(0.236 ± 0.039)			

How to Order					
Series	PTVS	10 -	076 (T F
Peak Current Rating 10 = 10 kA					
Repetitive Standoff Voltage 058 = 58 V 076 = 76 V					
Suffix C = Bidirectional Device					
Package					
Temperature					

H = High Temperature Series

Typical Part Marking

PTVS10-058C-TH10	058
PTVS10-076C-TH10	076

Specifications are subject to change without notice.

The device characteristics and parameters in this data sheet can and do vary in different applications and actual device performance may vary over time. Users should verify actual device performance in their specific applications.