





((



Model Number

ML100-8-H-350-RT/95/103

Background suppression sensor with 4-pin, M8 x 1 connector

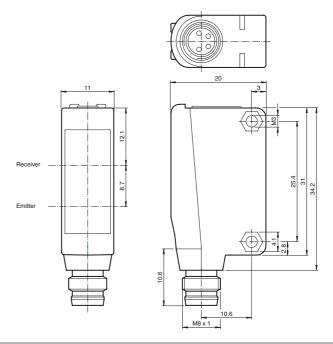
Features

- Miniature design
- Easy to use
- Very bright, highly visible light spot
- · Full metal thread mounting
- Highly visible LEDs for Power ON and switching state
- Not sensitive to ambient light

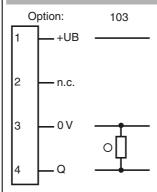
Product information

The ML100 series is characterized by its miniature housing with integral, all-metal threaded bushings. All versions are equipped with a visible red transmitter LED. This greatly simplifies installation and commissioning. The switching states are easily visible from all directions thanks to the highly visible LEDs.

Dimensions



Electrical connection



- O = Light on
- = Dark on

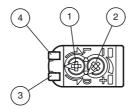
Pinout

Wire colors in accordance with EN 60947-5-2

² 1 3

1 BN (brown) 2 WH (white) 3 BU (blue) 4 BK (black)

Indicators/operating means



1	Light-Dark-switching			
2	Sensitivity adjuster			
3	Signal display	yellow		
4	Operating display	areen		



Technical data				
General specifications				
Detection range		5 350 mm		
Detection range min.		5 30 mm		
Detection range max.		5 350 mm		
Adjustment range		30 350 mm		
Reference target		standard white, 100 mm x 100 mm		
Light source		LED		
Light type		modulated visible red light		
Polarization filter		no		
Black/White difference (6 %/90 %)		< 18 % at 350 mm		
Diameter of the light spot		approx. 20 mm at a distance of 350 mm		
Angle of divergence		approx. 4 °		
Optical face		frontal		
Ambient light limit		EN 60947-5-2:2007+A1:2012		
Functional safety related parameters				
MTTF _d		860 a		
Mission Time (T _M)		20 a		
Diagnostic Coverage (DC)		0 %		
Indicators/operating means				
Operation indicator		LED green: power on		
Function indicator		LED yellow: lights when object is detected		
Control elements		Sensing range adjuster		
Control elements		Light-on/dark-on changeover switch		
Electrical specifications				
Operating voltage	U _B	10 30 V DC		
Ripple		max. 10 %		
No-load supply current	I _O	< 20 mA		
Output				
Switching type		The switching type of the sensor is adjustable. The default set-		
Signal output		ting is: light on 1 PNP output, short-circuit protected, reverse polarity protected, open collector		
Switching voltage		max. 30 V DC		
Switching current		max. 100 mA , resistive load		
Voltage drop	Ud	≤ 1.5 V DC		
Switching frequency	f	500 Hz		
Response time		1 ms		
Ambient conditions				
Ambient temperature		-30 60 °C (-22 140 °F)		
Storage temperature		-40 70 °C (-40 158 °F)		
Mechanical specifications		, , , , , , , , , , , , , , , , , , , ,		
Degree of protection		IP67		
Connection		connector M8 x 1 , 4-pin		
Material				
Housing		PC (Polycarbonate)		
Optical face		PMMA		
Mass		approx. 10 g		
Tightening torque, fastening scre	:WS	0.6 Nm		
Compliance with standards and ves				
Directive conformity				
EMC Directive 2004/108/EC		EN 60947-5-2:2007+A1:2012		
Standard conformity		•		
Standards		UL 60947-5-2		
Approvals and certificates				
UL approval		cULus Listed, Class 2 Power Source or listed Power Supply with a limited voltage output with (maybe integrated) fuse (max. 3.3 A according UL248), Type 1 enclosure		

Accessories

OMH-ML100-03

Mounting aid for round steel ø 12 mm or sheet 1.5 mm ... 3 mm

OMH-ML100-04

Mounting aid for ML100 series, Mounting bracket

OMH-ML100-05

Mounting aid for ML100 series, Mounting bracket

OMH-F10-ML100

Mounting aid for ML100 series

OMH-10

Mounting aid

V31-GM-2M-PUR

Female cordset, M8, 4-pin, PUR cable

V31-WM-2M-PUR

Female cordset, M8, 4-pin, PUR cable

OMH-ML100-S1

Mounting bracket

OMH-ML100-08

Mounting aid for ML100 series, Snap-in

Other suitable accessories can be found at www.pepperl-fuchs.com

PEPPERL+FUCHS

CCC approval

CCC approval / marking not required for products rated ≤36 V

Curves/Diagrams

