

Type DPL12 Series

Key Features

- 12mm rotary encoder
- Incremental type
- Push on switch option
- Various shaft lengths
- **LED color options**
- **■** Detent options

Applications

- Power supplies
- Inverters
- **■** Servo systems
- Electrical systems in difficult environments

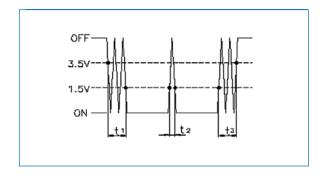


12mm rotary incremental encoder with LED for use in electronic equipment.

Can be supplied with or without switch with customization to standard options.

Characteristics - Electrical

Pulses:	24
Contact Rating:	0.5mA 5V DC
Dielectric Strength:	300VAC / 1mA, 1 minute
Insulation Resistance (min):	100MΩ at 250VAC
Operating Speed (RPM):	60 RPM
Switch Power Rating (where fitted):	5V DC 10mA
Switch Contact Resistance:	100mΩ max
Electrical Travel:	Continuous
Rotational Noise:	t2 = 2.0ms max (see below)
Chattering:	t1 & t3 = 3.0ms max (see below)



	Code Off area V = 3.5V or more. Code on area V=1.5V or less	
LED	Switch - Dual color - see below for characteristics	
	No Switch - Single color - see below for characteristics	
Color options	No Switch - White, Red, Green, Blue	
	Switch - 1: Blue/Green, 2: Blue/Orange, 3: Green/Red	

Characteristics - Mechanical

Total Mechanical Travel:	Continuous
Detents:	0, 24
Switch Operating Force:	400+/- 200gf
Switch Travel:	0.5mm
Shaft Type:	F - Flatted, K - Knurled
Shaft Length (from Mounting Surface):	See chart below

Characteristics - Environmental

Operating Temperature:	-40 to +85°C
Rotational Life:	30,000 cycles

Soldering Condition

Manual Soldering - Bit temperature 300°C or less Application time 3 seconds max.

 $\mbox{\bf Dip Soldering}$ - Preheating - Surface temperature of board 100°C or less - preheating time < 1 minute

Soldering - Solder temperature 260 +/-5°C Immersion time 3 +/-1 second

Output Signal Format

Shaft Rotational Direction	Signal	Format	
	. (7	OFF T	
Clockwise	A (Terminal A-C)	ON	
Ciockwise	B (Terminal B-C)	OFF T	
	B (Terrilliai B-C)	ON	
	A (Terminal A-C)	OFF —	
Anticlockwise	A (Terrilliai A-O)	ON	
	D (Tamain al D O)	OFF 7 T	
	B (Terminal B-C)	on L	



Type DPL12 Series

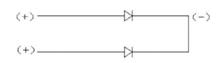
LED Characteristics - Without Switch

Reverse Current:	[IR] = 10uA	
Reverse Voltage:	5V	B
Operating Temperature:	-40 to +85°C	

Emitted	Power	DC Forward	Forward	Voltage
Color	Dissipation	Current	Typical	Max.
White	100mW	20mA	3.3V	4.0V
Blue	100mW	20mA	3.2V	4.0V
Red	58mW	25mA	1.8V	2.3V
Green	48mW	20mA	2.0V	2.4V

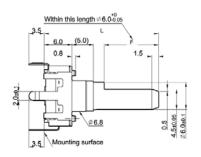
LED Characteristics - With Switch

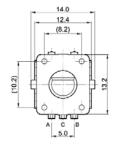
Reverse Current:	[IR] = 10uA
Reverse Voltage:	5V
Operating Temperature:	-40 to +85°C

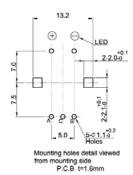


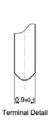
Emitted	Power	DC Forward	Peak Forward	Forward	Voltage
Color	Dissipation	Current	Current	Typical	Max.
Red	170mW	30mA	185mA	1.95V	2.5V
Orange	75mW	30mA	195mA	2.1V	2.5V
Blue	105mW	30mA	150mA	3.3V	4.0V
Green	105mW	25mA	130mA	3.1V	3.8V

Dimensions - DPL12V

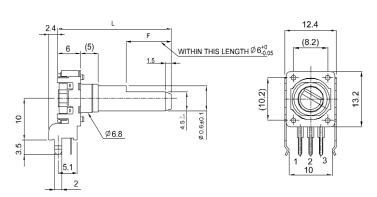


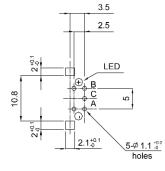


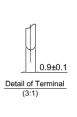




Dimensions - DPL12H





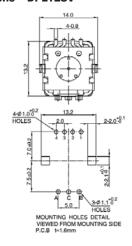


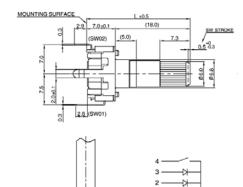
Mounting hole detail Viewed from mounting side P.C.B t=1.6mm



Type DPL12 Series

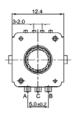
Dimensions - DPL12SV





0.8±0.1

CIRCUIT DIAGRAM



(8.2)

10

R

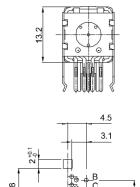
LED Color

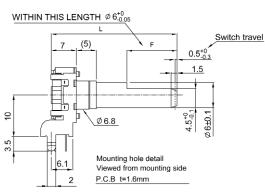
See

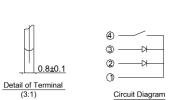
relevant

table

Dimensions - DPL12SH







Shaft Length - Without Switch

4-Ø 1.0 0

Type	Dim	Op	otions (m	m)
K	L (from mounting surface) 24 only			
-	L (from mounting surface)	17.5	20	25
•	F	5	7	12

3-Ø 1.1 +0.2

Shaft Length - With Switch

Туре	Dim Option		otions (m	m)
K	L (from mounting surface)		25 only	
-	L (from mounting surface)	18.5	21	26
•	F	5	7	12

LED Color Codes

Switch Option	Code	Description
	1	Blue / Green
Switch (Dual Color)	2	Blue / Orange
	3	Green / Red
	W	White
No Switch	R	Red
(Single Color)	G	Green
	В	Blue

2-2.5 3-2.0

How to Order

DPL12	V	N	24	A	20	F
Common Part	Orientation	Detent	Pulses	Bush Details	Shaft Length	Shaft Style
DPL12 - no switch DPL12S - with switch	V - Vertical H - Horizontal	N - None 24 - 24 clicks	24 - 24 pulses	A - 5mm	See relevant table	F - Flatted K - Knurled

TE Connectivity, TE connectivity (logo) and TE (logo) are trademarks.

Other logos, product and Company names mentioned herein may be trademarks of their respective owners.