
EAO – Your Expert Partner for Human Machine Interfaces

31-121.022 - Illuminated pushbutton actuator

31-121.022 - Illuminated pushbutton actuator



Attention: The preview is based on a sample product. This can differ from your current configuration.

Mounting cut-out Design

Front shape Front dimension

Other Attributes Weight Diode 1N4007

IP-Rating Front protection

Connection Method Terminal

Actuator Switching action

Switching element

Switching system Contacts Switching current Contact material Switching voltage

Function

Illuminated pushbutton

Ø 16 mm raised

rectangular 18 x 24 mm

0.006 kg no value

IP 40

Solder 2.8 x 0.5 mm

Momentary

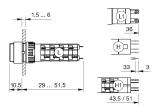
Snap-action switching element 1 NC + 1 NO 5 A Gold 250 V AC



EAO – Your Expert Partner for Human Machine Interfaces

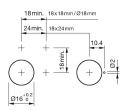
31-121.022 - Illuminated pushbutton actuator

Dimensions

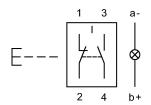


H = Universal terminal 2.0 x 0.5 mm

Mounting cut-outs



Wiring diagram



Legend

Contacts: NC = Normally closed, NO = Normally open Switching action: B = Momentary

