

Audio Transformer MIL-T-27E High Reliability: "Red Spec" Series

SP-49

Description:

Triad's high reliability audio transformers provide the durability and precision required in today's demanding designs. These transformers are available for a wide variety of applications.

Electrical Specifications (@25C)

Power	Matching	Impedance	Max. Ma DC	DC Resi	Overall		
level	D	G	Unbalance	D	Casardan	Turns	
(mW)	Primary	Secondary	in Primary	Primary	Secondary	Ratio	
50	300 CT	600	7.0	41.0	98.0	1.0:1.42	

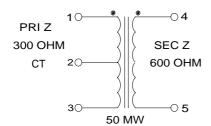
Frequency Response: ± 2.0 DB, at 300 Hz to 100K Hz

Pri-Sec Hipot test (Pri-Sec): 1,000 VRMS for 1 sec.

Working voltage: 150VDC

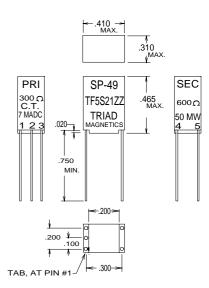
Construction:

Plug-in terminals are precision spaced to provide fixed mounting centers. Epoxy molded case includes a .020" recess for ease of solder inspection. Leads are made of high strength Nickel alloy, gold plated and are .020" in diameter.



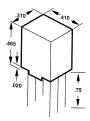
RoHS Compliance: As of manufacturing date February 2005, all standard products meet the requirements of 2002/95/EC, known as the RoHS initiative.





Audio Transformers

Mil-T-27E



Red Spec (MiL-T-27E)

:: Description

Triad high reliability audio transformers provide the durability and precision required in today's demanding designs. These transformers are available for a wide variety of applications. The line of Red Spec audio transformers is designed and constructed to meet the rigid requirements of MIL-T-27E. These transformers feature an epoxy molded case, gold plated leads and exceptional operation from 300 Hz to 100 kHz.

:: Specifications

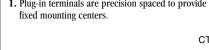
Frequency Response Ranges: 300 Hz to 100 kHz

∷ Red Spec Printed Circuit Audio Transformers

	Туре	Mil Type	Power Level		ng Impedance	Max. Ma DC Unbalanced		sistance	Overall Turns	Figure
Section	No.	No.	in mW	Primary	Secondary	in Primary	Primary	Secondary	Ratio	No.
A	SP-4	TF5S21ZZ	10	200,000 CT	1,000 CT	0.0	5,300.0	100.0	14.1:1.0	3
В	SP-5	TF5S21ZZ	25	50,000 CT	1,000 CT	0.0	3,800.0	75.0	7.1:1.0	3
С	SP-13	TF5S21ZZ	40	25,000 CT/20,000 C	T 1,000/800 CT	0.5	1,700.0	115.0	5.0:1.0	3
	SP-20	TF5S21ZZ	50	10,000 CT	1,200 CT	1.0	1,050.0	200.0	2.88:1.0	3
	SP-21	TF5S21ZZ	50	10,000 CT	2,000 CT	1.0	1,050.0	330.0	2.24:1.0	3
	SP-22	TF5S21ZZ	50	10,000	2,000 CT/500§	1.0	1,050.0	146.0/168.0§	4.48:1.0:1.0	4
	SP-29	TF5S21ZZ	50	10,000 CT	500 CT	1.0	1,050.0	80.0	4:47:1.0	3
	SP-33	TF5S21ZZ	50	1,000	50	3.0	145.0	8.0	4.4:1.0	1
	SP-42	TF5S21ZZ	50	150 CT	12	10.0	18.0	2.7	3.54:1.0	2
D	SP-48	TF5S21ZZ	50	7,500 CT	12	1.0	796.0	2.9	25.0:1.0	2
Ь	SP-49	TF5S21ZZ	50	300 CT	600	7.0	41.0	98.0	1.0:1.42	2
	SP-50	TF5S21ZZ	50	500 CT	600	3.0	67.0	98.0	1.0:1.1	2
	SP-51	TF5S21ZZ	50	900 CT	600	4.0	104.0	96.0	1.22:1.0	2
	SP-52	TF5S21ZZ	50	1,500 CT	600	3.0	168.0	92.0	1.58:1.0	2
	SP-66	TF5S21ZZ	50	10,000 CT	10,000 CT	1.0	1,000.0	1,300.0	1.0:1.0	3
	SP-67	TF5S21ZZ	50	600 CT	600 CT	3.0	72.0	92.0	1.0:1.0	3
	SP-68	TF5S21ZZ	50	10,000	10,000 CT/2,500§	1.0	1,000.0	565.0/650.0§	2.1:1.0	4
	SP-69	TF5S21ZZ	50	600	600 CT/150§	3.0	72.0	40.0/45.0§	2.0:1.0:1.0	4
	SP-70	TF5S21ZZ	50	600	600	3.0	72.0	92.0	1.0:1.0	1
E	SP-128 SP-310	TF5S21ZZ Shield Only	•	0.1H	•	5.0	15.0	•	•	5

CT = Center Tap § Split secondary

:: Outline Dimensions



- 2. Red Spec transformers are hi-pot tested at 1,000 VRMS.
- 4. Red Spec transformers feature small footprint base dimensions of .310 by .410 inch.

