

KRPA-5DG-12 Product Details



KRPA-5DG-12

TE Internal Number: 1393105-3



Industrial Relays (General Purpose)

Converted to EU RoHS but not ELV Compliant

(Statement of Compliance)

Product Highlights:

- KRPA Series
- Contact Current Class = 5A to 10A Class, Less Than 16A
- Contact Rated Current = 10 ATerminal Type = Plug-in
- Contact Arrangement = 1 Form C (CO)

Documentation & Additional Information

Product Drawings:

None Available

Catalog Pages/Data Sheets:

KRPA, KRP, KA, KR 5 to 10 Amp General Purpose Relay (PDF, English)

Product Specifications:

None Available

Application Specifications:

None Available

Instruction Sheets:

None Available

CAD Files:

None Available

Additional Information:

Product Line Information

Additional Product Images:

- Schematic
- Wiring Diagram

Related Products:

Tooling

Product Features (Please use the Product Drawing for all design activity)

Product Type Features:

- Series = KRPA
- Terminal Type = Plug-in

Electrical Characteristics:

- Contact Current Class = 5A to 10A Class, Less Than 16A
- Contact Rated Current (A) = 10
- Contact Limiting Continuous Current (A) = 10
- Contact Limiting Making Current (A) = 10
- Contact Limiting Breaking Current (A) = 10
- Insulation Initial Dielectric Between Coil/Contact Class = 500V to 1000V Class
- Insulation Initial Dielectric Between Open Contacts (V rms) = 1000

 Insulation Initial Dielectric Between Contacts and Coll (V rms)

 Insulation Initial Dielectric Between Contacts and Coll (V rms)

 Insulation Initial Dielectric Between Contacts and Coll (V rms)

 Insulation Initial Dielectric Between Open Contacts and Coll (V rms)

 Insulation Initial Dielectric Between Open Contacts (V rms
- Insulation Initial Dielectric Between Contacts and Coil (V rms) = 1000
- Contact Rated Voltage (VAC) = 240
- Contact Limiting Short-Time Current (A) = 10
- Contact Switching Recommended Load, Min. = 300mA at 12V
- Coil Rated Voltage (VDC) = 12
- Coil Resistance (Ω) = 120
- Coil Rated Power, DC (mW) = 1200
- Coil Rated Power Class = 1W to 1.5W Class
- Insulation Initial Insulation Resistance (M Ω) = 1000000

Dimensions:

- Mechanical Length Class = 35mm to 40mm Class
- Length (mm [in]) = 35.70 [1.406]
- Mechanical Width Class = 30mm to 40mm Class
- Width (mm [in]) = 35.70 [1.405]
- Mechanical Height Class = >50mm Class
- Height (mm [in]) = 50.80 [2.000]

Body Features:

- Mount Type = Socket
- Weight (g [oz]) = 85.00 [2.988]

Contact Features:

- Contact Material = AgCdO
- Contact Number of Poles = 1

Configuration Features:

- Contact Arrangement = 1 Form C (CO)
- Coil Magnetic System = Monostable, DC
- Coil Special Features = UL Coil Insulation Class B

Industry Standards:

- RoHS/ELV Compliance = RoHS/Not ELV Compliant
- Lead Free Solder Processes = Not relevant for lead free process
- RoHS/ELV Compliance History = Converted to comply with RoHS not ELV directives
- Approved/Registered Standards = CSA, UL

Environmental:

- Environmental Category of Protection = RTI
- Environmental Ambient Temperature, Max. (°C [°F]) = 70 [158]
- Environmental Ambient Temperature Class = 50°C to 70°C Class

Packaging Features:

Packaging Method = Tray

Other:

- Brand = Potter & Brumfield
- Accessories/Socket Type = Track mount Socket, DIN-rail Socket



KRPA Series Panel Plug-in Relay

- 5 to 10A current capability
- Contact arrangements of 1, 2 and 3 form C (CO)
- Octal type termination for quick installation
- Indicator lamp available on certain models

Typical applications

Baggage handling, lighting, inspection equipment, marine.









Approvals
UL E22575; CSA LR15734
Technical data of approved types on request.

Contact Data			
Contact arrangement	1 form C (CO), 2 form C (CO), 3 form C (CO)		
Rated voltage	240VAC		
Rated current	10A		
Contact material Ag AgCo		AgCdO	
Min. recommended contact load	100mA, 12VDC	300mA, 12VDC	
Frequency of operation	360 ops./hour	360 ops./hour	

\sim	nta	at r	atin	

Type	Load		Cycles
UL 508			
KRPA, Ag			
	5A, 120VAC		100x10 ³
	3A, 240VAC		100x10 ³
	1/10HP, 120VAC		1x10 ³
	1/6HP, 240VAC		1x10 ³
KRPA, AgCdO			
	10A, 240VAC		100x10 ³
	1/3HP, 120VAC		1x10 ³
	1/2HP, 240VAC		1x10 ³
KA, Ag			
-	5A, 120VAC		
	3A, 240VAC		
	1/10HP, 120VAC		
	1/6HP, 240VAC		
KA, AgCdO			
	10A, 120VAC		
	6A, 240VAC		
	1/6HP, 120VAC		
	1/3HP, 240VAC		
Mechanical end	durance	10x10 ⁶ ops.	

Coil Data		
Coil voltage range	6 to 220VDC	
	6 to 240VAC	
Coil insulation system according UL	Class B	
Coil versions, DC coil		

Coll vers	Coll versions, DC coll						
Coil	Rated	Operate	Coil	Rated coil			
code	voltage	voltage	resistance	power			
	VDC	VDC	Ω±10%	W			
6	6	4.5	32	1.15			
12	12	9.0	120	1.2			
24	24	18.0	472	1.25			
48	48	36.0	1800	1.3			
110	110	82.5	10000	1.2			
_	220	Use 110V relay with 10K Ω , 5W resistor in series					

All figures are given for coil without preenergization, at ambient temperature +23°C.

Coil Data (continued)								
Coil versions, AC coil								
Coil	Rated	Operate	Coil	Rated coil				
code	voltage	voltage	resistance	power				
	VAC	VAC	$\Omega \pm 15\%$	VA				
6	6	5.1	6	2.01				
12	12	10.2	24	2.02				
24	24	20.4	85	2.02				
20	120	102.0	2250	2.1				
240	240	204.0	9110	2.1				

All figures are given for coil without preenergization, at ambient temperature +23°C.

Insulation Data		
Initial dielectric strength		
between open contacts	1000V _{rms}	
between contact and coil	1000V _{rms}	
between adjacent contacts	1000V _{rms}	
Initial insulation resistance	HIIS	
between insulated elements	KRPA: 1000MΩ	
	KA: 100MΩ	

Material compliance: EU RoHS/ELV, China RoHS, REACH, Halogen content refer to the Product Compliance Support Center at www.te.com/customersupport/rohssupportcenter

Ambient temperature

DC coil

KRPA: -45°C to 70°C

KA: -45°C to 85°C

AC coil

KRPA: -45°C to 55°C

Category of environmental protection

IEC 61810 RTI - dust protected KRPA and

 RT0 - open style KA

 Terminal type
 KRPA: 8- or 11-pin octal-type plug KA: solder terminals

 Weight
 85g

 Packaging/unit
 tray/25 pcs., box/150pcs.

Accessories	
For details see datasheet	Sockets and Accessories, KRPA Relays

Product Code	Description
27E891	Two pole DIN socket (use 20C318 clip)
27E892	Three pole DIN socket (use 20C318 clip)
27E122	Two pole track mount socket (use 20C318 clip)
27E123	Three pole track mount socket (use 20C318 clip)

KA: -45°C to 70°C

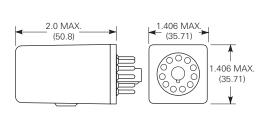


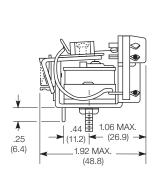
KRPA Series Panel Plug-in Relay (Continued)

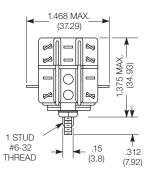
KΑ

Dimensions

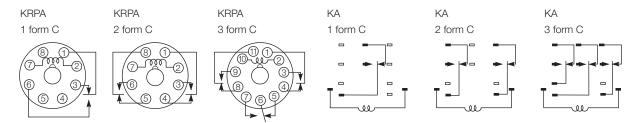
KRPA

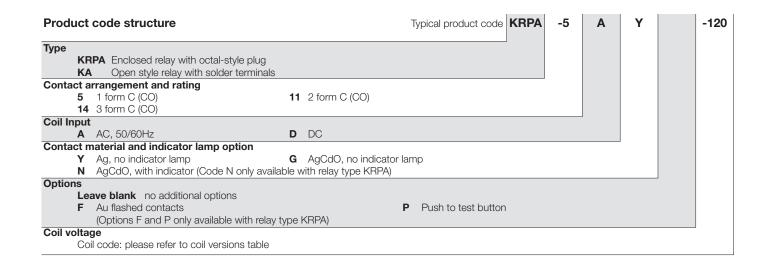






Terminal assignment







KRPA Series Panel Plug-in Relay (Continued)

Product Code	Arrangement	Contact Material	Coil	Option	Part Number
A-5AG-120	1 form C, 1 CO	AgCdO	120VAC	Open style	7-1393099-1
KA-5AY-120		Ag			7-1393099-3
KA-5DG-6		AgCdO	6VDC		7-1393099-9
(A-5DG-12			12VDC		7-1393099-7
(A-5DG-110			110VDC		7-1393099-6
(A-11AG-120	2 form C, 2 CO		120VAC		3-1393099-6
(A-11AY-6	,	Ag	6VAC		4-1393099-1
(A-11AY-24			24VAC		4-1393099-0
(A-11AY-120			120VAC	-	3-1393099-9
KA-11DG-12		AgCdO	12VDC		4-1393099-3
(A-11DG-24		7.9545	24VDC		4-1393099-5
(A-11DG-110			110VDC		4-1393099-2
(A-14AG-120	3 form C, 3 CO		120VAC		5-1393099-0
(A-14AY-120	0 101111 0, 0 00	Ag	1207/10		5-1393099-4
(A-14DG-24		AgCdO	24VDC		5-1393099-7
(A-14DG-110		Agodo	110VDC		5-1393099-5
(RPA-5AG-24	1 form C, 1 CO		24VAC	None	9-1393104-9
(RPA-5AG-24	Tiomic, rco		120VAC	INOTIE	
					9-1393104-8
(RPA-5DG-6			6VDC		1393105-5
(RPA-5DG-12			12VDC		1393105-3
(RPA-5DG-24			24VDC	-	1393105-4
(RPA-5DY-12		Ag	12VDC		1393105-6
RPA-5DY-24			24VDC		1393105-7
(RPA-11AG-6	2 form C, 2 CO	AgCdO	6VAC		2-1393104-8
(RPA-11AG-12			12VAC		2-1393104-4
(RPA-11AG-24			24VAC		1-1393105-2
(RPA-11AG-120			120VAC		2-1393104-5
RPA-11AG-240			240VAC		2-1393104-7
RPA-11AN-12			12VAC	Indicator	3-1393104-1
RPA-11AN-24			24VAC		3-1393104-3
(RPA-11AN-120			120VAC		3-1393104-2
(RPA-11AN-240			240VAC		3-1393104-4
(RPA-11AY-6		Ag	6VAC	None	3-1393104-9
(RPA-11AY-12		ŭ	12VAC		3-1393104-5
(RPA-11AY-24			24VAC		3-1393104-7
(RPA-11AY-120			120VAC		3-1393104-6
(RPA-11AY-240			240VAC		3-1393104-8
(RPA-11DG-6		AgCdO	6VDC		4-1393104-7
(RPA-11DG-12		Agodo	12VDC		4-1393104-3
(RPA-11DG-12			24VDC		4-1393104-5
			48VDC	_	
(RPA-11DG-48					4-1393104-6
(RPA-11DG-110			110VDC		4-1393104-2
(RPA-11DG-125			125VDC		4-1393104-4
(RPA-11DG-24			24VDC		4-1393104-5
(RPA-11DG-48			48VDC		4-1393104-6
(RPA-11DN-12			12VDC	Indicator	5-1393104-0
(RPA-11DN-24			24VDC		5-1393104-1
(RPA-11DN-110			110VDC		4-1393104-9
(RPA-11DY-12		Ag	12VDC	None	5-1393104-6
RPA-11DY-24			24VDC		5-1393104-7
(RPA-14AG-12	3 form C, 3 CO	AgCdO	12VAC		6-1393104-4
RPA-14AG-24			24VAC		6-1393104-7
RPA-14AG-120			120VAC		6-1393104-5
RPA-14AG-240			240VAC		6-1393104-8
RPA-14AN-24			24VAC	Indicator	7-1393104-4
RPA-14AN-120			120VAC		7-1393104-3
RPA-14AN-240			240VAC		7-1393104-5
RPA-14AY-24		Ag	24VAC	None	7-1393104-8
RPA-14AY-120			120VAC	1,0,1,0	7-1393104-7
RPA-14AY-240			240VAC		7-1393104-9
(RPA-14DG-12		AgCdO	12VDC		8-1393104-2
(RPA-14DG-12		Agodo	24VDC	-	8-1393104-4
(RPA-14DG-48			48VDC		8-1393104-5
(RPA-14DG-110			110VDC		8-1393104-1
RPA-14DG-125			125VDC		8-1393104-3
(RPA-14DN-24			24VDC	Indicator	9-1393104-0
KRPA-14DY-24	1	Ag		None	9-1393104-3