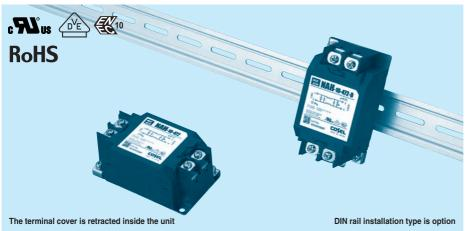
H series

Ordering information

NAH -10 -472





- ①Model Name
- ②Rated Current
 ③Line to ground capacitor code:See table 1.1.

table1.1 Line to ground capacitor code

Code	Leakage Current (Input 125/250V 60Hz)	Line to ground capacitor (nominal value)		
000	5 μA/ 10μA max	Not Provided		
101	12.5 μA/ 25μA max	100pF		
221	25 μA/ 50μA max	220pF		
331	37.5 μA/ 75μA max	330pF		
471	50 μA/100μA max	470pF		
681	75.5 μA/150μA max	680pF		
102	0.13mA/0.25mA max	1000pF		
222	0.25mA/0.5 mA max	2200pF		
332	0.38mA/0.75mA max	3300pF		
472	0.5 mA/1.0 mA max	4700pF		

- When the line to ground capacitor code is different, the attenuation characteristic is different.
- **4**Options
 - D:DIN rail installation type
 - * The dimensions change when the option is set. Refer to External view.

Features of NAH series

Ultra high-attenuation type of common mode noise from 10kHz to 1MHz

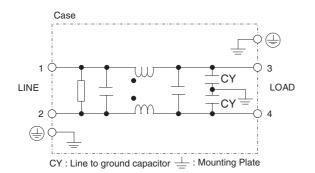
· Single Phase 250 VAC

· Quick and easy push-down terminal Just connect the wires, push down and tighten the screws with a screwdriver

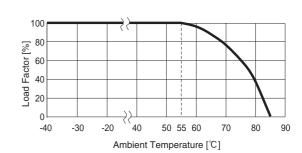
Specifications

No.	Items	NAH-06-472	NAH-10-472	NAH-16-472	NAH-20-472	NAH-30-472	
1	Rated Voltage[V]	AC 1 φ 250 / DC250					
2	Rated Current[A]	6	10	16	20	30	
3	Test Voltage (Terminal-Mounting Plate)	2,500 VAC (Cutoff Current = 20mA), 1minute at room temperature and humidity					
4	Isolation Resistance (Terminal-Mounting Plate)	500 VDC 100M Ω minute at room temperature and humidity					
5	Leakage current 125/250V 60Hz	0.5mA/1.0mA max					
6	Voltage drop	1.0V max					
7	Safety agency approval temperatures	-25 to +85℃ (Refer to Derating Curve)					
8	Operating temperature	-40 to +85℃ (Refer to Derating Curve)					
9	Operating humidity	20 to 95%RH (Non condensing)					
10	Storage temperature/humidity	-40 to +85°C/20 to 95%RH (Non condensing)					
11	Vibration	10 to 55Hz, 19.6m/s² (2G), 3min. Period, 1hour each X, Y and Z axis					
12	Impact	196.1m/s² (20G), 11ms Once each X, Y and Z axis					
13	Safety agency approvals	UL1283, CSA C22.2 No.8 (C-UL), DIN EN133200 VDE0565 Teil3-1, ENEC (At only AC input)					
14	Case size (without projection) /Mass	53×41×92 mm (W×H×D) /300g max (Option : -D refer to external view)					

Circuit Diagram



Derating Curve





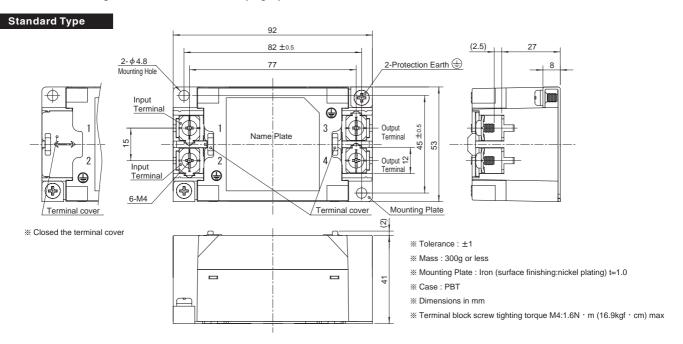
NAC, NAM, NAP, NAH series



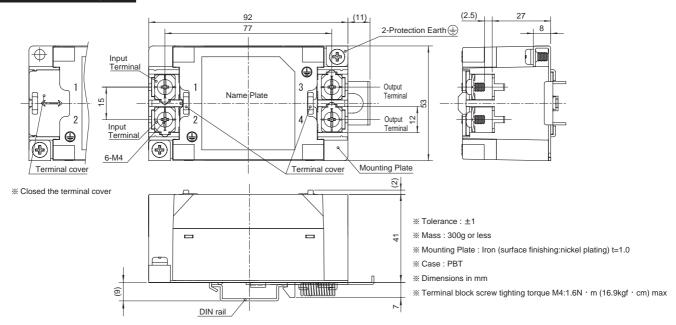
External view

This product is shipped in the following condition, because it is equipped with push-down terminals.

- 1)The terminal cover is retracted inside the unit.
- 2The screws for connecting the terminals are held in the up right position.



DIN rail installation Type



■Note when installing the noise filter on a DIN rail.

When the noise filter is grounded through the DIN rail, the proper noise attenuation may not be

Be sure to connect the protection earth (PE) of the noise filter body to the earth.

