# D-subminiature Metal Shell Crimp and Poke, Right-Angle and Vertical PCB D\*U Series



# **FEATURES**

- Offered in 9, 15, 25, 37, and 50 position plugs and sockets (except right-angle PCB connectors-9, 15, and 25 positions).
- Available with gold flash or 30μin. gold plating.
- Offered with .120 mounting holes, optional 4-40 clinch nuts, or dual float bushings (except rightangle PCB connectors-mounting holes only).
- Approvals:
  - UL Recognized Files E170218 (UL1977) and E130965 (UL1863).
  - CSA Approved File LR31996.
- See pages 4-5 thru 4-10 for standard dimensions, contact arrangements, and panel mounting specifications.

MATERIALS

Insulator Material: Glass-filled nylon (black), UL 94 V-O rated

Connector Shell: Steel with zinc plating and yellow chromate

finish or tin plating (grounding indents

on plug)

4-40 Clinch Nut: Steel with cadmium plating and yellow

chromate finish

Dual Float Bushing: Stainless steel, passivated

ENVIRONMENTAL

Operating Temperature: -65°C to + 125°C

Shock: 50G peak per MIL-STD-202, Method 213, Condition G

**Vibration:** 12 cycles in three perpendicular directions @ 10-2000Hz, per MIL-STD-202, Method 204,

Condition D

**Moisture Resistance:** 90-95% relative humidity @ 40°C for

96 hours per MIL-STD-202, Method 103

ELECTRICAL

Withstanding Voltage: Minimum 1000V RMS @ sea level

Current Rating: 5 Amps

Contact Resistance: 2.7 milliohms maximum

Insulation Resistance: 5000 megohms maximum

(initial); 1000 megohms (minimum)


after environmental testing




**Individual Contact Insertion and** 


Separation Force (minimum/maximum): 0.7 oz./12 oz.

Durability: 500 mating cycles













# D-subminiature Metal Shell Crimp and Poke D\*U Series



- · Machined contacts supplied loose with connector or can be ordered separately. Use with 20-24 AWG wire.
- Stamped Contacts (order separately) for use when ordering connector with contacts not included (-FO option). Use with 20-28 AWG wire.
  - Available in 10K reel.
  - Order reels of stamped contacts separately.

#### **Materials**

- Contact Material: Plug Brass (stamped) or copper alloy (machined). Socket Phosphor bronze (stamped) or copper alloy (machined).
- · Contact Plating:
  - Stamped Plugs and Sockets: Gold flash or 30µin. gold and gold flash on the remainder. All over nickel.
  - Machined Plugs and Sockets: Gold flash or 30µin. gold. All over nickel.

#### **Termination Tooling**

- Semi-Automatic Stripper Crimper for Stamped Contacts on 10K PC reels: #ESC-20-3. See page 4-102.
- Contact Insertion/Extraction: #CIET-20-HDB. See page 4-101.
- Loose Contact Crimp Tool:

Machined Contact - #M22520/2-01. See page 4-103.

For Positioner as required see page 4-103.

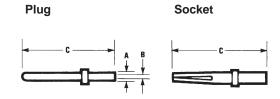
Stamped Contacts #BT-20-HC see page 4-101.

No positioner required.

# D-subminiature Metal Shell Crimp and Poke Contacts D\*U Series



## Machined Contacts • 20-24 AWG Wire



#### **Dimensions**

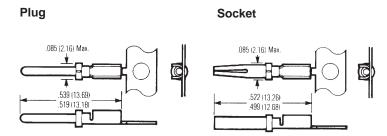
		Α		В	В		C Max.	
	Wire							
Description	AWG	in	mm	in	mm	in	mm	
Pin	#20, 22, 24	.066	1.67	.045	1.14	.537	13.64	
Socket	#20, 22, 24	.066	1.67	.045	1.14	.523	13.28	

## **Ordering Information**

## **D\*U Series Loose-Piece Machined Contacts**

	Gold Flash	30μin. Gold
Pin	030-1952-000	030-1952-030
Socket	030-1953-000	030-1953-030

## Stamped Contacts • 20-28 AWG Wire



# **Ordering Information**

# **D\*U Series Stamped Contacts on 10K Reels**

	Gold Flash	30μin. Gold	
Pin	BCL-1964-20P	D110238-034	
Socket	BCL-1963-20S	D110238-035	