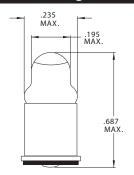
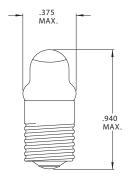


GTL-1 3/4 Midget Flange Base Lens End



Part Number	Design Voltage	Amps	S por Characteris tic		Filament Type
CM252	2.5	.35	A*	10,000	C-2R

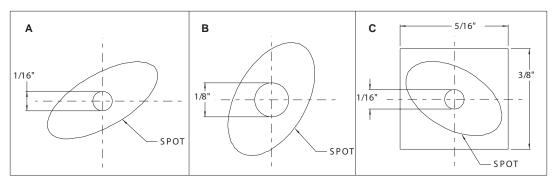
GTL-3 Miniature Screw Base Lens End



Part Number	Design Voltage	Amps	S pot Characteristic		Filament Type
CM112	1.20	.22	None	5	S-2
CM113	1.30	.22	None	15	S-2
CM222	2.25	.25	None	5	C-2R
CM243	2.33	.27	None	10	C-6
CM246	3.80	.22	None	20	C-6

Spot Characteristics

Spots produced by lens end caps vary in shape from elliptical to round. Their respective spot characteristics are defined as follows with the lamp .375" from tip to surface. The specific spot shape will be defined within the limits shown.



- A. 750 footcandles minimum over a 1/16" DIA. circle centered on the axis of the lamp.
- B. 750 footcandles minimum over a 1/8" DIA. circle centered on the axis of the lamp.
- C. 750 footcandles minimum over a 1/16" DIA. circle centered on the axis of the lamp.

Chicago Miniature Lamp reserves the right to make specification revisions that enhance the design and/or performance of the product