Features

- Four channels per module
- Convenient pluggable wiring terminals; accepts up to 14 AWG wire
- Powered by a single 5-volt supply
- **Channel-specific LEDs**
- Operating temperature: 0 to 70 °C
- UL and CE approved (most modules); Factory Mutual approved (part numbers ending in FM)

SNAP Digital Output Modules

Description

Description

Opto 22 SNAP I/O digital output modules are part of the SNAP PAC System.

Customers can choose from AC or DC models. Optical isolation on all solid-state modules provides 4,000 volts of transient (4000 V for 1 ms) protection for sensitive control electronics from industrial field signals.

All SNAP digital modules have removable top-mounted connectors to provide easy access for field wiring. All operate on 5 VDC control logic. Each digital module features integral channel-specific LEDs for convenient troubleshooting and maintenance.

Each module is factory tested twice before shipment, and most modules are UL and CE approved. In addition, part numbers ending in FM are Factory Mutual approved.

SNAP output modules are used to switch up to four separate AC or DC loads. Output modules that are fused use a standard fuse with a convenient handle for easy replacement. DC outputs are available in either a source or sink configuration. AC outputs are zero voltage turn on and zero current turn off for transient-free switching.

The dry contact modules allow switching of low power signals where signal integrity must be maintained, or where

Part	
SNAP-OAC5	SNAP 4-channel 12-2
SNAP-OAC5MA	SNAP 4-channel isola with manual/auto swite
SNAP-OAC5FM	SNAP 4-channel 12-2
SNAP-OAC5-i	SNAP 4-channel isola
SNAP-OAC5-iFM	SNAP 4-channel isola
SNAP-ODC5SRC	SNAP 4-channel 5-60

Part Numbers

SNAP-OAC5	SNAP 4-channel 12–250 VAC output, 5 VDC logic	3, 5
SNAP-OAC5MA	SNAP 4-channel isolated 12–250 VAC output, 5 VDC logic with manual/auto switches	
SNAP-OAC5FM	SNAP 4-channel 12-250 VAC output, 5 VDC logic	
SNAP-OAC5-i	SNAP 4-channel isolated 12-250 VAC output, 5 VDC logic	
SNAP-OAC5-iFM	SNAP 4-channel isolated 12-250 VAC output, 5 VDC logic	
SNAP-ODC5SRC	SNAP 4-channel 5–60 VDC output, 5 VDC logic source	
SNAP-ODC5SRCFM	SNAP 4-channel 5–60 VDC output, 5 VDC logic source	
SNAP-ODC5SNK	SNAP 4-channel 5–60 VDC output, 5 VDC logic sink	
SNAP-ODC5SNKFM	SNAP 4-channel 5–60 VDC output, 5 VDC logic sink	
SNAP-ODC5ASNK	SNAP 4-channel 5–200 VDC output, 5 VDC logic sink	
SNAP-ODC5R*	SNAP 4-channel dry contact output, normally open	
SNAP-ODC5RFM*	SNAP 4-channel dry contact output, normally open	
SNAP-ODC5R5*	SNAP 4-channel dry contact output, normally closed	8, 14
SNAP-ODC5R5FM*	SNAP 4-channel dry contact output, normally closed	10, 14
SNAP-ODC5MA	SNAP 4-channel isolated 5–60 VDC output, 5 VDC logic with manual/auto switches	
SNAP-ODC5-i	SNAP 4-channel isolated 5-60 VDC output, 5 VDC logic	
SNAP-ODC5-iFM	SNAP 4-channel isolated 5–60 VDC output, 5 VDC logic	
SNAP-ODC5A-i	SNAP 4-channel isolated 5-200 VDC output, 5 VDC logic	9, 16
SNAP-ODC5A-iFM	SNAP 4-channel isolated 5-200 VDC output, 5 VDC logic	11, 16
SNAP-RETN4	SNAP 4-module retention rail (OEM)	
SNAP-RETN4B	SNAP 4-module retention rail, 25-pack (OEM)	
SNAP-RETN6	SNAP 6-module retention rail (OEM)	
SNAP-RETN6B	SNAP 6-module retention rail, 25-pack (OEM)	
SNAP-FUSE4AB	SNAP 4-amp fuse, 25-pack	
SNAP-MODFUSEH	SNAP digital output module fuse holder, 10-pack	
*Not UL approved		

0 P T 0 N N **SNAP Digital Output Modules**

See

pages

Form 1144-080813 DATA SHEET

PAGE 1

*Not UL approved

Specifications—DC Modules (continued)

	SNAP-ODC5MA	SNAP-ODC5-i	SNAP-ODC5A-i	SNAP-ODC5ASNK
Key Feature	Diagnostic switches Four isolated channels	Four isolated channels	Four isolated channels	Load sinking
Field Side Ratings (each cl	hannel)	1		
Line Voltage - Range	5–60 VDC	5–60 VDC	5–200 VDC	5–200 VDC
Line Voltage - Nominal	5–48 VDC	5–48 VDC	5–200 VDC	5–200 VDC
Current Rating 0 °C to 70 °C Ambient	2 amps per module 0.5 amps per channel	3 amps per module	3 amps per module	3 amps per module
Surge Current	1.5 amps peak for 1 second	5 amps peak for 1 second	5 amps peak for 1 second	5 amps peak for 1 second
Minimum Load	20 mA	20 mA	20 mA	20 mA
Output Voltage Drop	1.6 volts max.@ 0.75 amps	1.6 volts max.@ 0.75 amps	1.6 volts max.@ 0.75 amps	1.6 volts max.@ 0.75 amps
Off-state Leakage	1 mA @ 60 VDC	1 mA @ 60 VDC	1 mA @ 200 VDC	1 mA @ 200 VDC
Peak Blocking Voltage	60 VDC	60 VDC	200 VDC	200 VDC
Fuse (Common to all Channels)	Has four isolated channels. User must provide own fusing.	Has four isolated channels. User must provide own fusing.	Has four isolated channels. User must provide own fusing.	250 VAC - 4A 5x20 mm Fast-acting Bell Fuse Part No. BEL 5HF4 Opto 22 Part No. SNAP-4A
Channel-to-channel isolation	300 VAC (1500 V transient)	300 VAC (1500 V transient)	300 VAC (1500 V transient)	Not applicable
Logic Side Ratings				
Pickup Voltage	4 V @ 5.5 mA	4 V @ 5.5 mA	4 V @ 5.5 mA	4 V @ 5.5 mA
Dropout Voltage	1 VDC	1 VDC	1 VDC	1 VDC
Control Resistance	220 ohms	220 ohms	220 ohms	220 ohms
Logic Supply Voltage	5 VDC ± 0.25 VDC	5 VDC ± 0.25 VDC	5 VDC ± 0.25 VDC	5 VDC ± 0.25 VDC
Logic Supply Current	50 mA maximum	50 mA maximum	50 mA maximum	50 mA maximum
Module Ratings	·	·	·	
Number of Channels Per Module	4	4	4	4
Turn-on Time	100 usec	100 usec	100 usec	100 usec
Turn-off Time	750 usec	750 usec	750 usec	750 usec
Isolation (Field Side to Logic Side)	4,000 volts (transient)	4,000 volts (transient)	4,000 volts (transient)	4,000 volts (transient)
Temperature	0 ° to 70 °C, operating -30 ° to 85 °C, storage	0 ° to 70 °C, operating -30 ° to 85 °C, storage	0 ° to 70 °C, operating -30 ° to 85 °C, storage	0 ° to 70 °C, operating -30 ° to 85 °C, storage

OPTO 22 SNAP Digital Output Modules

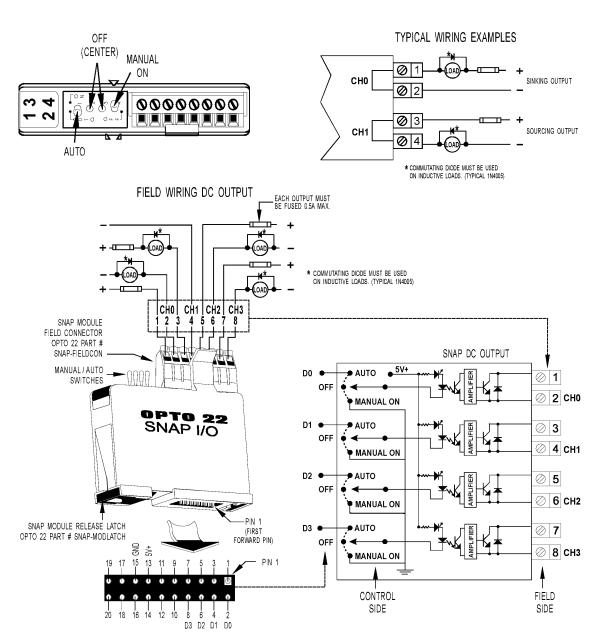


SNAP-ODC5MA Output Module with

Schematics

Manual/Auto Switches

Part Number	Description
SNAP-ODC5MA	4-channel isolated DC output 5–60 VDC, 5 VDC logic, with manual/auto switches

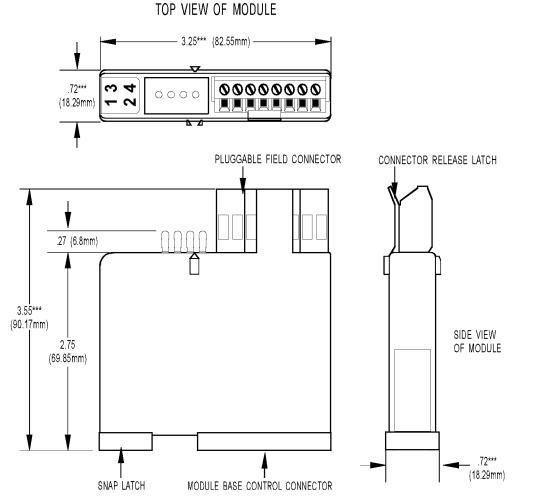


SNAP DIGITAL MODULE BASE CONTROL CONNECTOR (BOTTOM VIEW)

OPTO 22 SNAP Digital Output Modules

Form 1144-080813 PAGE

All MA Models



TOLERANCES LEGEND * +/- .010" ** +/- .020" *** +/- .030" **** +/- .060" NO * REFERENCE ONLY



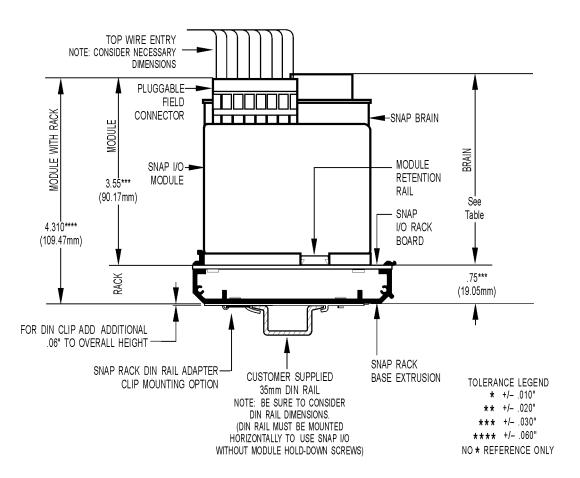
PAGE 18

SNAP Digital Output Modules **OPTO 22**

Dimensional Drawing

All Models

SNAP Digital Module Mounted on SNAP Rack



SNAP Digital Output Modules **OPTO 22**

DATA SHEET Form 1144-080813

20