# **Alternate Action and Momentary Pushbutton Switches**



### Features/Benefits

- Long travel
- Available with LED
- Long life contact design
- Epoxy terminal seal compatabile with bottom wash cleaning
- RoHS compliant models available

### Typical Applications

- Instrumentation
- Computers and peripherals
- Telecommunications and networking equipment



### **Specifications**

CONTACT RATING: Q contact material: 6 AMPS @ 120 V AC or 28 V DC; 3 AMPS @ 250 V AC. See page A-59 for additional ratings.

ELECTRICAL LIFE: 50,000 make-and-break cycles at full load.

CONTACT RESISTANCE: Below 20 mΩ typ. initial @

2-4 V DC, 100 mA, for both silver and gold plated contacts.

INSULATION RESISTANCE:  $10^9\Omega$  min.

DIELECTRIC STRENGTH: 1,000 Vrms min. @ sea level.

OPERATING TEMPERATURE: -30°C to 65°C

SOLDERABILITY: Per MIL-STD-202F method 208D, or EIA RS-186E method 9 (1 hour steam aging).

CAP INSTALLATION FORCE: 10 lbs. maximum permissible.

NOTE: Any models supplied with P. R. S. Q. B or G contact material are RoHS compliant.

NOTE: Specifications and materials listed above are for switches with standard options For information on specific and custom switches, consult Customer Service Center.

### **Materials**

CASE: Glass filled nylon 6/6 or diallyl phthalate (DAP), flame retardant (UL 94V-0).

PLUNGER: S, S1, S2 Options: Glass filled nylon or glass filled polyester (PBT) (UL 94V-0). L, L1 Options: Brass, nickel plated.

CAP & FRAME: Nylon, black standard.

BUSHING: Brass or zinc, nickel plated.

HOUSING: Stainless steel.

SWITCH SUPPORT: Brass or steel, matte-tin plated.

END CONTACTS: Q contact material: Coin silver, silver plated. See page A-59 for additional contact materials.

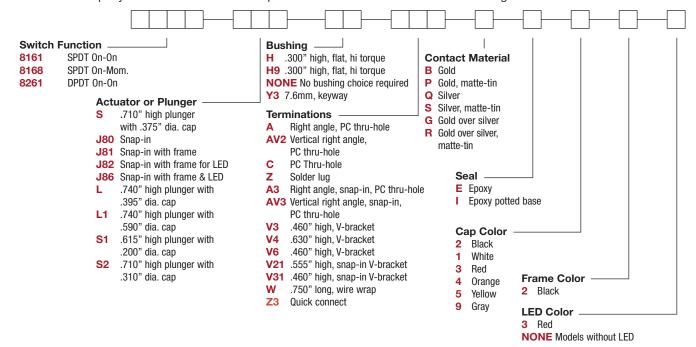
CENTER CONTACT & ALL TERMINALS: Q contact material: Copper alloy, silver plated. See page A-59 for additional contact materials.

TERMINAL SEAL: Epoxy. Refer to soldering and cleaning in Technical Data Chapter.

HARDWARE: Nut & Locking Ring: Brass, nickel plated; Lockwasher: Steel, nickel plated.

### **Build-A-Switch**

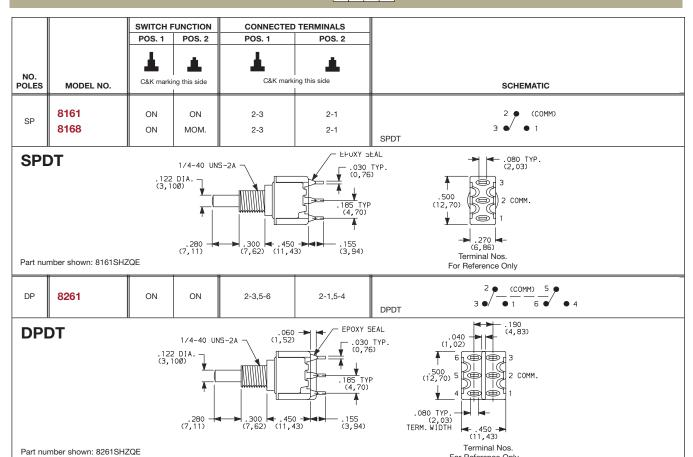
To order, simply select desired option from each category and place in the appropriate box. Available options are shown and described on pages A-53 thru A-61. For additional options not shown in catalog, consult Customer Service Center. All models have epoxy terminal seal and are compatible with all "bottom-wash" PCB cleaning methods.





# 8060 Series **Alternate Action and Momentary Pushbutton Switches**

#### ----**SWITCH FUNCTION**



MOM. = Momentary

All models c with all options when ordered with G or Q contact material.

For Reference Only

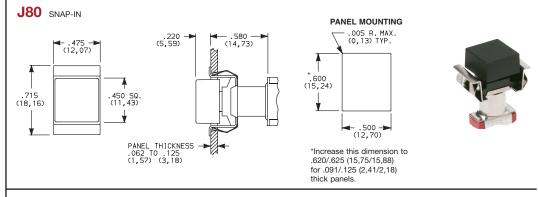
### **ACTUATOR—SNAP-IN FRONT MOUNT**

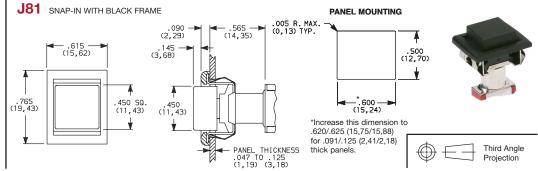
OPTION CODE	CAP COLOR			
2	BLACK			
1	WHITE			
3	RED			
4	ORANGE			
5	YELLOW			
9	GRAY			

Cap Finish: matte. Other colors available, consult Customer Service Center

Available with C, W, Z or Z3 terminations.

NOTE: Caps & frames available separately, see pages A-60 and A-61.





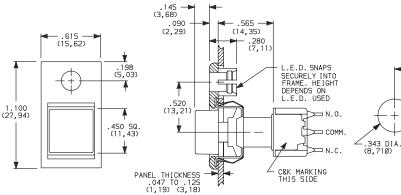


# **Alternate Action and Momentary Pushbutton Switches**

## ACTUATOR - SNAP-IN FRONT MOUNT -

**J82** SNAP-IN WITH BLACK FRAME FOR LED





\* Increase this dimension to .620/.625 (15,75/15,88) for .091/.125 (2,31/3,18) thick panels.

- .600 <del>\*</del> (15**,**24)

PANEL MOUNTING

- .520 -(13,21)

.005 R. MAX. (0,13) TYP.

Available with C. W. Z or Z3 terminations

#### LED not included.

For LED information, see page A-61.

NOTE: Caps & frames available separately, see pages A-60 and A-61.

Other colors available, consult Customer Service Center.

OPTION CODE	CAP COLOR			
2	BLACK			
1	WHITE			
3	RED			
4	ORANGE			
5	YELLOW			
9	GRAY			

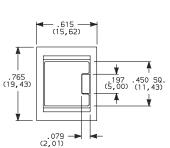
# **ACTUATOR -- SNAP-IN FRONT MOUNT**

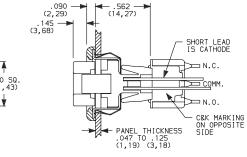
ACTUATOR OR PLUNGER


**J86** SNAP-IN WITH BLACK FRAME AND LED



8161J86ZQE223 **SPDT** 







\* Increase this dimension to .620/.625 (15,75/15,88) for .091/.125 (2,31/3,18) thick panels.

Available with C, W, Z or Z3 terminations and SPDT models only.

NOTE: Caps & frames available separately, see pages A-60 and A-61.

Other colors available, consult Customer Service Center.

OPTION CODE	CAP COLOR		
2	BLACK		
1	WHITE RED		
3			
4	ORANGE		
5	YELLOW		
9	GRAY		

OPTION CODE	LED COLOR		
3	RED		

For LED information, see page A-61.





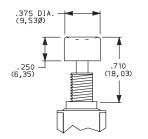
# 8060 Series **Alternate Action and Momentary Pushbutton Switches**

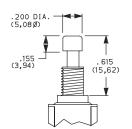


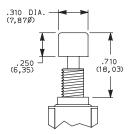
PLUNGER WITH CAP P/N 7527

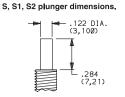
PLUNGER WITH CAP P/N 7089

**S2** PLUNGER WITH CAP P/N 8018



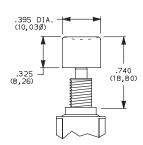




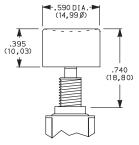


Plunger material: Glass filled nylon or glass filled polyester (UL 94V-0).

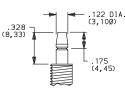
PLUNGER WITH CAP P/N 8941







L, L1 plunger dimensions.



Plunger Material: Brass. chrome plated

OPTION CODE CAP COLOR 2 BLACK 1 WHITE 3 RED 4 **ORANGE** 5 YELLOW 9 GRAY

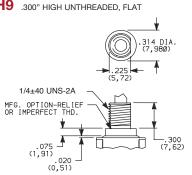
Cap Finish: gloss. Cap supplied not installed. Other colors available, consult Customer Service Center.

NOTE: When selecting plunger and cap option, bushing selection must also be made, see below

#### **BUSHING** -----

(JXX ACTUATORS)

.300" HIGH THREADED, FLAT

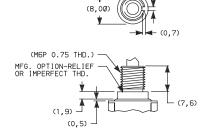


H bushing standard with C, W, Z or Z3 terminations. H9 bushing standard with A, A3, AV2, AV3, or V3-V31 terminations.

Withstands 12 in./lbs. of torque with no distortion.

**NONE** NO BUSHING CHOICE REQUIRED

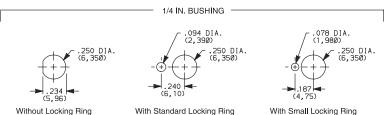
7.6mm THREADED, KEYWAY



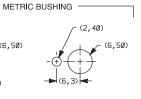
Withstands 12 in./lbs. of torque with no distortion.

NOTE: When selecting bushing option, plunger selection must also be made, see above. No bushing option choice required when any JXX actuator option is selected.

### PANEL MOUNTING



(0,8)(6.50)



(1.0)

Without Locking Ring

With Locking Ring

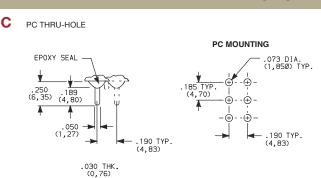
NOTE. Two mounting nuts, locking ring and lockwasher supplied standard with threaded bushings. Optional mounting nut and locking ring styles and finishes available, see section "Technical Data and





# **Alternate Action and Momentary Pushbutton Switches**





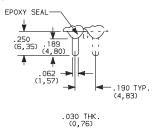
EPOXY SEAL .047 .080 .190 TYP. (4,83)

#### **SPDT and DPDT**

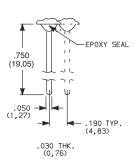
**SPDT and DPDT** 

Not available with P, S or R contact material.





W WIRE WRAP



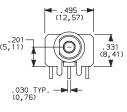
**SPDT and DPDT** 

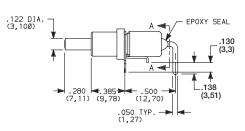
Not available with P, S or R contact material. Mating quick connector available; order part number 530100000, page A-61.

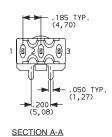
**SPDT and DPDT** 

### RIGHT ANGLE, PC THRU-HOLE









8161SH9ABE2 **SPDT** 

RIGHT ANGLE, SNAP-IN, PC THRU-HOLE





PC MOUNTING

NOTE: PC pattern must clear switch support leg.

Not available with I seal. Terminal bend radii and lead-in manufacturing option.

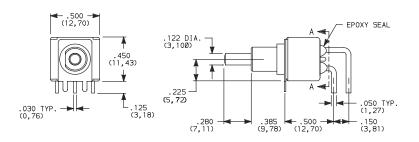


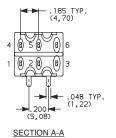


# 8060 Series **Alternate Action and Momentary Pushbutton Switches**

#### TERMINATIONS -

RIGHT ANGLE, PC THRU-HOLE

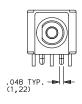


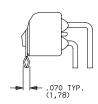




**DPDT** 

RIGHT ANGLE, SNAP-IN, PC THRU-HOLE

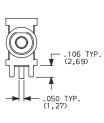


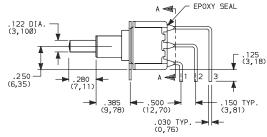


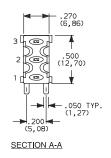
PC MOUNTING .185 TYP. (4,70) .150 (3,81) 1.200 (5,08)

Not available with I seal. Terminal bend radii and lead-in manufacturing option.

VERTICAL RIGHT ANGLE, PC THRU-HOLE, .150" PITCH



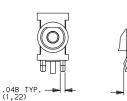


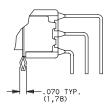




8161SH9AV2BE2 **SPDT** 

AV3 VERTICAL RIGHT ANGLE, SNAP-IN, PC THRU-HOLE, .150" PITCH

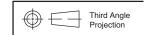




PC MOUNTING  $\oplus$ ⊕-

Not available with I seal. Terminal bend radii and lead-in manufacturing option.

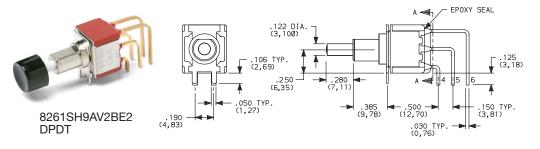


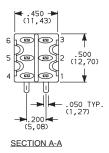


# **Alternate Action and Momentary Pushbutton Switches**

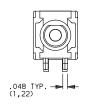
#### TERMINATIONS ----

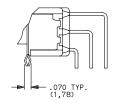
VERTICAL RIGHT ANGLE, PC THRU-HOLE, .150" PITCH

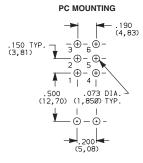




VERTICAL RIGHT ANGLE, SNAP-IN, PC THRU-HOLE,

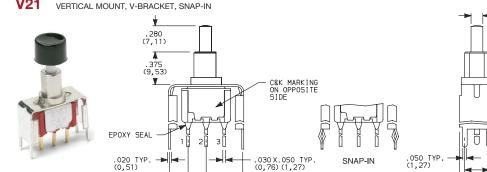




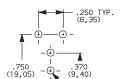


Not available with I seal. Terminal bend radii and lead-in manufacturing option.

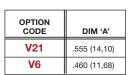
VERTICAL MOUNT, V-BRACKET



- .750 -(19,05)



PC MOUNTING



.073 DIA. (1,850) TYP.

Not available with I seal.

8161SH9 BE2

**SPDT** 

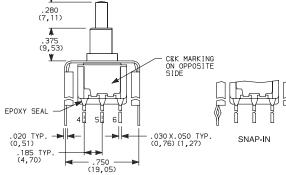
**V6** VERTICAL MOUNT, V-BRACKET

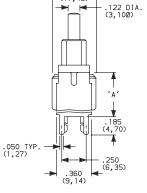
VERTICAL MOUNT, V-BRACKET, SNAP-IN



Not available with I seal.



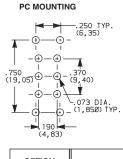




.360 (9,14)

←.450 → (11.43)

.185 (4,70)



OPTION CODE	DIM 'A'		
V21	.555 (14,10)		
<b>V</b> 6	.460 (11,68)		

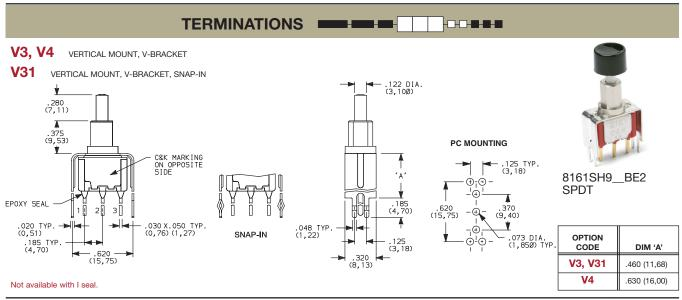
Third Angle Projection

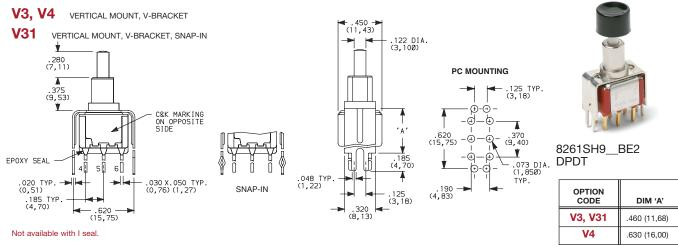
Dimensions are shown: Inches (mm) Specifications and dimensions subject to change



**DPDT** 

# 8060 Series Alternate Action and Momentary Pushbutton Switches



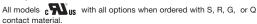


# 

OPTION CODE	CONTACT MATERIAL	TERMINAL PLATING	RATINGS			
В	GOLD <sup>1</sup>	GOLD <sup>1</sup>	LOWLEVEL (DDV OLDOLUT	0.4 VA MAX. @ 20 V AC OR DC MAX.		
Р		MATTE-TIN <sup>6</sup>	LOW LEVEL/DRY CIRCUIT			
Q	SILVER 4,5	SILVER 5		6 AMPS @ 120 V AC OR 28 V DC; 3 AMPS @ 250 V AC.		
s	SILVER 4,0	MATTE-TIN <sup>6</sup>	POWER			
G	GOLD OVER GOLD <sup>3</sup>		0.4 VA MAX @ 20 V AC OR DC MAX. OR			
R	SILVER <sup>2,3</sup>	MATTE-TIN <sup>6</sup>	LOW LEVEL/DRY CIRCUIT OR POWER	6 AMPS @ 120 V AC OR 28 V DC; 3 AMPS @ 250 V AC.		

- \* Note: See Technical Data section of this catalog for RoHS compliant and compatible definitions and specifications.
- <sup>1</sup> CONTACTS & TERMINALS: Copper alloy, with gold plate over nickel plate.
- $^{2}$  END CONTACTS: Coin silver, with gold plate over nickel plate.
- <sup>3</sup> CENTER CONTACTS & ALL TERMINALS: Copper alloy, with gold plate over nickel plate.
- <sup>4</sup> END CONTACTS: Coin silver, silver plated.
- <sup>5</sup> CENTER CONTACT & ALL TERMINALS: Copper alloy, silver plated.
- <sup>6</sup> TERMINALS: Copper alloy, with matte-tin over nickel plate.

**NOTE:** Any models supplied with P, S, R,Q, B or G contact material are RoHS compliant.



- B contact material standard with all terminations except C, Z & Z3. Q contact material standard with C, Z & Z3 terminations.
- P, S & R contact materials not available with Z & Z3 terminations.



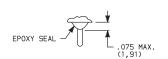


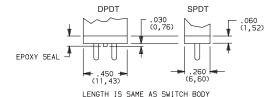
# **Alternate Action and Momentary Pushbutton Switches**

### SEAL IIII III III III III

**EPOXY SEAL** 

EPOXY POTTED BASE





NOTE: Available with C, W, Z, Z3 terminations only.

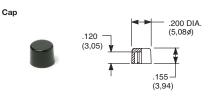
### **AVAILABLE HARDWARE**

.375 DIA.

.120

(3.05)

(9,53%)

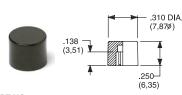




PART NO.

Finish: Gloss





### PART NO.

708901000 WHITE 708902000 BLACK 708903000 RED 708904000 ORANGE 708905000 YELL OW 708909000 GRAY

752701000 WHITE 752702000 BLACK 752703000 RFD 752704000 ORANGE 752705000

YELLOW 752709000 GRAY Material: Nylon

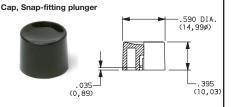
PART NO.

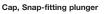
801801000 WHITE 801802000 BLACK 801803000 RFD 801804000 ORANGE 801805000 YELLOW 801809000 GRAY

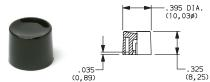
Material: Nylon Finish: Gloss

Finish: Gloss

Material: Nylon

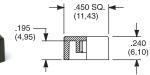








Cap, J80, J81 & J82 options only



#### PART NO.

452D01000 WHITE 452D02000 BLACK 452D03000 RED 452D04000 ORANGE 452D05000 YELLOW

452D09000 GRAY

Material: Nvlon Finish: Gloss

### PART NO.

894101000 WHITE 894102000 BLACK 894103000 894104000 ORANGE 894105000 YELLOW 894109000 GRAY

Material: Nylon Finish: Gloss

# PART NO.

484601000 WHITE 484602000 BLACK 484603000 484604000 ORANGE 484605000 YELLOW 484609000

GRAY

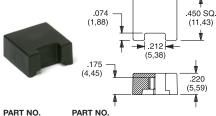
Material: Nvlon Finish: Gloss

### PART NO.

798201000 WHITE 798202263 **BLACK** 798203000 798204000 ORANGE 798205000 YELLOW 798209000 GRAY

Material: Nylon Finish: Matte

#### Cap, J86 & J96 options only



# Frame



### Frame



459709000

Finish: Gloss

Material: Nylon

476802000

Material: Nylon Finish: Matte

476801000 WHITE BLACK 476803000 RED 476804000 ORANGE 476805000 YELLOW 476809000 GRAY

PART NO. 615602263 BLACK

Material: Nylon Finish: Matte

PART NO. 613302263 BLACK

> Material: Nylon Finish: Matte

NOTE: Additional nuts, locking rings and lockwashers available separately, see section 'Technical Data and Additional Hardware"

Other cap & frame colors available, consult Customer Service Center.





# 8060 Series Alternate Action and Momentary Pushbutton Switches

### **AVAILABLE HARDWARE**

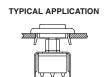
Fits Z3 Termination female connector

### PART NO. 530100000

Available in loose pieces.



Frames snap into panel opening and are independent from switch mounting. Accurate positioning of the PC mounted switch relative to the panel opening is necessary to provide proper clearance between actuator and frame. Available in two basic styles and four panel thicknesses .047-.125 in. Material: Nylon. Finish: Matte.






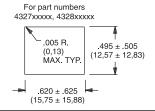
.090" (2,29) PANEL THK. .125" (3,18) PANEL THK.

PART NO. PART NO.

432702263 432802263 BLACK

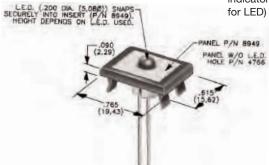
## PANEL MOUNTING





Panel Inserts

Above frames (part nos. 432XXXXXX) are also available with insert which accepts LED for indicator light assembly. Order insert separately from frame. Blank insert panel (without hole for LED) also available. **LED not included.** 



PANEL INSERT WITH HOLE FOR LED BLANK PANEL INSERT WITHOUT HOLE FOR LED

PART NO.

PART NO.

894902000

476602000 BLACK

Special colors, custom markings available, consult Customer Service Center.

#### **LED INFORMATION**

SWITCHES WITH LED SUPPLIED: J86 OPTION:

Rectangular LEDs are supplied on 8060 Series pushbutton switches with J86 option. These LEDs are factory installed and are not replaceable. The following specifications apply:

			TYP.	TYP.	MAX RATINGS AT 25°C AMBIENT TEMPERATURE		
OPTION CODE	COLOR	TYP. INTENSITY	FORWARD VOLTAGE	FORWARD CURRENT	FORWARD VOLTAGE	CONTINUOUS FORWARD CURRENT	POWER DISSIPATION
6	Green	1.0 mcd		20 mA		50 mA	125 mW
3	Red*	0.5 mcd	2.1 V	10 mA	2.5 V	30 mA	75 mW
5	Yellow	4.0 mcd		20 mA		50 mA	125 mW

**Process Information:** Soldering to LED leads must be completed within 5 seconds at 500°F (260°C) maximum.

Suggested LED for J82 & J84 options. Dimensions for reference only.

Caution: Circuit elements must limit forward current of LED to 50mA max. continuous.

\* Extra-bright red LED available (typ. intensity 4.5 mcd), consult Customer Service Center.

LEDs are not supplied with J82 & J84 options. LED snaps into switch frame surrounding actuator and is wired externally.

