3M United States

3M Worldwide : United States : Electronics Manufacturing

- Solutions for Electronic Specialty Markets (ESM)
 - Product Catalog for Electronic Specialty Markets
 - 3M[™] Electronic
 Specialty Markets New
 Product Releases
 - 3M[™] Abrasives
 - 3M[™] Adhesives,
 - Cleaners & Compounds • 3M™ Breadboards &
 - Test Clips
 - 3M[™] Cable & Assemblies
 - 3M[™] Copper
 Interconnects
 - 3M[™] Fiber Optics
 - 3M[™] Fire Protection
 - 3M[™] Heat Shrink
 - 3M[™] Identification Systems
 - 3M[™] Occupational Health & Safety Products
 - 3M[™] Protective Bumpers
 - 3M[™] Reclosable Fasteners
 - 3M[™] Splicing, Terminating & Ducting
 - 3M[™] Static Control
 - 3M™ Tapes
 - 3M[™] Terminals, Kits & Tools
 - 3M[™] Vacuums & Accessories
 - 3M[™] Warehousing & Packaging Supplies
 - 3M[™] Wire Connectors

other Tools

- What's New
- Sales Contacts
- U.S. Distributors

Product Catalog for Electronic Specialty Markets > <u>3M™</u> Terminals, Kits & Tools > <u>Electrical Wire Connectors</u> > <u>Scotchlok™ IDC Connectors for Electrical Applications</u> >

Printer-friendly format 3M[™] Scotchlok[™] Electrical IDC 905-BOX, Double Run or Tap, Low Voltage (Automotive) Applications



22 to 18 (0,5-1,0) AWG Tap, 18 to 14 (0,75-1,5) AWG Run, Red, 50 per box, 500 per case

[click to enlarge]

GTIN(UPC/EAN) : 0 00 54007 06128 1 3M Id : 80-6011-1960-7

Additional Information

Use to electrically connect two wires in a tap, in-line, pigtail, or double run installation, and insulate the connection. For low voltage (automotive) applications. Maximum insulation O.D.diameter of 0.110 inches (2,79 mm) Tap, 0.145 inches (3,68 mm) Run applications and a operating temperature of 194°F (90°C). The suggested application tool for this connector is the E-9BM Crimping

Full Text . . .

Learn More . . .

Packaging Data

Ordering Information for Scotchlok[™] 905 Insulation Displaceme - Product Selection Guide (HTML 1.5 K)

Parallel Connection Type - Illustration/Line Art (TIFF 15.2 K)

Scotchlok 905 Connector - Data Sheet (PDF 73.4 K)

<u>Tap Schematic Connection Type - Illustration/Line Art</u> (<u>TIFF 15.4 K</u>)

Please Note:

Adobe® Acrobat® Reader is required to view PDF documents.



Characteristics	
Boxes per Case	10
China RoHS - Below MCV	Yes
Color	Red
EU RoHS Compliant	Yes
Maximum Recommended Voltage Rating	32 Volt

Units per Box	50
Wire Range Capabilities	22 to 14

BN ScotchlokTM 905 Self-Stripping Electrical Connectors

Data Sheet

Application

Use Part No. 905 to electrically connect two wires in a tap, inline, pigtail, or double run installation and insulate the connection. The 905 contains a deformable wire stop, inner channel.

Wire Range

18-14 AWG (.75-1.5 mm²) (outside channel) 22-18 AWG (.5-.75 mm²) (inside channel) solid or stranded copper conductors. For use with common thermoplastic insulated wires such as: T, TF, TFF, TFN, TFFN, AWM, TEW, SAE-GPT with a maximum insulation diameter (outside of .145 inches (3.5 mm), (inside) .110 inches (2.8 mm). Maximum recommended current for general purpose applications: 22 AWG - 3 AMPS, 20 AWG - 4 AMPS, 18 AWG - 7 AMPS, 16 AWG - 10 AMPS, 14 AWG - 15 AMPS.

Construction

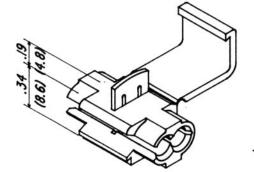
U-contact - Tin plated brass, .03 in. (.8 mm) thick Insulator - Polypropylene Color - red

Weight

.0032 lb. (1.45 gm)

Recommended Installation Tools

Mechanics (slip joint) Pliers 9" Lineman's Pliers 3M[™] Crimping Tool No. E-9BM



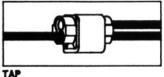
Installation Instructions

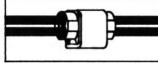
Turn power off before installing or removing terminal. All electrical work should be done according to appropriate electrical codes.

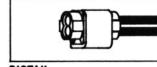
- 1. Place unstripped run wire inside appropriate channels.
- 2. On tap, inline, and pigtail applications ends of wires should always be placed midway between connector element and end of connector for proper installation.
- 3. Hold tool perpendicular to the wires and make the connection by driving the u-contact down flush with the top of the plastic insulator body.
- 4. Close hinged top cover until latched.

Typical Installations:





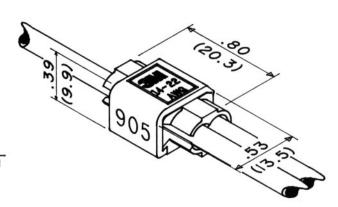




DOUBLE RUN

INLINE

nch mm PIQTAIL



Engineering Specification

Self-Stripping Electrical Connector (as manufactured by 3M, part No. 905) capable of connecting two solid or stranded copper wires, in the range of No. 22 thru No. 18 AWG (inside channel) and No. 18 thru No. 14 AWG (outside channel) in a tap, inline, double run, or pigtail application. Connector shall be voltage rated 32 volts maximum, and temperature rated 90°C maximum.

'3M' and 'Scotchlok' are trademarks of 3M Company.

IMPORTANT NOTICE

Before using this product, you must evaluate it and determine if it is suitable for your intended application. You assume all risks and liability associated with such use.

Warranty; Limited Remedy; Limited Liability. This product will be free from defects in material and manufacture as of the date of purchase. 3M MAKES NO OTHER WARRANTIES INCLUDING, BUT NOT LIMITED TO, ANY IMPLIED WARRANTY OF MERCHANTABILITY OR FITNESS FOR A PARTICULAR PURPOSE. If this product is defective within the warranty period stated above, your exclusive remedy shall be, at 3M's option, to replace or repair the 3M product or refund the purchase price of the 3M product. Except where prohibited by law, 3M will not be liable for any loss or damage arising from this 3M product, whether direct, indirect, special, incidental or consequential regardless of the legal theory asserted.

ЗМ

Electrical Products Division

6801 River Place Blvd. Austin, TX 78726-9000 www.3M.com/elpd