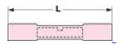


3M Worldwide : United States : CHIM Partner Support

Product Catalog for CHIM Partner Support > Electrical Products > Electrical - Heat Shrink Terminals >

# **Printer-friendly format 3M™ Scotchlok™ Seamless Butt Heat Shrink Connector MH18BCX, 22-18 AWG**



This connector has a wire range of 22-18 AWG and a case quantity of 100.

#### [click to enlarge]

GTIN(UPC/EAN): 0 00 54007 06342 1

3M Id: 80-6105-3025-7

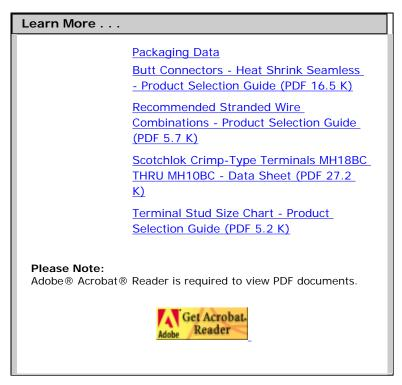
### Additional Information

This butt connector uses chamfered barrel ends to provide fast easy wire insertion from both ends and a built in wire stop for correct positioning. It must be crimped at ends.

### CHIM Partner Support

 Product Catalog for CHIM Partner Support

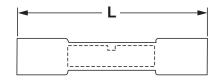
- 3M™ Insect Repellents
- Adhesives
- Animal Care Products
- Audio/Video
  Accessories
- Automotive Products
- Bulk Abrasive Products
- Command™ Products
- Commercial Cleaning Products
- Consumer Health Care Products
- Drywall Abrasives
- Electrical Products
- Energy Saving Products
- Ergonomic Products
- Filtrete® Air Filters
- Finesse-it<sup>™</sup> Products
- Fire Protection Products
- Floor Surfacing Abrasives
- Hand & Power Sanding Abrasives & Sanding Sponges
- Home Care Products
- Laminating Products
- Lint Removal Products
- Marine Products
- Masking Systems Products
- Miscellaneous Products
- Office Air Filters & Computer Filters & Access
- Post-it®, Highland & 3M™ Notes
- Safety Products
- Sanding Screens
- Scotch™ Reclosable Fasteners
- Tapes



# **3M**

# Scotchlok<sup>™</sup> Terminals

MH18BC, MH14BC, MH10BC Butt Connector, Heat Shrink, Seamless



## **Data Sheet**

Product Number	Wire Range (AWG)	L (in.)	Thickness	Barrel Length	Barrel I.D. (in.)
MH18BC	22-18	1.2	0.031	0.28	0.062
MH14BC	16-14	1.3	0.031	0.30	0.095
MH10BC	12-10	1.5	0.031	0.38	0.142



UNDERWRITERS LABORATORIES STANDARD NO. UL 486C 3M FILE NO. E23438



CANADIAN STANDARDS ASSOCIATION STANDARD NO. 22.2 NO. 0, 65 3M FILE NO. LR22190

### **Installation Information**

### **AWARNING**

Turn power off before installing or removing terminal. All electrical work should be done according to appropriate electrical codes.

UL Listed and CSA Certified for use on stranded copper (AWG) wire only.

Strip away the end 3/8 inch of wire insulation.

Make the crimp in the proper station of a recommended 3M<sup>TM</sup> crimp tool: TH-440, TH-450 (scissor style) hand tools.



Shrink tubing using a heat gun. Heat until tubing is completely shrunk and adhesive protrudes slightly from the tubing.

## **Specifications**

Wire Size: Barrel Seam:

Maximum Operating Temp: Maximum Voltage Rating:

Maximum Current: Insulator Material:

Terminal Material: Terminal Plating: See Table Above Seamless 221°F (105°C) 600 V Building Wire 1000 V Signs or Fixtures (Luminaires) Same as Wire Polyolefin with adhesive,

TMW ETP Copper Tin

## **Engineering Specification**

Crimp-type terminals shall, electrically and mechanically, connect permanently to the pre-stripped end of two stranded copper wires.

The connector line shall offer barrel variations in wire (AWG) size (22-18, 16-14, 12-10) and construction (non-insulated brazed seam, vinyl insulated butted seam, nylon insulated seamless, etc.). The connector line shall have regulatory agency coverage (UL Listing, CSA Certification). The connectors shall be marked with the wire range and manufacturer's symbol ( $\uparrow$ ).

The polyolefin insulated, seamless butt connector shall be tin-plated, annealed copper, having a double-length, round seamless barrel with a center stop covered by a preapplied heat shrink tubing, color coded and sized for a specified (AWG) wire range (22-18, 16-14, 12-10).

Insulated connectors shall be UL Listed and CSA Certified for 600 volts maximum, building wire: 1000 volts maximum, signs and lighting fixtures (luminaires) and temperature rated 221°F (105°C) maximum.

3M and Scotchlok are trademarks of 3M.



is a trademark of Underwriters Laboratories.



is a trademark of Canadian Standards Association.

### **IMPORTANT NOTICE**

Before using this product, you must evaluate it and determine if it is suitable for your intended application. You assume all risks and liability associated with such use.

Warranty; Limited Remedy; Limited Liability. This product will be free from defects in material and manufacture as of the date of purchase. 3M MAKES NO OTHER WARRANTIES INCLUDING, BUT NOT LIMITED TO, ANY IMPLIED WARRANTY OF MERCHANTABILITY OR FITNESS FOR A PARTICULAR PURPOSE. If this product is defective within the warranty period stated above, your exclusive remedy shall be, at 3M's option, to replace or repair the 3M product or refund the purchase price of the 3M product. Except where prohibited by law, 3M will not be liable for any loss or damage arising from this 3M product, whether direct, indirect, special, incidental or consequential regardless of the legal theory asserted.



**Electrical Products Division** 

6801 River Place Blvd. Austin, TX 78726-9000 http://www.3M.com/elpd