

Series 9276



The new 9276 series connector provides a quick and reliable wire-toboard termination in a sleek 2.5mm pitch SMT package for a broad range of industrial and commercial markets. With almost every product on the market today having to deal with a small number of discrete wires to connect components to a board, the 9276 series connectors meets this challenge by simply stripping the wire and inserting them into the connector. This makes the connector very termination friendly within the factory as well as in the field by electrical installers. Developed for harsh industrial and Solid State Lighting (SSL) applications, the connector was designed with a high spring force Beryllium Copper upper spring contact to accept a wide range (18-24 AWG solid or stranded) of wire to meet multiple applications with a single connector. By incorporating a dualcontact design we were able to maximize current rating (6 Amps) and minimize PCB space. For example, the 4p connector has a footprint of 90 sq-mm while competing products are 160 sq-mm. The dual-contact design also provides two solder points for each wire eliminating the need for external anchor tabs. AVX provides a small insertion / extraction tool which will allow the wires to easily be replaced up to 5 times.

APPLICATIONS

- Connecting discrete wire components directly to the PCB
- Bringing power and signals onto a PCB
- Daisy chaining PCB's together to create a continuous string of boards
- Application notes; refer to 201-01-127

006

800

6

8

Page 6

Page 7

FEATURES AND BENEFITS

- Simple strip, insert and removal design
- SMT RoHS termination to the PCB with minimal footprint
- Accepts 18-24AWG Solid and Stranded wires
- Expanded size offering to maximize application potential; 1, 2, 3, 4, 6 & 8 positions
- High spring force top contact provides a lance type retention to capture and retain the wire
- · Available in standard white and optional black color

ELECTRICAL

- Current Rating: 6 Amps / Contact
- Voltage Rating: 250v AC

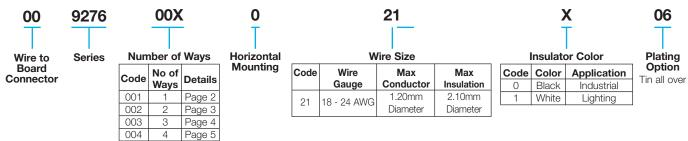
ENVIRONMENTAL

• Operating Temperature: -40°C to +125°C

MECHANICAL

- Insulator Material: Glass-Filled Nylon 46; UL94V0
- Contact Material: Beryllium Copper / Phosphor Bronze
- Plating: Tin over Nickel
- Replacibility: 5 Cycles

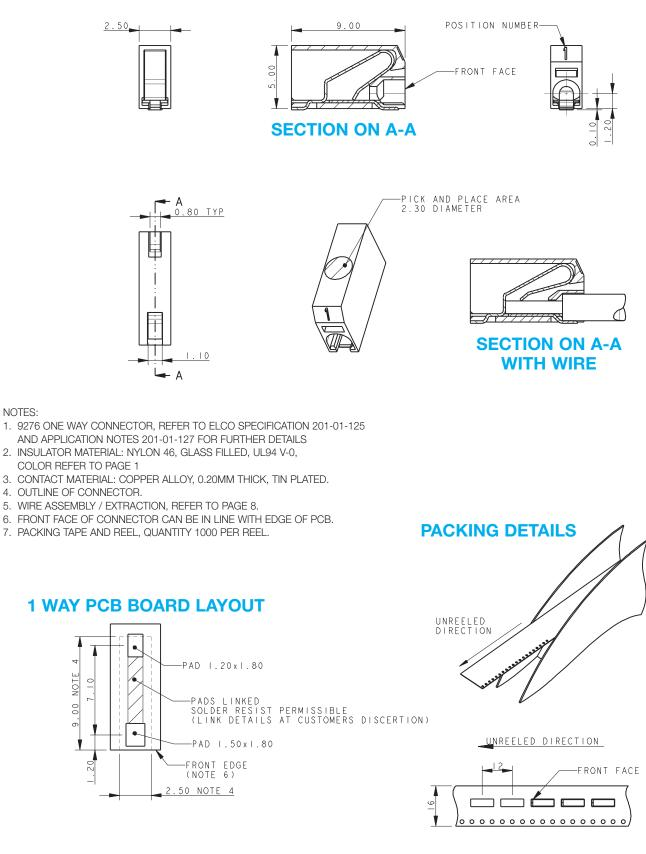
HOW TO ORDER





Series 9276

1 WAY WIRE TO BOARD CONNECTOR



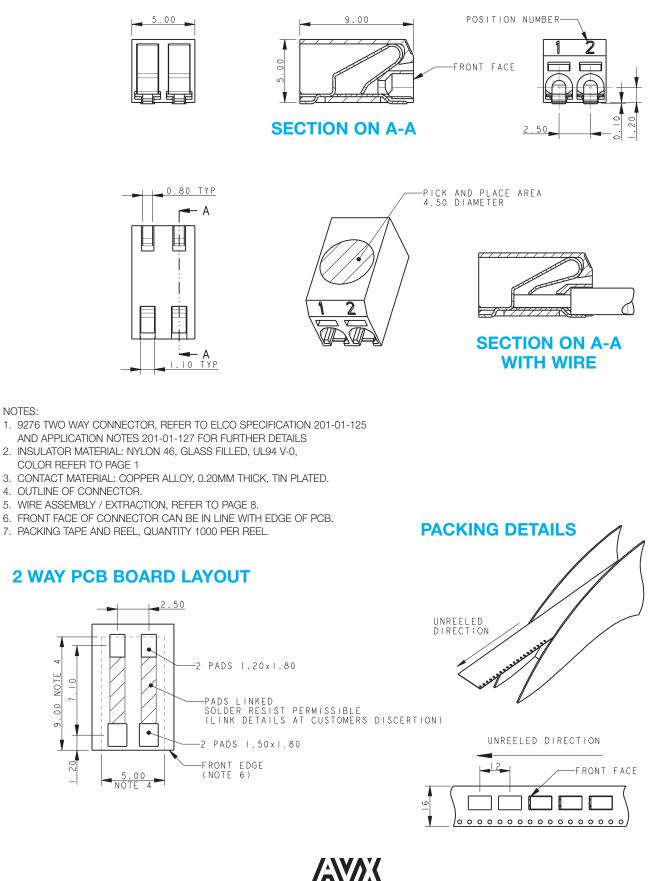
NOTES:



Series 9276

NOTES:

2 WAY WIRE TO BOARD CONNECTOR

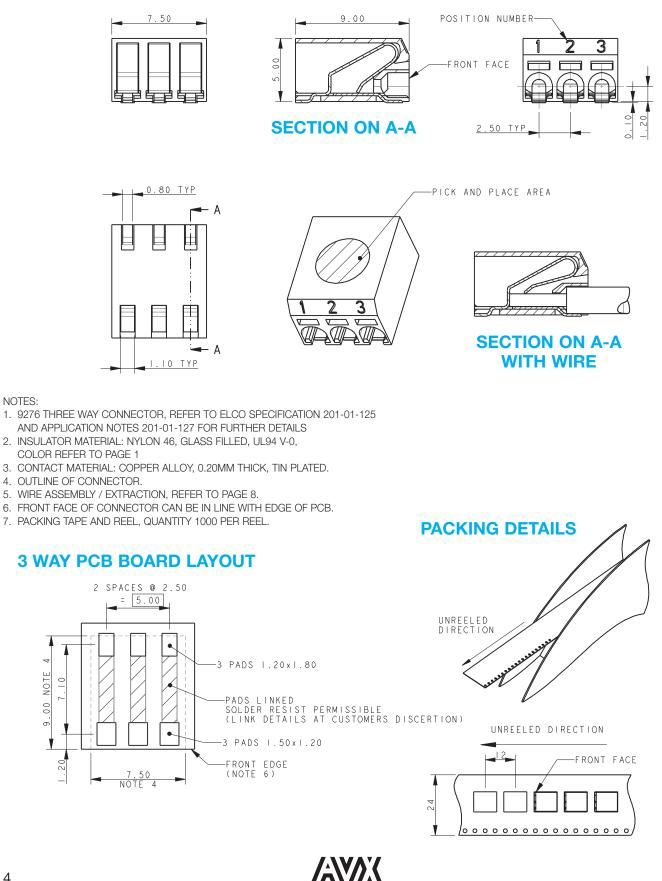


3



Series 9276

3 WAY WIRE TO BOARD CONNECTOR

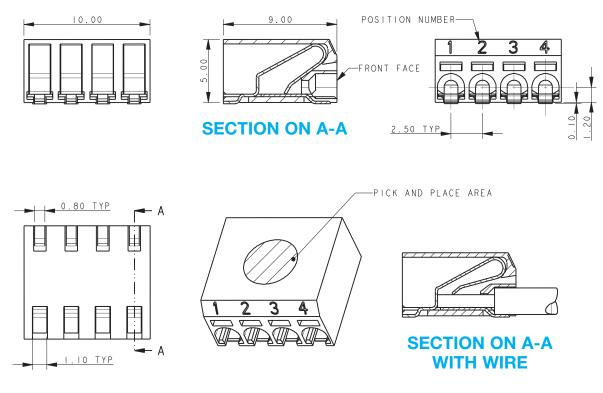


NOTES



Series 9276

4 WAY WIRE TO BOARD CONNECTOR

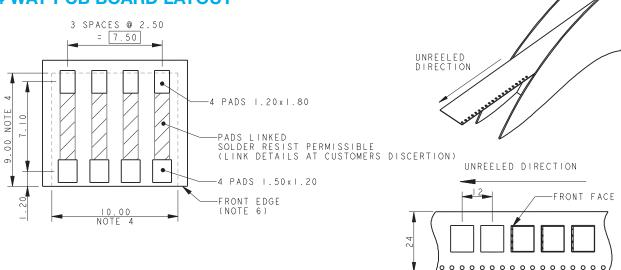


PACKING DETAILS

NOTES

- 1. 9276 FOUR WAY CONNECTOR. REFER TO ELCO SPECIFICATION 201-01-125 AND APPLICATION NOTES 201-01-127 FOR FURTHER DETAILS
- 2. INSULATOR MATERIAL: NYLON 46, GLASS FILLED, UL94 V-0, COLOR REFER TO PAGE 1
- 3. CONTACT MATERIAL: COPPER ALLOY, 0.20MM THICK, TIN PLATED.
- 4. OUTLINE OF CONNECTOR.
- 5. WIRE ASSEMBLY / EXTRACTION, REFER TO PAGE 8.
- 6. FRONT FACE OF CONNECTOR CAN BE IN LINE WITH EDGE OF PCB.
- 7. PACKING TAPE AND REEL, QUANTITY 1000 PER REEL.

4 WAY PCB BOARD LAYOUT

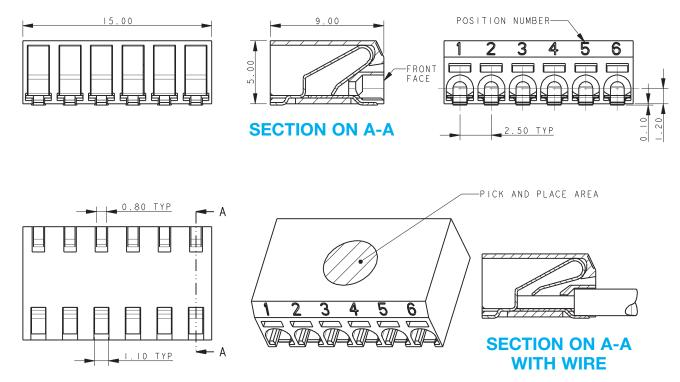


/AV/X



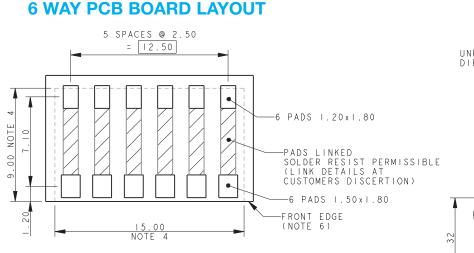
Series 9276

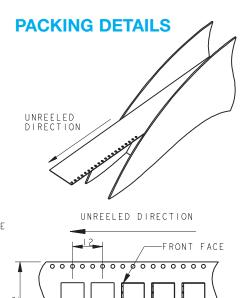
6 WAY WIRE TO BOARD CONNECTOR



NOTES:

- 1. 9276 SIX WAY CONNECTOR, REFER TO ELCO SPECIFICATION 201-01-125 AND APPLICATION NOTES 201-01-127 FOR FURTHER DETAILS
- 2. INSULATOR MATERIAL: NYLON 46, GLASS FILLED, UL94 V-0, COLOR REFER TO PAGE 1
- 3. CONTACT MATERIAL: COPPER ALLOY, 0.20MM THICK, TIN PLATED.
- 4. OUTLINE OF CONNECTOR.
- 5. WIRE ASSEMBLY / EXTRACTION, REFER TO PAGE 8.
- 6. FRONT FACE OF CONNECTOR CAN BE IN LINE WITH EDGE OF PCB.
- 7. PACKING TAPE AND REEL, QUANTITY 1000 PER REEL.



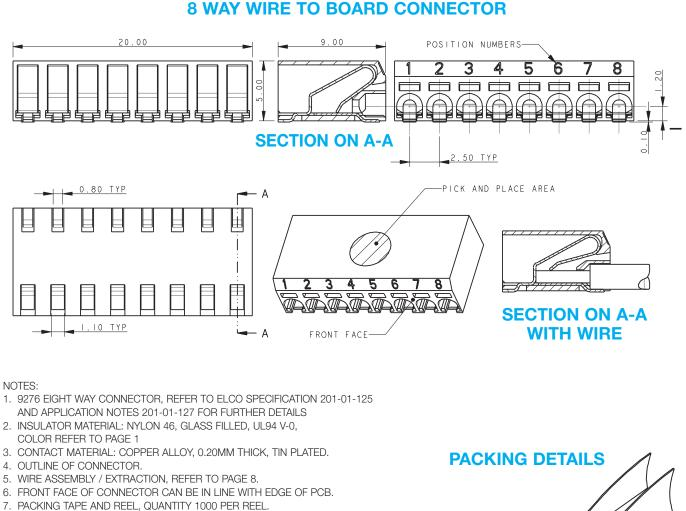


/AV/X

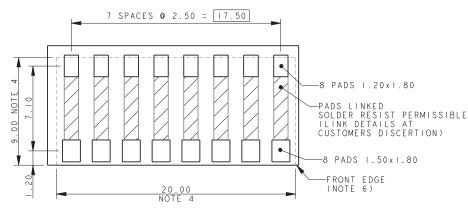
V



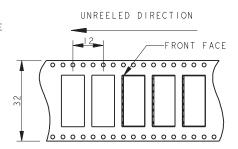
Series 9276



8 WAY PCB BOARD LAYOUT



UNREELED DIRECTION





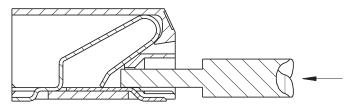
Series 9276

WIRE ASSEMBLY

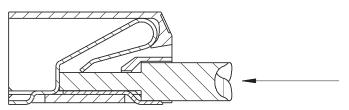
FOR FURTHER DETAILS REFER TO APPLICATION NOTES 201-01-127



TRIM INSULATION. DO NOT CRUSH CENTER OF WIRE. STRANDED WIRES TWISTED TOGETHER BEFORE INSETION. CHECK ALL STANDS OF WIRE ARE CORRECTLY ALIGNED ATER THE INSULATION IS REMOVED.

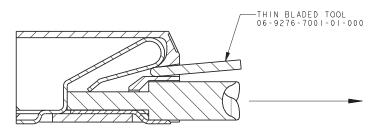


PUSH WIRE INTO HOLE IN FRONT OF CONNECTOR DO NOT BEND CONNECTOR



CONTINUED TO PUSH WIRE UNTIL STOP IS REACHED.

WIRE EXTRACTION



PUSH BLADE (NOT SHARP) INTO SLOT ABOVE WIRE. WHEN WIRE IS FREE, PULL TO EXTRACT.

NOTICE: Specifications are subject to change without notice. Contact your nearest AVX Sales Office for the latest specifications. All statements, information and data given herein are believed to be accurate and reliable, but are presented without guarantee, warranty, or responsibility of any kind, expressed or implied. Statements or suggestions concerning possible use of our products are made without representation or warranty that any such use is free of patent infringement and are not recommendations to infringe any patent. The user should not assume that all safety measures are indicated or that other measures may not be required. Specifications are typical and may not apply to all applications.

AMERICAS

AVX Myrtle Beach, SC Tel: 843-448-9411

AVX Northwest, WA Tel: 360-699-8746

AVX Midwest, IN Tel: 317-861-9184

AVX Mid/Pacific, CA Tel: 408-988-4900

AVX Northeast, MA Tel: 617-479-0345

AVX Southwest, CA Tel: 949-859-9509

AVX Canada Tel: 905-238-3151

AVX South America Tel: +55-11-4688-1960

EUROPE

AVX Limited, England Tel: +44-1252-770000

AVX S.A.S., France Tel: +33-1-69-18-46-00

AVX GmbH, Germany Tel: +49-8131-9004-0 AVX SRL. Italy

Tel: +39-02-614-571 AVX Czech Republic

Tel: +420-57-57-57-521

AVX/ELCO UK Tel: +44-1638-675000 ELCO Europe GmbH Tel: +49-2741-299-0

AVX S.A., Spain Tel: +34-91-63-97-197

© AVX Corporation

AVX Benelux Tel: +31-187-489-337

ASIA-PACIFIC

AVX/Kyocera (S) Pte Ltd., Singapore Tel: +65-6286-7555

AVX/Kvocera, Asia, Ltd., Hona Kona Tel: +852-2363-3303

AVX/Kvocera Yuhan Hoesa. South Korea Tel: +82-2785-6504

Tel: +60-4228-1190 AVX/Kyocera International Trading Co. Ltd., Shanghai Tel: +86-21-3255 1933

AVX/Kyocera HK Ltd.,

Taiwan

Tel: +886-2-2656-0258

AVX/Kyocera (M) Sdn Bhd,

Malaysia

AVX/Kyocera Asia Ltd., Shenzen Tel: +86-755-3336-0615



AVX/Kyocera International Trading Co. Ltd., Beijing Tel: +86-10-6588-3528 AVX/Kyocera India

Liaison Office Tel: +91-80-6450-0715

ASIA-KED

(KYOCERA Electronic Devices) KED Hong Kong Ltd. Tel: +852-2305-1080/1223 KED Hong Kong Ltd. Shenzen Tel: +86-755-3398-9600

KED Company Ltd. Shanghai Tel: +86-21-3255-1833

KED Hong Kong Ltd. Beijing Tel: +86-10-5869-4655

> KED Taiwan Ltd. Tel: +886-2-2950-0268

KED Korea Yuhan Hoesa South Korea

Tel: +82-2-783-3604/6126 KED (S) Pte Ltd.

Singapore Tel: +65-6509-0328

Kvocera Corporation Japan Tel: +81-75-604-3449

http://www.avx.com