



Crimp Terminals, Disconnects, and Splices

Thomas & Betts is pleased to introduce Spec-Kon[®] crimp terminals, disconnects, and splices. Ideal for OEM applications, the Spec-Kon[®] line can be used anywhere a high number of terminations are required every day, such as the wiring harness, panelboard, telecommunications, and automotive industries.

The Spec-Kon[®] terminal offering includes:

- A broad selection of bulk-packaged loose piece terminals in non-insulated and insulated varieties, including male and female disconnects, rings, forks, pins, blades, butt splices, wire joints and bullet connectors.
- Terminals on mylar tape for automated applications, including the new KT-2500 power tool for frequent, repeated crimps.
- The ERG-2500 ergonomic hand tool, which crimps all sizes of insulated barrel-style Spec-Kon° wire termination products.

Catalog Numbering System

	Example: KV18-6R-M										
	К	V	18	6	R	М					
Μ	Product	Terminal and Insulation	Wire Size Range	Feature Size	Terminal Type	Box Quantity					
Spec-Kon°	Thomas & Betts Spec-Kon [®] Terminals	(Blank) Bare Non-Insulated (V) Vinyl Funnel Entry (N) Nylon Funnel Entry (VF) Vinyl Fully Insulated (NF) Nylon Fully Insulated	(18) 22-16 AWG (14) 16-14 AWG (10) 12-10 AWG (8) 8 AWG (6) 6 AWG (4) 4 AWG (2) 2 AWG	Bolt Hole: Ring and Fork Terminals Tab Width: (250 Series) Disconnects Pin Length: Pin Terminals Blade Length: Blade Terminals Diameter: Bullets	 (R) Ring (MS) Multiple Stud Ring (F) Fork (LF) Locking Fork (FF) Flanged Fork (PT) Pin Terminal (BL) Blade Terminal (MD) Male Disconnect (FD) Female Disconnect (FD) Female Flag Disconnect (PD) Piggy Back Disconnect (FB) Female Bullet (MB) Male Bullet (BS) Butt Splice (QS) Quick Splice (WJ) Wire Joint (Closed End) (BFD) Barrel Flag Disconnect 	(C) = 100 (CC) = 200 (W) = 250 (D) = 500 (M) = 1,000 (T) = Mylar Tape*					







Features and Benefits of Spec-Kon° Terminals

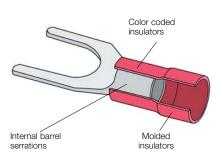
- Internal barrel serrations—During crimping, the wire will cold flow into serrations, giving lower resistance connections and improving tensile strength.
- *Size marking*—Wire range is stamped on the tongue (metric and English) for easy access to the terminal size without drawings/packaging.
- *Electro tin plating*—Provides excellent corrosion resistance, superior finish for better-looking installation.
- *Ergonomic hand tool*—Ergonomically designed ERG-2500 completes a UL listed crimp while requiring substantially lower handle forces.
- One tool for all insulated products—Thomas & Betts offers a single tool that crimps the entire range of standard insulated terminals, disconnects, and butt splices. Many competitors require 2 to 4 tools to cover the same range.
- *Color coding*—Insulators are color coded for specific wire size (red=22-16AWG, blue=16-14AWG, yellow=12-10AWG). Red=8AWG, blue=6AWG.

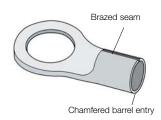
Electro tin plating Sleeved barrel

Metal insulation

sleeve







Nylon Insulated Terminals

- Sleeved barrel—Ensures barrel does not separate during crimping.
- *Molded insulators*—Molded insulators ensure consistent shape and quality, shaped entry speeds installation and reduces wire hang up.
- *Metal insulation sleeve*—Sleeve crimps wire insulation, providing high-vibration resistance and conductor strain relief.
- *Nylon material*—Ideal for harsh environments. Provides excellent chemical, impact and abrasion resistance.
- Ratings-UL Listed, cULus Listed, CSA, 600 V at 105°C.

Vinyl Insulated Terminals

- Brazed seam—Ensures barrel does not separate during crimping.
- *Molded funnel entry insulators*—Funnel entry speeds installation and reduces wire hang up. Molded insulators ensure consistent shape and quality every time.
- *Insulation crimp*—The insulator mouth is flared to speed installation and accommodate thicker insulated wires. Also, provides insulation support strain relief in high-vibration applications.
- Vinyl material—Economical, moisture resistant and flame retardant (UL94V-0)
- Ratings-UL Listed, cULus Listed, CSA, 600 V at 105°C.

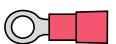
Non-Insulated Terminals

- Brazed seam—Ensures barrel does not separate during crimping.
- *Chamfered barrel entry*—Smoothing the barrel entry edge facilitates wire insertion.
- Ratings—UL Listed, cULus Listed, CSA, 2000 V.





Design Features of Spec-Kon[°] Terminals



Rings

Provides the most secure and reliable connection available

Multiple-Stud Rings

accommodates 3 stud sizes

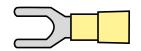
Special tongue style that

Standard insulation-style

terminals for use on DIN-

style/metric terminal blocks

with one terminal



\sum



Flan

Forks

screw

applications

Flanged Forks Turned-up toes provide secure connections in high-vibration

Fast and easy to install without


Offers the secure connection of

a ring terminal with the fast and

easy installation of a fork terminal

removing the terminal block

Locking Forks



Blades

Pins

Standard insulation-style terminals for use on DINstyle/metric terminal blocks



Performance Requirements

Description	Wire Size (AWG)										
Description	#22	#20	#18	#16	#14	#12	#10	#8	#6	#4	#2
U.L. 486A (Terminals)											
Test Current for Max. 50°C Rise (Amps)	9	12	17	18	30	35	50	70	95	125	70
Min. Tensile Strength* (Lbs.)	8	13	20	30	50	70	80	90	100	140	180

* Pull-out force of the crimped terminal.

Applicable Spec-Kon[°] products meet or exceed the following test specifications:

- UL486A (Terminals)
- CSA
- UL486C (Splices)

UL listed products are shown with the applicable logos in the product section.

UL file #E9809 (Terminals).

CSA file #LR4503

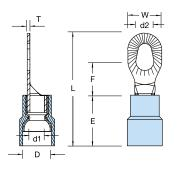








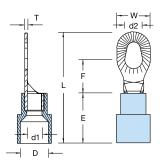
- Single terminal for 6, 8, and 10 stud sizes
- Molded Insulator
- Metal Insulation Sleeve
- Funnel Entry





Spec-Kon°

- Single terminal for 6, 8, and 10 stud sizes
- Molded Funnel Entry Insulator
- Brazed Seam



Nylon Insulated Multiple Stud Ring Terminals

Catalog	Wire	Bolt Size	Dimension ^{inch}							
Number	Range		W	F	L	E	D	d1	Т	
KN18-610MS-M	22-16 A.W.G. 0.5-1.5 mm [*]	#6 - #10	.339 8.6	.311 7.9	.996 25.3	.433 11.0	.177 4.5	.067 1.7	.030 0.75	
KN14-610MS-M	16-14 A.W.G. 1.5-2.5 mm'	#6 - #10	.339 8.6	.311 7.9	.996 25.3	.433 11.0	.205 5.2	.091 2.3	.031 0.8	
KN10-610MS-D	12-10 A.W.G. 4-6 mm'	#6 - #10	.390 9.9	.350 8.9	1.154 29.3	.512 13.0	.276 7.0	.134 3.4	.039 1.0	

Box Quantity: (D)=500; (M)=1000

For Mylar Tape replace box quantity with (T). Example: KN18-610MS-T UL File #E9809

CSA File #LR4503

See pages in back of catalog for complete tool information. Tool and Die Selection Chart on page M42.

Maximum Electrical Rating: 105°C 600 Volts Max. Terminal Material: Copper



Vinyl Insulated Multiple Stud Ring Terminals

Catalog	Wire Range	Bolt Size	Dimension inch							
Number			W	F	L	E	D	d1	Т	
KV18-610MS-M	22-16 A.W.G. 0.5-1.5 mm'	#6 - #10	.339 8.6	.311 7.9	.996 25.3	.433 11.0	.157 4.0	.067 1.7	.030 0.75	
KV14-610MS-M	16-14 A.W.G. 1.5-2.5 mm'	#6 - #10	.339 8.6	.311 7.9	.996 25.3	.433 11.0	.177 4.5	.091 2.3	.031 0.8	
KV10-610MS-D	12-10 A.W.G. 4-6 mm'	#6 - #10	.390 9.9	.350 8.9	1.154 29.3	.512 13.0	.252 6.4	.134 3.4	.039 1.0	

Box Quantity: (D)=500; (M)=1000

For Mylar Tape replace box quantity with (T). Example: KV18-610MS-T UL File #E9809

CSA File #LR4503

See pages in back of catalog for complete tool information. Tool and Die Selection Chart on page M42.

Maximum Electrical Rating: 105°C 600 Volts Max. Terminal Material: Copper

Tools used with Nylon and Vinyl Insulated Multiple Stud Ring Terminals



ERG2500



KT-2500

