



V500[®]/V700[®]/700WH Steel Raceway

One-Piece Surface Steel Raceway

deal for surface mounting small amounts of electrical wiring or communication cables. These rugged raceways offer a low profile appearance which blend with any decor. V500, V700, and 700WH come in our exclusive ScuffCoat™ finish.







5700 Series boxes with Pass & Seymour Activate inserts.

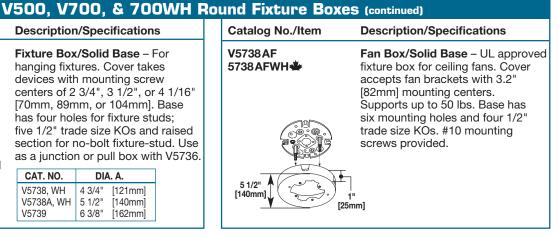
Features & Benefits

- Low-profile, unobtrusive appearance. Blends with any decor or setting. Excellent for low-voltage wiring.
- ScuffCoat finish. Tough, durable, scratch-resistant finish which can be overpainted with latex paint.
- Surface mounting. Eliminates disturbing the building structure or wall finish to make renovations easy.
- V5748-3Device Box accommodates wireless. Designed for use with Ortronics® Wi-Jack™ Wireless Access Points.
- Full line of fittings. Provides unlimited wiring solutions and interconnection between raceway systems.
- More choice of colors. 700 Series Raceway and Fittings are available in ivory and white.

- Fittings have removable covers. Allows easy access to wiring for changes and additions.
- Raceway cutters with replaceable blades. Cuts raceway cleanly, reduces labor, and installation time.
- Datacom connectivity options. Accepts industry standard and proprietary devices from a wide range of manufacturers to provide a seamless and aesthetically pleasing interface for voice, data, audio, and video applications at the point of use.
- UL5 and ADA compliant. Raceway and fittings meet UL5 specifications and can be installed in conformance with ADA requirements.

Description/Specifications Catalog No./Item V5738* Fixture Box/Solid Base - For V57378A* hanging fixtures. Cover takes V5739* devices with mounting screw 5738WH* centers of 2 3/4", 3 1/2", or 4 1/16" [70mm, 89mm, or 104mm]. Base 5738 AWH* has four holes for fixture studs; five 1/2" trade size KOs and raised section for no-bolt fixture-stud. Use as a junction or pull box with V5736.

•		
CAT. NO.	DIA	A. A.
V5738, WH V5738A, WH V5739	4 3/4" 5 1/2" 6 3/8"	[121mm] [140mm] [162mm]



NOTE: Covers have double twistouts; Lower twistout for V500, and both twistouts for V700.

🌞 Replace V with VC or WH with WHC to denote Canadian version — Agency approved for sale in Canada. 🚯

* These boxes are not designed to support ceiling fans. For fan applications, use V5738AF.

V500 & V700 Series Wire Fill Capacity Charts

V500/V70	0/V700 Series Raceway Wire Fill Capacities for Power					
WIRE SIZE THHN/THWN	inches).D. [mm]	NUMBER OF CONDUCTORS 40% FILL V500 SERIES V700 SERIES			
14 AWG	0.111	[2.8]	7	10		
12 AWG	0.130	[3.3]	5	7		
10 AWG	0.164	[4.2]	3	4		

V500/V700 Series Raceway Wire Fill Capacities for Communications											
	CABLE/WIRE SIZE	O.D. inches [mm]		V500 SERIES 20% FILL* 40% FILL**		V700 SERIES 20% FILL* 40% FILL**					
UNSHIELDED TWISTED PAIR	4-pair, 24 AWG, Cat 3 4-pair, 24 AWG, Cat 5e 4-pair, 24 AWG, Cat 6	0.190 0.210 0.250	[4.8] [5.3] [6.3]	1 1 0	2 2 1	1 1 1	3 3 2				
TELEPHONE	2-pair, 24 AWG 3-pair, 24 AWG 4-pair, 24 AWG 25-pair, 24 AWG	0.140 0.150 0.190 0.410	[3.6] [3.8] [4.8] [10.4]	2 2 1 0	4 4 2 0	3 2 1 0	6 5 3 0				
COAXIAL	RG58/U RG59/U RG62/U RG6/U	0.195 0.242 0.242 0.270	[5.0] [6.1] [6.1] [6.9]	1 0 0 0	2 1 1 1	1 1 1 0	3 2 2 1				
TWINAXIAL	100 Ohm	0.330	[8.4]	0	0	0	1				
SHIELDED TWISTED PAIR	TYPE 1 TYPE 2 TYPE 3	0.390 0.465 0.245	[9.9] [11.8] [6.2]	0 0 0	0 0 1	0 0 0	0 0 1				
FIBER	Mini ZipCord ZipCord Round 4 Strand Fiber Round 6 Strand Fiber	0.079 x 0.157 0.118 x 0.236 0.187 0.256	[2 x 4] [3 x 6] [4.8] [6.5]	3 1 1 0	6 2 2 1	4 1 1 1	8 3 3 2				

^{* 20%} cable fill is calculated to approximate reduction in cable capacity due to connectors mounted within raceway and fittings that may restrict cross sectional area.

^{** 40%} cable fill is the maximum designed cable fill based on a proposed revision to TIA/EIA 569-A.