# CLIPLITE

VISUAL COMMUNICATIONS COMPANY, INC.

7920-F Arjons Dr., San Diego, CA 92126 In CA (858) 549-6900 (800) 522-5546 FAX (858) 549-3520 www.vcclite.com

## LITEPIPES FOR SURFACE MOUNT LEDs



U.S. & Foreign Pat. Pend.

### **SPECIFICATIONS**

MATERIAL: Litepipe - Acrylic, optical grade, (Clear). Grommet - Polyethylene, (black). Spring Clip - Spring Steel (nickel plate). MOUNTING: Panel hole: round .171" Dia.(4.34mm). square .180" X .180" (4.57 X 4.57mm). rectangular .170" X .250" (4.34 X 6.35mm). Litepipes from .200" to .500" use grommet retainer. Litepipes from .500" to 2.00" the spring clip is recommended for rigidity. LED: Surface mount, vertical and horizontal LEDs. Litepipes for blending multicolor LEDs are available on special request.

## ORDERING CODES

LPC XXX CTP									
LPC (Round)						COL			
LPS (Square) LPR (Rectangular) RTN 150 (GROMME	'		(Min	•		0	n inch	_EAR es 10 = 2.	.0")
RTN 250 (SPRING C NOTE: Round200° to 2.0" Square300° to 2.0" Rectangular Nonstandard lengths available on request.	020 022 024 026 028 030 032 034 036	038 040 042 044 046 048 050 052 054	056 058 060 062 064 066 068 070 072	074 076 078 080 082 084 086 088 090	092 094 096 098 100 102 105 107 110	112 115 117 120 122 125 127 130 132	135 137 140 142 145 147 150 152 155	157 160 162 165 167 170 172 175 177	180 182 185 187 190 192 195 197 200

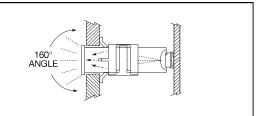
**APPLICATION** – CLIPLITE litepipes provide a method of transmitting the light of a surface mount LED to the display panel. Both vertical and horizontal PCB surface mount LEDs can be displayed in this manner. The litepipe is also capable of blending multicolor LED light into a single color.

**INTENSITY** – CLIPLITE litepipes have a unique near flush design and are still able to provide up to 160 degrees of viewing angle. This light output is achieved by the use of a concave shaped receiving surface which collects the LEDs light, and fresnel rings on the opposite surface that disperse the light.

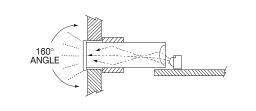
**VERSATILITY** – CLIPLITE litepipes are available in .020" increments from .200" to 2.0". This wide range of lengths simplifies the PCB positioning in relation to the display panel. Litepipes are secured directly to the display panel with no mechanical attachment to the PCB. The installation and removal of the circuit board can thus be accomplished without disturbing the display panel.

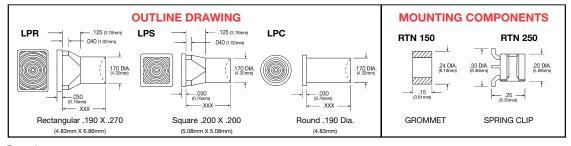
**INSTALLATION** – CLIPLITE litepipes are easy to install. Slide the litepipe thru the panel opening and slip the retainer in place. Finish the installation by pressing the retainer up against the display panel.

## LITEPIPE WITH VERTICAL SURFACE MOUNT LED



#### LITEPIPE WITH HORIZONTAL SURFACE MOUNT LED





Page 2