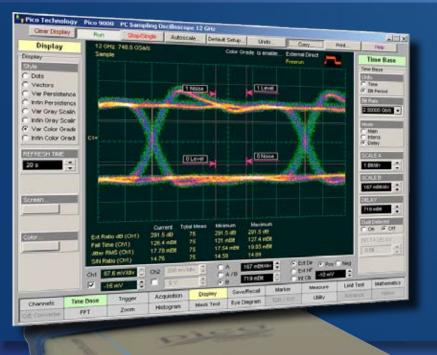


PicoScope 9000 Series Sampling Oscilloscopes for Windows PCs

Telecoms Production Semiconductor R&D testing characterisation engineering



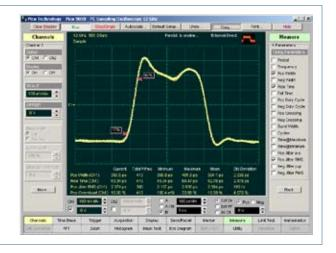
A complete sampling oscilloscope for your PC

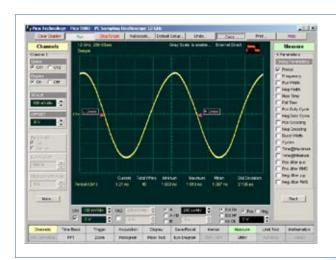
12 GHz bandwidth on 2 channels Dual timebase from 10 ps/div Up to 10 GHz trigger bandwidth 5 TS/s equivalent-time sampling rate

- High-resolution cursor and automatic waveform measurements with statistics
- Waveform processing
- including FFT
- Eye-diagram measurements Electronic mask drawing and
- for NRZ and RZ
- Automated mask tests
- Intuitive Windows user interface
- Electrical standards compliance testing
- Semiconductor characterization
- Telecom service and manufacturing
- Timing analysis
- Digital system design and
- Time and voltage histograms characterization
 - display
 - · Automatic pass/fail limit testing
 - High-speed serial bus pulse response

12 GHz bandwidth

The wide bandwidth specification provides acquisition and measurement of fast signals with a rise time of 50 ps or faster. Timebase stability, accuracy, and resolution of 200 fs allow characterisation of jitter in the most demanding applications.





10 GHz prescaled trigger

The PicoScope 9000 Series has a built-in high-frequency trigger. The bandwidth of up to 10 GHz allows measurements of microwave components with extremely fast data rates.

1 GHz full-function direct trigger

The PicoScope 9000 Series is equipped with built-in direct trigger for signals up to 1 GHz repetition rate without using additional trigger units.

Built-in 2.7 Gb/s clock recovery

The PicoScope 9211 has built-in clock recovery for serial data up to 2.7 Gb/s.

Pulse parameter measurements

The PicoScope 9000 scopes quickly measure more than 40 pulse parameters. Up to ten simultaneous measurements or four statistics measurements are supported. No need to count graticules and estimate the waveform's position. The measurements conform to the IEEE standards.





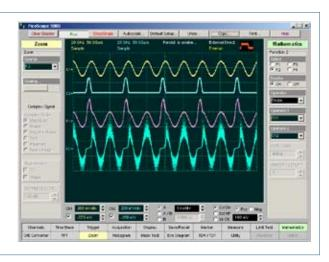
Kit contents

- PicoScope 9201 or 9211 Sampling PC Oscilloscope
- PicoScope 9000 Series Software CD
- Installation guide
- Two SMA M-F adapters/connector savers
- USB cable
- LAN cable (9211 only)
- Power supply UK, US, EU or AUS/NZ
- Carry case

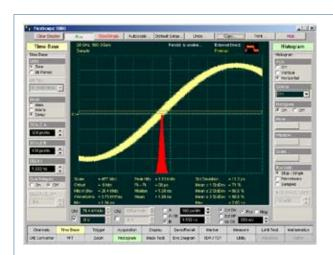
Powerful mathematical analysis

The PicoScope 9000 Series supports up to four simultaneous mathematical combinations and functional transformation of acquired waveforms.

You can select any of the mathematical functions as a maths operator to act on the operand or operands. A waveform maths operator is a maths function that requires either one or two sources. The operators that involve two waveform sources are: Add, Subtract, Multiply, and Divide. The operators that involve one waveform source are: Invert, Absolute, Exponent, Logarithm, Differentiate, Integrate, Inverse, FFT, Interpolation, Smoothing.







Histogram analysis

A histogram is a probability distribution that shows the distribution of acquired data from a source within a user-definable histogram window. The information gathered by the histogram is used to perform statistical analysis on the source.

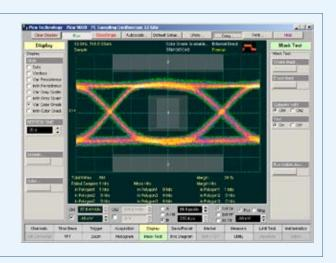
Histograms can be constructed on waveforms on either the vertical or horizontal axes. The most common use for a vertical histogram is measuring and characterising noise on displayed waveforms, while the most common use for a horizontal histogram is measuring and characterising jitter on displayed waveforms.


Eye-diagram analysis

The PicoScope 9000 Series quickly measures more than 30 fundamental parameters used to characterise non-return-to-zero (NRZ) signals and return-to-zero (RZ) signals. Up to four parameters can be measured simultaneously.

Mask testing

For eye-diagram masks, such as those specified by the SONET and SDH standards, the PicoScope 9000 Series supports on-board mask drawing for visual comparison. The display can be grey-scaled or colour-graded to aid in analysing noise and jitter in eye diagrams.





Channels (vertical)

Number of channels Bandwidth Pulse response rise time RMS noise, maximum Scale factors (sensitivity)

2 (simultaneous acquisition) DC to 12 GHz 29.2 ps

< 2.5 mV 2 mV/div to 500 mV/div

Nominal input impedance Input connectors

 $(50 \pm 1) \Omega$

SMA (F)

Timebase (horizontal) Timebases Delta time interval accuracy

10 ps/div to 2 ms/div (main, intensified, two delayed, or dual delayed) ±0.4% of of delta time interval ±15 ps ±100 ppm of delay setting

200 fs minimum Time interval resolution

Trigger

Trigger sources Direct trigger bandwidth and sensitivity Prescaled trigger bandwidth and sensitivity Trigger RMS jitter, maximum

External direct trigger, external prescaled trigger, internal clock trigger, clock recovery trigger (9211 only) 100 mV p-p DC to 100 MHz, increasing linearly from 100 mV p-p at 100 MHz to 400 mV p-p at 1 GHz 200 mV p-p to 2 V p-p from 1 GHz to 8 GHz, 300 mV p-p to 1 V p-p to 10 GHz 3.5 ps + 20 ppm of delay setting

Acquisition

ADC resolution Digitising rate Acquisition modes Data record length 16 bits

DC to 100 kHz maximum Sample (normal), average, envelope

32 to 4096 points maximum per channel in x2 sequence

Display

Display resolution Display style

Eye diagram

Mask test

Dimensions Weight

Dots, vectors, variable persistence, infinite persistence, variable grey scaling, infinite grey scaling, variable colour grading, infinite colour grading

Measurements and analysis

Automatic measurements Histogram **Mathematics**

Vertical bars, horizontal bars (measure volts) or waveform markers (x and +)

Up to 40 automatic pulse measurements

Vertical or horizontal

Up to four math waveforms can be defined and displayed

Up to two fast Fourier transforms can be run simultaneously with the built-in filters (Rectangular, Nicolson,

Hanning, Flattop, Blackman- Harris and Kaiser-Bessel)

Automatically characterises NRZ and RZ eye patterns. Measurements are based on statistical analysis of the waveform.

Acquired signals are tested for fit outside areas defined by up to eight polygons. Standard or user-defined masks can be selected.

Clock recovery (CDR; PicoScope 9211 only)

Recovered clock RMS trigger jitter, maximum Maximum safe trigger input voltage Trigger input connector 50 mV p-p typ from 12.3 Mb/s to 2.7 Gb/s continuous rate

1.0% of unit interval

±2 V (DC + peak AC)

SMA (F)

General

Operating temperature range Power PC connection LAN connection PC requirements

+5 °C to +40 °C

+6 VDC ± 5%. 1.9 A max. (2.3 A for PicoScope 9211). Mains adaptor supplied for UK/US/EU/AUS/NZ. USB 2.0 (compatible with USB 1.1)

10/100 Mbit/s (PicoScope 9211 only)

Windows XP (SP2) or Vista, 32-bit versions

W 170 mm x D 255 mm x H 40 mm

Ordering information	£	\$	€
PP463 PicoScope 9201 12 GHz PC Sampling Oscilloscope	5,995	10,795*	7 795*
PP473 PicoScope 9211 12 GHz PC Sampling Oscilloscope with CDR and LAN	6,995	12,595*	9 095*

^{*} Dollar and euro prices are subject to exchange rate fluctuations. Please contact Pico Technology for the latest prices before ordering. Errors & omissions excepted.

www.picotech.com



