
Surface Mount Quad Photodiode OPR5925



Features:

- Surface mountable
- · Closely matched responsivity
- · High temperature operation
- · Separate cathode connections



Description:

Each **OPR5925** device is a four-element photodiode that is enclosed in a compact polyamide chip carrier and designed for a variety of encoder and control applications. The single chip construction ensures excellent matching and very tight dimensional tolerances between active areas. The custom opaque package shields the photodiodes from stray light and can withstand multiple exposures to the most demanding soldering conditions, while the wraparound gold-plated solder pads offer exceptional storage and wetting characteristics.

Each anode and cathode in the **OPR5925** is bonded out separately, which enables external connection in any desired configuration to match the sensing circuit requirements.

See Application Bulletin 237 for handling instructions.

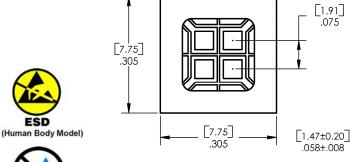
Applications:

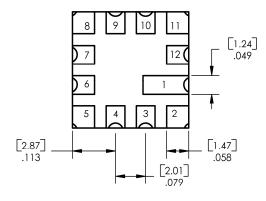
- Encoder applications
- Control applications

Warning: Front Window is pressure sensitive. Do not apply pressure or high vacuum to window.

Ordering Information						
Part Number	Receiver Type	# of Elements	Responsivity (mA/mW) Min.	Reverse Voltage Min.	Active Area (mm²)	Packaging
OPR5925	Photodiode Array	4	0.45	35	0.75 (each)	Tube

OPR5925





MOISTURE (Level-4)

TOLERANCE IS ±.005 [0.13] DIMENSIONS ARE IN INCHES AND [MILLIMETERS].



Pin #	OPR5925	Pin#	OPR5925	Pin#	OPR5925
1	Anode 1	5	Cathode 2	9	N. C. / N.C.
2	Cathode 1	6	Anode 2	10	N. C. / N.C.
3	N. C. / N.C.	7	Anode 3	11	Cathode 4
4	N. C. / N.C.	8	Cathode 3	12	Anode 4

OPTEK reserves the right to make changes at any time in order to improve design and to supply the best product possible.

Surface Mount Quad Photodiode OPR5925



Absolute Maximum Ratings (T_A = 25° C unless otherwise noted)

Storage and Operating Temperature	-55° C to +125° C
Reverse Breakdown Voltage	35 V / minute
Solder reflow time within 5°C of peak temperature is 20 to 40 seconds ⁽¹⁾	250° C

Electrical Characteristics (T_A = 25° C unless otherwise noted)

SYMBOL	PARAMETER	MIN	TYP	MAX	UNITS	TEST CONDITIONS
R	Responsivity	.45	-	-	A/W	$E_e = 10 \mu W$, $\lambda = 890 \text{ nm}$, $V = 0 \text{ V}$
V_{BR}	Reverse Breakdown Voltage	35	-	-	V	Ι _R = 100 μΑ
I _D	Reverse Dark Current	-	-	30	nA	V _R = 10 V
Ст	Capacitance	-	10	-	pf	V _R = 10 V
Lx W	Active Area (per diode)	-	0.75	1	mm²	(0.86 mm x 0.86 mm)

Notes:

(1) Solder time less than 5 seconds at temperature extreme.

Spectral Responsivity 80 40 20 40 Wavelength (µm)

OPTEK reserves the right to make changes at any time in order to improve design and to supply the best product possible.