

DC Filters FN 2200

DC EMC/EMI filter for PV inverters



energy efficiency and reliability



- Reduces conducted emissions towards the solar panel
- Reduces the probability of EMI radiation off the solar panel
- Helps to prevent pre-mature panel aging because of HF leakage currents
- Helps to meet international EMC regulations for the entire PV system
- Most compact standard solution in the industry, optionally available without capacitors to ground (B types)

Approvals



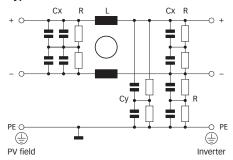




Technical specifications

Maximum continuous operating voltage:	Max. 1200VDC
Operating frequency:	DC
Rated currents:	25 to 1500A @ 55°C
High potential test voltage:	P -> E 3600VDC for 5 sec
	P -> P 3000VDC for 5 sec
Protection category:	IP20 (25 to 150A types); IP00 (250 to 1500A types)
Overload capability:	4x rated current at switch on,
	1.5x rated current for 1 minute, once per hour
Temperature range (operation and storage):	-40°C to +100°C (40/100/21)
Flammability corresponding to:	UL 94V-2 or better
Design corresponding to:	LIL 1283 CSA 22 2 No. 8 1086 JEC/EN 60030

Typical electrical schematic



Features and benefits

FN 2200 range of standard EMC/EMI filters is based on Schaffner's years of experience in custom filter design for the global photovoltaic (PV) inverter industry. Installed between the PV inverter and the solar panel, FN 2200 DC filters help to control conducted emissions on the panel side of the system and therefore significantly reduce the potential for high-frequency (HF) interference radiation off the panel. The filter also protects the solar panel from HF stray and leakage currents which can cause pre-mature aging in the PV modules.

FN 2200 are the most compact dedicated DC filters for PV inverters in the industry and therefore support the integration in the ever shrinking frame sizes of today's power electronics. All FN 2200 come in unsymmetrical housings, which help to prevent inverse installation and wrong electrical connection. Along with grid-side installed Schaffner AC EMC/EMI filters, FN 2200 are key to meet the stringent international standards for electromagnetic compatibility (EMC) like FN 61000-6-3 and -6-4 and help to ensure a reliable and fault-free operation of the entire PV system.

FN 2200 are designed for very low power loss, to support overall PV system efficiency.

Typical applications

FN 2200 are primarily designed for PV inverters. However, they can potentially also be used in other DC applications within published specifications.


Filter selection table

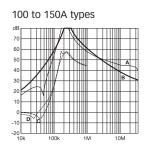
Filter	Rated current @ 55°C (40°C)	Typical inverter AC power rating*	Filter efficiency @ 25°C / DC	Power loss @ 25°C/DC	Input/Output connections	Weight
	[A]	[kW]	[%]	[W]		[kg]
FN 2200-25-33	25 (28)	10	> 99.9	8	-33	0.9
FN 2200-50-34	50 (57)	20	> 99.9	17	-34	1.6
FN 2200-75-34	75 (86)	30	> 99.9	18	-34	1.7
FN 2200-100-35	100 (115)	40	> 99.9	22	-35	2.7
FN 2200-150-40	150 (173)	60	> 99.9	31	-40	4.9
FN 2200-250-99	250 (288)	100	> 99.9	10	-99	5.0
FN 2200-400-99	400 (460)	150	> 99.9	16	-99	6.1
FN 2200-600-99	600 (690)	250	> 99.9	29	-99	6.5
FN 2200-800-99	800 (920)	350	> 99.9	26	-99	9.3
FN 2200-1000-99	1000 (1150)	400	> 99.9	40	-99	9.4
FN 2200-1500-99	1500 (1600)	500	> 99.9	45	-99	14.6
FN 2200B-25-33	25 (28)	10	> 99.9	8	-33	0.9
FN 2200B-50-34	50 (57)	20	> 99.9	17	-34	1.6
FN 2200B-75-34	75 (86)	30	> 99.9	18	-34	1.7
FN 2200B-100-35	100 (115)	40	> 99.9	22	-35	2.7
FN 2200B-150-40	150 (173)	60	> 99.9	31	-40	4.9
FN 2200B-250-99	250 (288)	100	> 99.9	10	-99	5.0
FN 2200B-400-99	400 (460)	150	> 99.9	16	-99	6.1
FN 2200B-600-99	600 (690)	250	> 99.9	29	-99	6.5
FN 2200B-800-99	800 (920)	350	> 99.9	26	-99	9.3
FN 2200B-1000-99	1000 (1150)	400	> 99.9	40	-99	9.4
FN 2200B-1500-99	1500 (1600)	500	> 99.9	45	-99	14.6

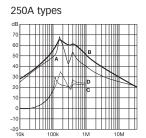
^{*} Based on rated DC current of typical 3-phase PV inverters with 900VDC input. Note: depending upon manufacturer and model, DC currents for a given PV inverter power can differ significantly. Filters with higher current ratings for large central inverters up to the MW range are available upon request.

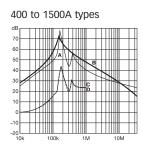
Typical filter attenuation

Per CISPR 17; A = $50\Omega/50\Omega$ sym; B = $50\Omega/50\Omega$ asym; C = $0.1\Omega/100\Omega$ sym; D = $100\Omega/0.1\Omega$ sym

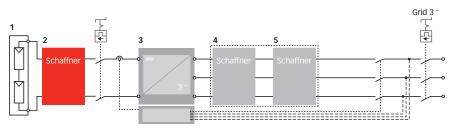








Typical block schematic

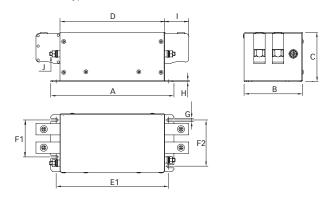


- 1 PV modules
- 3 Central inverter
- 5 Schaffner AC EMC/EMI filter

- 2 Schaffner FN 2200
- 4 Schaffner magnetic components

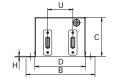
Mechanical data

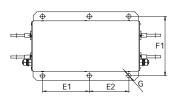
25 to 150A types



250 to 1500A types

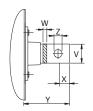


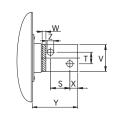




Busbar connections

250 to 1000A types





1500A types

Note: all FN 2200 provide unsymmetrical mounting hole patterns to prevent inverse filter installation in the field.

Dimensions

	25A	50A	75A	100A	150A	250A	400A	600A	800A	1000A	1500A
A	170	200	200	220	250	300	300	300	300	300	300
В	80	95	95	125	140	180	190	190	200	200	200
С	65	80	80	95	115	110	110	110	140	140	150
D	140	170	170	190	220	130	140	140	150	150	150
E1	152.5	182.5	182.5	202.5	232.5	130	130	130	130	130	130
E2						110	110	110	110	110	110
F1	45	60	60	80	100	155	165	165	175	175	175
F2	60	75	75	100	120						
G	5.5	5.5	5.5	5.5	5.5	Ø12	Ø12	Ø12	Ø12	Ø12	Ø12
Н	1	1.5	1.5	1.5	2	2	2	2	3	3	3
I	25	39	39	45	50	58	58	58	65	65	110
J	M5	M6	M6	M8	M10	M10	M10	M10	M12	M12	M12
S											43
T											26
U						70	70	70	70	70	70
V						20	25	25	40	40	60
W			•			5	6	8	8	8	10
X			•			15	15	15	20	20	17
Υ			•			58	58	58	65	65	110
Z			•			Ø9	Ø10.5	Ø10.5	Ø14	Ø14	Ø14

All dimensions in mm; 1 inch = 25.4mm Tolerances according: ISO 2768-m / EN 22768-m

Filter input/output connector cross sections

	-33	-34	-35	-40
Solid wire	16mm²	35mm ²	50mm ²	95mm²
Flex wire	10mm ²	25mm²	50mm ²	95mm²
AWG type wire	AWG 6	AWG 2	AWG 1/0	AWG 4/0
Recommended torque	1.5 - 1.8Nm	4.0 - 4.5Nm	7 - 8Nm	17 - 20Nm

Please visit www.schaffner.com to find more details on filter connectors.



energy efficiency and reliability

Headquarters

Schaffner EMV AG

4542 Luterbach, Switzerland T +41 32 681 66 26 F +41 32 681 66 41 sales@schaffner.com www.schaffner.com

China

Schaffner EMC Ltd. Shanghai

T +86 21 6813 9855 cschina@schaffner.com

Finland

Schaffner Oy

T +358 19 357 271 finlandsales@schaffner.com

France

Schaffner EMC S.A.S.

T +33 1 34 34 30 60 francesales@schaffner.com

Germany

Schaffner EMV GmbH

T +49 721 56910 germanysales@schaffner.com

Schaffner Jacke GmbH

T +49 2951 6001 0 buerensales@schaffner.com

Italy

Schaffner EMC S.r.l.

T +39 02 66 04 30 45 italysales@schaffner.com

Japan

Schaffner EMC K.K.

T +81 3 5456 0180 japansales@schaffner.com

Singapore

Schaffner EMC Pte Ltd.

T +65 6377 3283 singaporesales@schaffner.com

Sweden

Schaffner EMC AB

T +46 8 5792 1121 swedensales@schaffner.com

Switzerland

Schaffner EMV AG

T +41 32 681 66 26 sales@schaffner.ch

Taiwan

Schaffner EMV Ltd.

T +886 2 87525050 taiwansales@schaffner.com

Thailand

Schaffner EMC Co. Ltd.

T +66 53 58 11 04 thailandsales@schaffner.com

UK

Schaffner Ltd.

T +44 118 9770070 uksales@schaffner.com

USA

Schaffner EMC Inc.

T +1 732 225 9533 Toll free 1 800 367 5566 usasales@schaffner.com To find your local partner within Schaffner's global network, please go to

www.schaffner.com

November 2008

© 2008 Schaffner EMC.

Specifications subject to change without notice. All trademarks recognized.

Schaffner is an ISO-registered company. Its products are designed and manufactured under the strict quality and environmental requirements of the ISO 9001 and ISO 14001 standards.

This document has been carefully checked. However, Schaffner does not assume any liability for errors or inaccuracies.