

SOLUTIONS FOR ELECTRICAL PANELS AND INDUSTRIAL AUTOMATION






TABLE OF CONTENTS

5	70 SERIES ELECTRONIC VOLTAGE MONITORING RELAYS
6	71 SERIES MONITORING RELAYS, TEMPERATURE SENSING RELAYS
7	72 SERIES LEVEL CONTROL RELAYS FOR CONDUCTIVE LIQUIDS
11	77 SERIES SOLID STATE RELAYS
12	78 SERIES SWITCH MODE POWER SUPPLIES
13	80 SERIES MULTI-FUNCTION MODULAR TIMERS 17.5 MM
14	81 SERIES MULTI-FUNCTION MODULAR TIMER WITH START AND RESET FUNCTION
15	83 SERIES MULTI-FUNCTION MODULAR TIMERS 22.5 MM
16	84 SERIES SMARTimer DIGITAL MULTI-FUNCTION MODULAR TIMER WITH NFC
17	85 SERIES PLUG-IN TIMERS
18	86 SERIES PLUG-IN TIMER MODULES
19	88 SERIES PLUG-IN OR PANEL MOUNT TIMERS
20	TIMER-SOCKET COMPATIBILITY
21	7E SERIES ENERGY METERS
22	7P SERIES SURGE PROTECTION DEVICES (SPD)
25	30 SERIES SUBMINIATURE DIL RELAYS 32 SERIES SUBMINIATURE PCB RELAYS
26	34 SERIES MINIATURE PCB RELAYS (EMR OR SSR) 36 SERIES MINIATURE PCB RELAYS 10 A



	41 SERIES MINIATURE PCB RELAYS 3 - 5 - 8 - 12 - 16 A
28	43 SERIES LOW PROFILE PCB RELAYS
20	45 SERIES MINIATURE PCB RELAYS + FASTON 250 16 A
29	46 SERIES MINIATURE INDUSTRIAL RELAYS 8 - 16 A
۷,	55 SERIES GENERAL PURPOSE RELAYS 7 - 10 A
30	56 SERIES MINIATURE POWER RELAYS 12 A
<u> </u>	60 SERIES GENERAL PURPOSE RELAYS 6 - 10 A
3.	62 SERIES POWER RELAYS 16 A
	os series Power relats 20 - 30 A
32	66 SERIES POWER RELAYS 30 A
	67 SERIES RELAYS FOR PV APPLICATIONS
33	RB SERIES BISTABLE RELAYS 8A
	RK SERIES FAST ACTING RELAYS 8 A
34	38 SERIES RELAY INTERFACE MODULES (EMR OR SSR) 0.1 - 6 - 8 A
	39 SERIES MasterINTERFACE - RELAY INTERFACE MODULES (EMR OR SSR) 2-6 A
3!	48 - 4C SERIES RELAY INTERFACE MODULES
36	58 SERIES RELAY INTERFACE MODULE
37	SOCKET-RELAY COMPATIBILITY AND MODULES
40	50 SERIES FORCIBLY GUIDED CONTACTS RELAYS
4	7S SERIES MODULES WITH FORCIBLY GUIDED CONTACTS
4.5	A A SERVES COLUD STATE DED DEL AVS
42	34 - 41 SERIES SOLID STATE PCB RELAYS
4	7T CEDIEC DANIEL THERMOCTATE AND THERMOLING DOCTATE
44	7T SERIES PANEL THERMOSTATS AND THERMO-HYGROSTATS
45	7H SERIES PANEL HEATERS
4.	7H SERIES PAINEL HEATERS
4(7F SERIES FILTER FANS
40	71 SERIESTIEIERTANS
47	7 7L SERIES PANEL LIGHT
	7 E SERIES TARREE EIGHT

40 SERIES MINIATURE PCB AND PLUG-IN RELAYS 8 - 10 - 12 - 16 A








ABOUT US

Founded in Italy in 1954, Finder has for decades built a wide range of electromechanical and electronic components for the residential, commercial and service sectors and for the industrial sector.

Today, thanks to a global vision, Finder distributes its products around the world through a network of 27 owned subsidiaries and more than 80 trade partnerships.

Finder is an international family made up of more than 1,300 individuals, all united by the same values and passion for our products.



12,500

Different products for all kinds of applications. Products at the heart of automation. Products that can respond to electricity; to the time of day; to temperature; water level and ambient light level

OUR PRODUCTS CARRY MORE CERTIFICATIONS THAN ANY OTHER RELAY MANUFACTURER































FINDER IS AN ITALIAN BRAND WITH A WORLDWIDE PRESENCE

PRODUCTION PLANTS IN EUROPE

SUBSIDIARIES

OFFICIAL DISTRIBUTORS





ELECTRONIC VOLTAGE MONITORING RELAYS

FOR SINGLE OR THREE-PHASE APPLICATIONS, 1 OR 2 CONTACTS

FEATURES

- Multi-function types enabling you to monitor undervoltage and overvoltage, phase rotation, phase loss, asymmetry and neutral loss
- Positive safety logic
- Coloured LEDs for clear & immediate visual indication
- Modular housing, 17.5, 22.5 or 35 mm wide
- 35 mm rail mount (EN 60715)

APPLICATIONS

• This product range is ideal for voltage control in equipment and machinery such as motors, lifts, elevators, hydraulic pumps, air-conditioning systems and air treatment machines







Type 70.42





MONITORING RELAYS, TEMPERATURE SENSING RELAYS

FOR SINGLE OR THREE-PHASE APPLICATIONS, 1 OR 2 CONTACTS

FEATURES

- Single and Multi-function types providing the flexibility of monitoring undervoltage, overvoltage, phase rotation, phase loss, phase asymmetry as well as precision voltage and current level detection, and relays for temperature sensing and control
- Positive safety logic
- Coloured LEDs for clear & immediate visual indication
- Modular housing, 17.5, 22.5 or 35 mm wide
- 35 mm carrier rail mount (EN 60715)

APPLICATIONS

 This product range is ideal for voltage and current control, thermal protection in equipment and machinery such as motors, hydraulic pumps, air conditioning systems, lifts and air treatment machines





Type 71.51

Type 71.92







LEVEL CONTROL RELAYS FOR CONDUCTIVE LIQUIDS

LEVEL CONTROL RELAYS FOR THE CONTOL OF CONDUCTIVE LIQUID LEVELS (72.01, 72.11)
RELAY FOR ALTERNATING LOADS (72.42)

FEATURES

- · Emptying and filling functions
- LED indicator
- Reinforced insulation (6 kV 1.2/50 µs) between: supply and contacts, electrodes and supply, contacts and electrodes
- 35 mm rail mount (EN 60715)
- Controlling to a single level or between Min/Max Levels

APPLICATIONS

- The main application of types 72.01 and 72.11 is monitoring conductive liquid levels
- Type 72.42 is ideal for alternating load sharing in applications with pumps, compressors, air conditioning and refrigeration units







Type 72.42







ACCESSORIES

SENSORS FOR MONITORING CONDUCTIVE LIQUID LEVELS

A wide range of sensors make the Type 72.01/11 Level Control Relays ideal for different application requirements.

Normally 2 sensors are used to control to a single level, or 3 sensors are used to control between "Minimum" and "Maximum" levels.

If the tank is made of conductive material, it can be used directly as the "common" connection to B3. If you have to control two different levels in the same tank, simply connect 2 relays.



Type 072.01 - 72.02

Type 072.01 for liquid food Type 072.02 for liquids with high chlorine content (swimming pools)

Pre-wired cable-sensor with cable length 6 or 15 m (1.5 mm2), suitable for level monitoring in food applications or where there are high levels of chlorine, in wells and reservoirs not under pressure.



Type 072.51

Bipolar electrode holder, suitable for metal tanks with G3/8" coupling. The tank can be used as ground via the coupling by connecting it directly to the screw terminal (B3) of the relays 72.01/11.

The total length of the probe is obtained by interconnecting multiple 072.500 electrodes.

Maximum liquid temperature 100°C

High-quality electrode material: stainless steel (AISI 304) with high corrosion resistance.

Type 072.31



One-pole sensor for wells and tanks. Maximum liquid temperature 80 $^{\circ}\text{C}$

High-quality electrode material: stainless steel (AISI 316L) with high corrosion resistance.

Made of polypropylene for resistance to aqueous solutions of inorganic salts, acids, alkaline solutions, alcohol, some oils and washing solutions. Physiologically harmless, it is therefore especially

suitable for use in the food and pharmaceutical industries.



Type 072.53

Three-pole electrode holder for wells and tanks. The total length of the sensor is obtained by interconnecting multiple electrodes 072.500 Maximum liquid temperature 70 °C

High quality electrode material: stainless steel (AISI 303) with high corrosion resistance.



Type 072.11

Flood sensor, ideal for monitoring floor water levels and detecting condensation (for example in refrigerator aisles).



Type 072.503

Electrode separator - for use with the 072.53 holder and 072.500 electrodes.

Maintains the safe separation of the electrodes - preventing them inadvertently touching each other.



FLOAT SWITCHES

FLOAT SWITCHES SUITABLE FOR FLUID LEVEL REGULATION

FEATURES

- 1 changeover contact 10 A (8 A) 250 V AC
- Two or three watertight chambers
- Cable lengths 5 m, 10 m, 15 m or 20 m
- Can be used for both emptying and filling functions
- Also available with ACS-certified cable and plastics for food use

APPLICATIONS

- The type 72.A1 is suitable for level control in drainage plants, grey water, food liquids and drinking water
- The type 72.B1 is designed for use in black water systems and pumping stations



Type 72.A1 Type 72.B1





SOLID STATE RELAYS (SSR)

MODULAR AND "HOCKEY PUCK"

FEATURES

- "Zero-crossing" and "random switch-on" versions available
- High-speed switching with long electrical life
- Silent switching without electric arc or contact bounce
- Low consumption input circuit

APPLICATIONS

- Particularly suitable for resistive loads and for industrial applications with high switching frequencies, and for loads with high inrush currents
- "Zero crossing" is particularly suitable for load switching in low-energy lamps (in particular for compact low-energy lamps - CFL), resistive loads, solenoids, contactor coils
- The random switch-on version is recommended for fast switching applications (in particular motor loads), connections where the input phase is different from the output phase, and for three-phase loads







Type 77.31



Type 77.25





SWITCH MODE POWER SUPPLIES

HIGH-PERFORMANCE SWITCH MODE POWER SUPPLIES SUITABLE FOR ELECTRICAL AND ELECTRONIC APPLICATIONS, WITH ADJUSTABLE OUTPUT VOLTAGE AND WITH OVERVOLTAGE AND SHORT CIRCUIT PROTECTION

FEATURES

- · High efficiency and reliability
- Compact size
- Low stand-by power consumption
- Front panel access for easy replacement of input fuse
- Separate alert for thermal protection

APPLICATIONS

- Wherever there is a demand for energy
- The Finder range covers both industrial requirements (e.g. industrial automation, control and measurement systems) and building requirements (e.g. video door entry systems, pumps, DC motors, LED lighting, panels for interfacing BUS systems)







Type 78.2E

Type 78.12 Type 78.61









MODULAR TIMERS

MULTI-FUNCTION MODULAR TIMERS 17.5 MM

FEATURES

- Multi-function and Mono-function
- "PWM clever" technology for automatic recognition and regulation of the supply voltage, resulting in a wide nominal voltage range of 12 to 240 V AC or (non-polarised) DC
- Rated current up to 16 A; a version with 1 A SSR output is also available
- Six time scales from 0.1s to 24h
- High input/output isolation
- "Blade + cross" both flat blade and crosshead screwdrivers can be use on rotary selectors and terminals
- 35 mm rail mount (EN 60715)
- Demount using either flat blade or crosshead screwdrivers

APPLICATIONS

Automatic door and gate openers, building automation, cranes, pump control
panels and pumping units, automated awnings, blinds, shutters, elevators,
control systems, timers and lighting controls







Type 80.11







MODULAR TIMERS

MULTI-FUNCTION MODULAR TIMERS
WITH START AND RESET FUNCTION 17.5 MM

FEATURES

- Multi-function (7 functions, 4 with supply start and 3 with control signal)
- Reset function
- "PWM clever" technology for automatic recognition and regulation of the supply voltage, resulting in a wide nominal voltage range of 12 to 240 V AC or (non-polarised) DC
- DIP switch for time and function controls
- Nominal current 16 A
- Six time scales from 0.1s to 10h

APPLICATIONS

 Automatic door and gate openers, shipyards, drills, cleaners, sanders, control panels, distribution, timers and lighting controls, milk-processing machines, control panels, industrial sweepers



Type 81.01







MODULAR TIMERS

MULTI-FUNCTION MODULAR TIMERS 22.5 MM

FEATURES

- Multi-function and Mono-function types available
- "PWM clever" technology for automatic recognition of and regulation of the supply voltage, resulting in a wide nominal voltage range of 12 to 240 V AC or (non-polarised) DC
- Rated current up to 16 A
- Versions available with: 2 timed contacts, or 1 timed contact + 1 instantaneous contact: adjustable timing by means of an external potentiometer
- Eight time scales from 0.05s to 10 days
- High input/output isolation

APPLICATIONS

 Packaging machines, pump control panels and pumping units, industrial refrigeration, discotheques, swimming pools, and fountains, industrial furnaces and ovens, confectionery machines, control panels and distribution, automatic car-washes







Type 83.91







SMARTimer, DIGITAL TIMER

DIGITAL MULTI-FUCTION MODULAR TIMER WITH NFC

FEATURES

- 2 in 1: two independent channels
- Two programming modes (via Smartphone with NFC technology or via joystick)
- Wide backlit LCD display
- Multi-function (the 25 functions for each channel can be combined between the two channels to create new functions)
- High precision and flexibility, adjustable in tenths of a second, seconds, minutes, hours
- 2 CO 16 A output contacts

APPLICATIONS

Industrial washing machines, timers and lighting controls, discotheques, swimming
pools, and fountains, industrial furnaces and ovens, confectionery machines, punches,
cleaners, planers and sanders, control panels, automatic car-washes



Type 84.02









PLUG-IN TIMERS


MULTI-FUNCTION FOR USE WITH 94 SERIES SOCKETS

FEATURES

- AC/DC supply non polarized
- Seven time scales from 0.05s to 100h
- Contacts with rated current up to 10 A
- 2, 3 or 4 changeover contacts
- Wide ambient temperature range: -20...+60°C

APPLICATIONS

 Medical and dentistry, drying kilns, timers and lighting controls, elevators for workshops, galvanic treatment machines, panels for electrical distribution, control panels, industrial fans



Type 85.02







PLUG-IN TIMER MODULES

MULTI-FUNCTION FOR USE WITH 90 SERIES 94 SERIES SOCKETS

FEATURES

- Wide supply voltage range
- Seven time scales from 0.05s to 100h
- LED indication

APPLICATIONS

 Machines for paper processing, printing machines, machines for ceramics, packaging machines, wood processing machines, milk-processing machines, textile machines, control panels







Type 86.30









PLUG-IN OR PANEL MOUNT TIMERS

FEATURES

- Multi-function or Mono-function
- 8 or 11 pins for use with 90 series sockets
- Time scales from 0.05s to 100h
- Wide supply voltage range
- Versions available: 2 timed contacts or 1 timed contact + 1 instantaneous contact

APPLICATIONS

 Medical and dentistry, drying kilns, industrial furnaces and ovens, ultrasonic cleaning machines, industrial washing machines, confectionery machines, wood-processing machines, galvanic treatment plants





Type 88.02

Type 88.92







TIMER - SOCKET COMPATIBILITY



85 SERIES TIMERS

Compatible with 94 series sockets



88 SERIES TIMERS

Compatible with all 90 series sockets



86 SERIES TIMERS

Type 86.00 compatible with the following type of sockets:

- 90.02 90.03
- 92.03
- 96.04

Type 86.30 compatible with the following types of sockets:

- 90.02 90.03
- 92.03
- 96.02 96.04
- 94.02, 94.03, 94.04, 94.54, 94.P3, 94.P4
- 97.01, 97.02, 97.51, 97.52, 97.P1, 97.P2
- 95.03, 95.05, 95.55, 95.P3, 95.P5



93 SERIES TIMED SOCKETS

93.21 Timed socket - with output relay makes interface module:

- 38.21 (SSR/EMR) with screw terminals
 - 93.68 Timed socket with output relay makes interface modules:
- 39.81 (EMR) with screw terminals
- 39.80 (SSR) with screw terminals
 - 93.69 Timed socket with output relay makes interface modules:
- 39.91 (EMR) with push-in terminals
- 39.90 (SSR) with push-in terminals





ENERGY METERS

FOR MONITORING, MEASURING, AND TRANSMITTING VIA SO PULSE OUTPUT, COMMUNICATION INTERFACE, MBUS, MODBUS OR ETHERNET


FEATURES

- Bi-directional energy meters for measuring kWh, kvarh, kVAh, phase-sequence and current levels, reactive power, frequency, and costs. Equipped with dual tariff, partial resettable energy
- Current measurement by direct connection up to 80 A and via CTs up to 50,000 A
- All types are MID-certified and are equipped with a programmable SO interface
- Integrated RS485, M-bus or Ethernet Modbus communications port
- Module width 18 or 72 mm
- 35 mm rail mount (EN 60715)

APPLICATIONS

• Energy meters ideal for remote monitoring and measurement of energy consumed in apartments, communal areas in apartment blocks, boilers, photovoltaic systems, machine tools, production lines and presses





3x230/400V...3x240/415V 0.25-5(80 50/80Hz Cl. B -25...+55'









SURGE PROTECTION DEVICES (SPD)

SPD, FOR SINGLE/THREE PHASE APPLICATIONS, FOR PROTECTION OF PHOTOVOLTAIC SYSTEMS AND DATA LINES

FEATURES

- Class I SPD with varistor and GDT guarantee high isolation resistance and zero leakage current
- Class I SPD with low residual voltage (Up) ensure effective protection from the point of delivery of energy
- Class I and Class II SPDs with replaceable module Class III SPDs for a wide range of applications such as LED lamps, sensitive electronics, data lines
- For panel or 35 mm rail mounting (EN 60715)
- Equipped with replaceable modules with or without remote contact
- Module width from 18 to 144 mm

APPLICATIONS

The ideal overvoltage protection system consists of the cascade connection of Class I, II and III SPDs. To protect residential and service installations such as (apartments, saunas, TVs, dishwashers, computers and modems, etc.), industrial installations (elevators, motors, sensitive measurement and data transmission electronics) and photovoltaic systems (inverters, panels and control and measurement devices) from atmospheric, induced and switching overvoltage



Type 7P.05











SURGE PROTECTION DEVICES (SPD)



Type 7P.12



Type 7P.24




Type 7P.68



Type 7P.36







30

SUBMINIATURE DIL RELAYS

SERIES

SUBMINIATURE PCB RELAYS 6 A

FEATURES

- Very Small
- 1 or 2 contacts
- Rating: 2 or 6 A
- Very low coil consumption 200 mW
- For managing low loads

APPLICATIONS

Used mainly for electronic circuit boards in signal transmission devices, telecoms, and small household appliances







Type 32.21













MINIATURE PCB RELAYS (EMR OR SSR)

36 **SERIES**

MINIATURE PCB RELAYS 10 A

FEATURES

- "Ultra slim" 34 Series
- "Sugar Cube" 36 Series
- 1 contact
- Rating: 6 or 10 A
- Low coil consumption

APPLICATIONS

Used mainly for circuit boards within equipment such as vending machines, programmable controllers (34 Series), widely used in household appliances (36 Series)







Type 36.11





SEE THE 36 SERIES









MINIATURE PCB AND PLUG-IN **RELAYS 8 - 10 - 12 - 16 A**

SERIES

MINIATURE PCB RELAYS 3 - 5 - 8 - 12 - 16A

FEATURES

- Versatile
- 1 or 2 contacts
- Rating: 8 10 12 16 A
- AC or DC Coil
- Bistable versions available
- Low coil consumption
- Low profile (41 Series)

APPLICATIONS

Multi-function, suitable for a wide range of applications. Due to their versatility they are widely used in electronic circuit boards for household appliances (refrigerators, washing machines), electric gates, boiler control boards and similar















LOW PROFILE PCB RELAYS 10 - 16 A



MINIATURE PCB RELAYS + FASTON 250 16 A

FEATURES

- 1 contact
- Rating: 10 or 16 A
- DC coil
- Low coil consumption
- For applications where the size/ratio is an issue (43 Series)
- For special applications and ambient temperatures above 100°C (45 Series)

APPLICATIONS

Household appliances, food industry, drying kilns



Type 43.61



Type 45.71

















MINIATURE INDUSTRIAL RELAYS 8 - 16 A

55 SERIES

GENERAL PURPOSE RELAYS 7 - 10 A

FEATURES

- 1, 2, 3 or 4 contacts
- Rating: 8 16 (46 Series), 7 10 A (55 Series)
- AC or DC coil
- Special railway versions
- Mounting on dedicated sockets (screw terminals or push-in)

APPLICATIONS

General switchboard installations, industrial automation panels, auxiliary relays, interfacing







Type 55.33



















MINIATURE POWER RELAYS 12 A

SERIES

GENERAL PURPOSE RELAYS 6 - 10 A

FEATURES

- 2, 3 or 4 contacts
- Rating: 6 10 12 A
- AC or DC coils
- 8 or 11 pins (60 Series)
- Mounting via dedicated sockets, direct PCB (56 Series), or by Flange and direct Faston connections

APPLICATIONS

General switchboard installations, industrial automation panels, auxiliary relays, interfacing







Type 60.13

























POWER RELAYS 16 A

65 **SERIES**

POWER RELAYS 20 - 30 A

FEATURES

- 1, 2 or 3 contacts
- Rating: 16 A (Series 62), 20 or 30 A (Series 65)
- AC or DC coil
- Special versions with magnetic arc blow out (Series 62)
- Mounting via PCB, dedicated sockets or direct Faston connections (Series 62)
- Mounting via PCB or direct Faston connections (Series 65)

APPLICATIONS

General switchboard installations, industrial automation panels, auxiliary relays, interfacing, versions for applications with special loads (e.g. magnetic blow out for control of power distribution switches and circuit breakers)







Type 65.31



TECHNICAL DATA C



















66

POWER RELAYS 30 A

67

RELAYS FOR PV APPLICATIONS 50 A

FEATURES

- 2 or 3 contacts
- Rating: 30 A (Series 66), 50 A (Series 67)
- AC or DC coil
- Special versions for environments at risk of explosion (ATEX) (Series 66)
- Mounting via PCB or by Flange and direct Faston connections (Series 66)
- Mounting via PCB (Series 67)

APPLICATIONS

Installations where the disconnection of electrical power is critically important (electronic power boards, inverters, photovoltaic (PV) systems) or ATEX applications, where the environment is at risk of explosion (LPG storage, underground garage, fuel stations)





Type 66.82

Type 67.23























BISTABLE RELAYS 8 A



FAST ACTING RELAYS 8 A

FEATURES

- 2 or 4 contacts
- Rating: 8 A
- DC coils
- Separate SET and RESET signal (RB Series)
- Tripping time <3 ms (RR series)
- Mounting on 35 mm rail or on 90 Series 11 pin sockets

APPLICATIONS

Used within safety circuits and protection systems in areas such as energy distribution, or in applications where the intervention time is crucially important



Type RB.14



Type RR.24





SEE THE RR SERIE TECHNICAL DATA SHEFT



RELAY INTERFACE MODULES (EMR OR SSR) 0.1 - 6 - 8 A

SERIES

MasterINTERFACE RELAY INTERFACE MODULE (EMR OR SSR) 0.1 - 2 - 6 A

FEATURES

- 1 or 2 changeover contacts
- Rating: 0.1 to 8 A (depending on type)
- Relay used 34 Series or 41 Series (depending on types)
- AC or DC
- Special versions for hazardous locations (ATEX)
- Only 6.2 mm wide
- Sockets with screw or push-in terminals

APPLICATIONS

Interfacing in general, widely used in automation with PLC and in applications where space saving is important, ATEX applications: LPG deposits, underground garages, gas stations







Type 38.51

Type 39.60




















RELAY INTERFACE MODULES

FEATURES


- 1 or 2 changeover contacts
- Rating: 8 10 16 A
- Relay used: 40 Series (for 48 Series)
- Relay used: 46 Series (for 4C Series)
- AC or DC coils
- Sockets with screw terminals or push-in terminals

APPLICATIONS

Interfacing in general, widely used in panel building in general applications where 1 or 2 high rated contacts are required Industrial automation control panels, power plants, home automation







Type 4C.P1
























RELAY INTERFACE MODULE

FEATURES

- 2, 3 or 4 changeover contacts
- Rating: 7 or 10 A
- Relay used: 55 Series
- AC or DC coils
- Special versions for hazardous locations (ATEX)
- Sockets with screw terminals or push-in terminals

APPLICATIONS

Interfacing in general, widely used in panel building, and in applications where 3 or 4 contacts are required Industrial automation control panels, power plants, home automation, ATEX applications: LPG deposits, underground garages, gas stations







Type 58.34






















SOCKET-RELAY COMPATIBILITY

For all these sockets there are a number of accessories available, such as jumper links for faster termination, retain and release clips and marker tag holders.



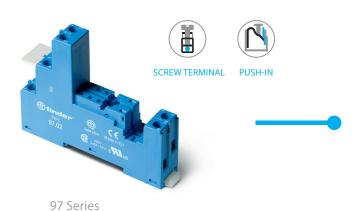


34 Series





40 Series



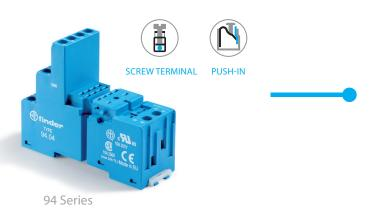


46 Series



SOCKET-RELAY COMPATIBILITY

For all these sockets there are a number of accessories available, such as pole jumper links for faster termination, retain and release clips and marker tag holders.

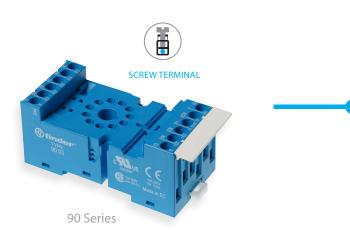




55 Series










60 Series



SOCKET-RELAY COMPATIBILITY AND MODULES

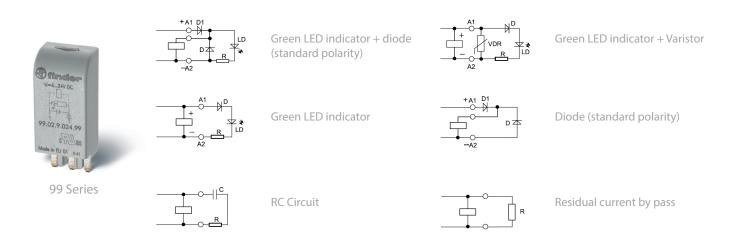
For all these sockets there are a number of accessories available, such as jumper links for faster termination, retain and release clips and marker tag holders.



99 SERIES

COIL INDICATION AND EMC SUPPRESSION MODULES FOR FINDER SOCKETS

These modules can be plugged into the appropriate socket.









FORCIBLY GUIDED CONTACTS RELAYS

PCB RELAYS WITH FORCIBLY GUIDED CONTACTS ACCORDING TO EN 61810-3 (PREVIOUSLY EN 50205)

FEATURES

- Electromechanical relays with 2, 4 or 6 forcibly guided contacts
- Rating: 8 A
- DC coil power supply
- PCB Mounting

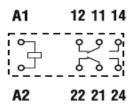
APPLICATIONS

For safety applications with forcibly guided contacts according to EN 61810-3. Machine tools, elevators, safety barriers



Type 50.12

2 CONTACTS

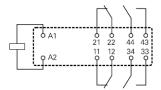




Type 50.14

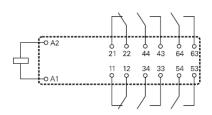
4 CONTACTS

VERSION 2 NO + 2 NC



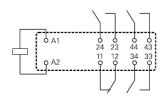
6 CONTACTS

VERSION 4 NO + 2 NC



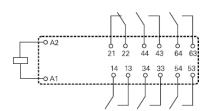
4 CONTACTS

VERSION 3 NO + 1 NC



6 CONTACTS

VERSION 5 NO + 1 NC





Type 50.16













RELAY MODULES WITH FORCIBLY GUIDED CONTACTS

FEATURES

- Modular relays with 2, 3, 4 or 6 guided contacts
- Rating: 6 10 A
- AC or DC coils
- Screw or screwless terminals
- 35 mm rail mounting

APPLICATIONS

- For safety applications with Class A guided contacts according to EN 61810-3
- For safety applications up to SIL 2 according to IEC 61508 (depending on type)
- Machine tools, elevators, safety barriers and expansion modules







Type 7S.14 **2-4-6 CONTACTS**

Type 7S.34 **2-4-6 CONTACTS**

Type 7S.23 **3 CONTACTS**

75.12/75.32	75.14/344220	75.144310	75.16/365420	75.23
A1 14 22	A1 12 22 34 44	A1 12 24 34 44	A1 12 22 34 44 54 64	A1 14 24 32
A2 13 21	A2 11 21 33 43	A2 11 23 33 43	A2 11 21 33 43 53 63	A2 13 23 31
21 22 14 13	43 44 21 22	43 44 23 24	21 22 11 12 63 64 43 44	23 24 13 14
A1 A1 A2 A2	33 34 11 12	33 34 11 12	53 54 33 34	A1 A2
	A1 A1 A2 A2	A1 A1 A2 A2	A1 A1 A2 A2	31 32







34 SERIES

41 SERIES

SOLID STATE PCB RELAYS

FEATURES

- 1 NO output (contact)
- Output rated current: 0.1 to 6 A (depending on type)
- Output rated voltage: 24 V DC, 48 V DC or 230 V AC, according to type
- Input (coil) specification:
 - DC when mounted on printed circuit board
 - AC or DC when mounted on socket
- When mounted on a socket the relay/socket combination become the 38 Series and 39 Series relay interface modules

APPLICATIONS

 Mainly used for fast signal acquisition and in applications with high operating speed (>1 cycle/sec). Example: Signal acquisition circuit boards or panels, traffic signals, industrial automation (packaging)



Type 34.81



Type 41.81





SEE THE 41 SERIE TECHNICAL DATA SHFFT







PANEL THERMOSTATS AND **THERMO-HYGROSTATS**

FEATURES

THERMOSTATS

- 1 NO contact (10 A) version for ventilation control
- 1 NC contact (10 A) version for heating control
- Temperature setting +10...+60 °C or -20...+40 °C

THERMO-HYGROSTAT

- 1 NO contact, rating: 10 A
- Multi-function
- Electronic temperature control +10...+60°C and humidity control 50 ...90%

APPLICATIONS

Turning On or Off ventilation fans or anti-condensation heaters according to the temperature being above or below the set temperature. In the case of the thermo-hygrostat, switching is also dependent on the humidity within the panel







Type 7T.81

Type 7T.81


Type 7T.51















PANEL HEATERS

PANEL HEATERS
TO PREVENT THE FORMATION OF CONDENSATION
AND ENSURE THE OPTIMUM TEMPERATURE
WITHIN ELECTRICAL ENCLOSURES

FEATURES

- Heater power 25 50 100 and 150 W
- Power supply 110...230 V AC/DC
- SAFE TOUCH plastic protection against accidental contact
- Fan assisted heaters
- Heater power 250 and 400 W
- Power supply 230 V AC
- SAFE TOUCH plastic protection against accidental contact

APPLICATIONS

• Used in control panels and enclosures to prevent the formation of condensation by keeping the interior temperature of the control panel above the dew point







Type 7H.51.0.230.0025

Type 7H.51.0.230.0100

Type 7H.51.8.230.0250









FILTER FANS

FILTER FANS WITH EXHAUST FILTERS TO MAINTAIN CONSTANT TEMPERATURE IN CONTROL PANELS AND ENCLOSURES AND ENSURE PERFORMANCE OF COMPONENTS

FEATURES

- Fans with exhaust filter
- Air flow from 14 to 75 m³/h
- Power supply DC 24 V, 120 V or 230 V AC
- Level of protection IP54

APPLICATIONS

 Used in control panels and enclosures to ventilate, and remove humidity that may be present

EXHAUST FILTERS FILTER FANS FILTER FANS

Type 7F.20 Type 7F.02











FINDER'S NEW LED LIGHT FOR ELECTRICAL PANELS -WITH MAGNETIC MOUNTING.

FEATURES

- Versions for switching via an ON/OFF switch or via integral movement detector
- Direct magnetic mounting or through a screw-fixed metallic support
- Power supply: 12...48 V AC/DC and 110...240 V AC/DC
- Nominal power consumption: 9 W (600 lm), 13 W (1200 lm)
- Radiation angle: 120°Light colour: 5,000 K
- Protection category: IP20
- Connector included

APPLICATIONS

 Used in electrical cabinets or technical compartments for powerful and versatile lighting.



Versions for switching via an ON/OFF

Versions integral for movement detector



FINDER SpA

Via Drubiaglio 14 I-10040 ALMESE (TO) Tel. +39 011 9346 211 Fax +39 011 9359 079 export@findernet.com

S.P.R.L. FINDER BELGIUM B.V.B.A.

Bloemendael, 5 B - 1547 BEVER Tel. +32/54/30 08 68 Fax +32/54/30 08 67 finder.be@findernet.com

FINDER AB

Sångleksgatan 6c SE - 215 79 Malmö Tel: +46 (0) 40 93 77 77 Fax:+46 (0) 40 93 78 78 finder.se@findernet.com

FINDER ApS

Bøstrupvej 11 DK-8870 Langå Tel. +45 69 15 02 10 Fax +45 69 15 02 11 finder.dk@findernet.com

FINDER PORTUGAL LDA

Travessa Campo da Telheira, n. 56 Vila Nova da Telha, P - 4470-828 - MAIA Tel. +351 22 99 42 900 -1-6-7-8 Fax +351 22 99 42 902 finder.pt@findernet.com

FINDER ECHIPAMENTE srl

Str. Clujului nr. 75 F, 401180 Turda Jud. CLUJ - ROMANIA Tel. +40 264 403 888 Fax +40 264 403 889 finder.ro@finder.ro

FINDER COMPONENTES LTDA.

Rua Olavo Bilac, 326 Bairro Santo Antônio São Caetano Do Sul - São Paulo CEP 09530 - 260 - BRASIL Tel. +55 11 4223 1550 Tel. +55 11 2147 1550 Fax +55 11 4223 1590 finder.br@findernet.com

FINDER Polska Sp. z o.o.

ul. Malwowa 126 PL - 60-175 Poznań Tel. +48 61 865 94 07 Fax +48 61 865 94 26 finder.pl@findernet.com

FINDER LATAM S.A.

Logistic Center for South America Ruta 8 km 17.500 – Edificio Quantum – O CP: 91600 - Zonamerica - Montevideo finder.latam@findernet.com

FINDER FRANCE Sarl

Avenue d'Italie ZI du Pré de la Garde F - 73300 ST. JEAN DE MAURIENNE Tel.+33/479/83 27 27 Fax +33/479/59 80 04 finder.fr@finder.fr

FINDER P.L.C.

Opal Way - Stone Business Park STONE, STAFFORDSHIRE ST15 OSS - UK Tel: +44 (0)1785 818100 Fax: +44 (0)1785 815500 finder.uk@findernet.com

FINDER RELAIS VERTRIEBS GmbH

IZ NÖ-Süd, Str. 2a, Obj. M 40 A - 2351 Wiener Neudorf Tel. +43/2236/86 41 36 - 0 Fax +43/2236/86 41 36 - 36 finder.at@findernet.com

FINDER ELECTRICA S.L.U.

C/ Severo Ochoa, 6 Pol. Ind. Cap de L'Horta E - 46185 La Pobla de Vallbona (VALENCIA) Apdo Postal 234 Telf. Oficina Comercial 93 836 51 30 finder.es@findernet.com

FINDER (Schweiz) AG Industriestrasse 1a Postfach 23 CH - 8157 DIELSDORF (ZH) Tel. +41 44 885 30 10 Fax +41 44 885 30 20 finder.ch@finder-relais.ch

RELEVADORES FINDER, S.A. de C.V

Carretera a San Bernardino Chalchihuapan #43 San Pablo Ahuatempan, Santa Isabel Cholula, Puebla. C.P. 74350 - MÉXICO. Tel. +52/222/2832392, 2832393, 2832394 Fax. +52/222/7628471 finder.mx@findernet.com

FINDER ARGENTINA

Calle Martín Lezica 3079 San Isidro - Buenos Aires CP B1642GJA - ARGENTINA Tel +54/11/5648.6576 Fax +54/11/5648.6577 finder.ar@findernet.com

FINDER INDIA PVT. LTD.

Unit No.912 - R.G. Trade Tower, Netaji Subhash Place. Wazirpur District Centre, Pitampura - Delhi - 110034 - INDIA Tel. +91-11-47564343 Fax +91-11-47564344 finder.in@findernet.com

FINDER COMPONENTS INC.

5028 South Service Road Burlington, ONTARIO L7L 5Y7 Toll Free 1 800 265 6263 Local 905 681 7767 finder.ca@findernet.com

FINDER GmbH

Hans-Böckler-Straße 44 D - 65468 Trebur-Astheim Tel. +49 6147 2033-0 Fax +49 6147 2033-377 info@finder.de

FINDER RELAIS NEDERLAND B.V.

Dukdalfweg 51 1041 BC AMSTERDAM - NEDERLAND Tel. +31/20/615 65 57 Fax +31/20/617 89 92 finder.nl@findernet.com

FINDER CZ, s.r.o.

Radiová 1567/2b CZ - 102 00 PRAHA 10 Tel. +420 286 889 504 Fax +420 286 889 505 finder.cz@findernet.com

FINDER - Hungary Kereskedelmi Kft.

Kiss Ernö u. 3/A. HU - 1046 BUDAPEST Tel. +36/1-369-30-54 Fax +36/1-369-34-54 finder.hu@findernet.com

FINDER RELAYS, INC.

4191 Capital View Drive Suwanee, GA 30024 - U.S.A. Tel. +1/770/271-4431 finder.us@findernet.com

FINDER 000

Bakuninskaya street, 78/1 105082 MOSCOW RUSSIAN FEDERATION Tel. +7/495/229-49-29 Fax +7/495/229-49-42 finder.ru@findernet.com

FINDER ASIA Ltd.

Room 901 - 903, 9F, Premier Center20 Cheung Shun Street Cheung Sha Wan, Kowloon Hong Kong Tel. +852 3188 0212 Fax +852 3188 0263 finder.hk@findernet.com

FINDER BALTIC, UAB

Eiguliu str. 9-1 Vilnius, LT-03150 Lithuania Tel. +370 526 53 027 finder.lt@findernet.com

FINDER d.o.o.

Skapinova ulica 2a 1000 Ljubljana, Slovenijam Tel. +386 820 09931

Technical assistance